

Public Security Target Lite IFX_CCI_00003Fh IFX_CCI_000059h IFX_CCI_00005Bh IFX_CCI_00003Ch IFX_CCI_00003Dh IFX_CCI_00005Ah

G11 and H11

including optional software libraries: Flash Loader according Package1 and Package2, HCL, RCL, HSL, ACL and SCL

Common Criteria EAL6 augmented / EAL6+

Resistance to attackers with HIGH attack potential

Author: Jürgen Noller, Connected Secure Systems S CERT

Revision 1.8 as of 2023-06-15



Security Target Introduction (ASE_INT)

PUBLIC

Security Target Lite

Common Criteria EAL6 augmented / EAL6+



Security Target Introduction (ASE_INT)

Table of Contents

Table of	Contents	3
1	Security Target Introduction (ASE_INT)	
1.1	Security Target reference	
1.2	TOE reference	5
1.3	TOE overview	8
1.3.1	TOE definition and usage	8
1.3.2	TOE major security features	8
1.4	TOE description	9
1.4.1	TOE components	9
1.4.2	Physical scope of the TOE	14
1.4.3	Logical scope of the TOE	14
1.4.4	Interfaces of the TOE	15
1.4.5	Forms of Delivery	16
1.4.6	Production sites	19
1.4.7	TOE configuration	20
2	Conformance Claims (ASE_CCL)	26
2.1	CC Conformance Claim	
2.2	PP Claim	26
2.3	Package Claim	26
2.4	Conformance Rationale	27
2.4.1	Security Problem Definition	27
2.4.2	Conformance Rationale	
2.4.3	Adding Objectives	
2.4.4	AES and TDES	
2.4.5	Loader	29
2.4.6	Summary	29
2.5	Application Notes	
3	Security Problem Definition (ASE_SPD)	34
3.1	Threats	
3.1.1	Additional Threat due to TOE specific Functionality	
3.1.2	Assets regarding the Threats	
3.2	Organizational Security Policies	
3.2.1	Augmented Organizational Security Policy	
3.3	Assumptions	
3.3.1	Augmented Assumptions	
3.3.2	Note regarding the HCL	
4	Security objectives (ASE_OBJ)	40
4.1	Security objectives for the TOE	
4.2	Security Objectives from PP for development and environment	
4.3	Security Objectives for the environment	
4.3.1	Clarification of "Treatment of User Data (OE.Resp-Appl)"	44
4.3.2	Clarification of "Protection during Composite product manufacturing (OE.Process-Sec-IC)"	'.44
4.4	Security Objectives Rationale	
5	Extended Component Definition (ASE_ECD)	
5 5.1	Component "Subset TOE security testing (FPT_TST.2)"	4.7
5.2	Definition of FPT_TST.2	4 7 47
5.2.1	TSF self-test (FPT_TST)	
	· - /	
6	Security Requirements (ASE_REQ)	
6.1	TOE Security Functional Requirements	
6.1.1 6.1.2	Extended Components FCS_RNG.1 and FAU_SAS.1Subset of TOE testing	
0.1.4	Subset of 10E testing	59

PUBLIC

Security Target Lite

Common Criteria EAL6 augmented / EAL6+



Security Target Introduction (ASE_INT)

6.1.3	Memory access control	59
6.1.4	Support of Cipher Schemes	62
6.1.5	Data Integrity	76
6.1.6	Support by the Flash Loader	77
6.2	TOE Security Assurance Requirements	80
6.2.1	Refinements	
6.2.2	ADV_SPM Formal Security Policy Model	83
6.3	Security Requirements Rationale	
6.3.1	Rationale for the Security Functional Requirements	
6.3.2	Rationale of the Assurance Requirements	93
7	TOE Summary Specification (ASE_TSS)	94
7.1	SF_DPM: Device Phase Management	94
7.2	SF_PS: Protection against Snooping	95
7.3	SF_PMA: Protection against Modifying Attacks	96
7.4	SF_PLA: Protection against Logical Attacks	97
7.5	SF_CS: Cryptographic Support	97
7.5.1	Triple DES	98
7.5.2	AES	
7.5.3	RSA	
7.5.4	Elliptic Curves EC	
7.5.5	Hash Cryptographic Library	
7.5.6	Random Number Generator	
7.6	Assignment of Security Functional Requirements to TOE's Security Functionality	
7.7	Security Requirements are internally Consistent	107
8	Literature and References	108
9	Hash Signatures of Libraries	111
9.1	ACL - RSA-1, EC, Toolbox Version 03.03.003	111
9.2	ACL-2 - RSA, EC, Toolbox Version 03.04.001	111
9.3	HSL - Hardware Support Library Version v2.01.6198	112
9.4	SCL - Symmetric Cryptographic Library Version 02.13.001	
9.5	HCL - Hash Cryptographic Library Version 1.13.001	
9.6	RCL - Random Crypto Library Version 01.10.006	114
10	List of Abbreviations	115
11	Glossary	117
Dovicion	History	110



Security Target Introduction (ASE_INT)

1 Security Target Introduction (ASE_INT)

1.1 Security Target reference

The Security Target has the Revision 1.8 and is dated 2023-06-15. The title of this document is Security Target Lite IFX_CCI_00003Fh IFX_CCI_000059h IFX_CCI_00005Bh IFX_CCI_00003Ch IFX_CCI_00003Dh IFX_CCI_00005Ah G11 and H11 including optional software libraries: Flash Loader according Package1 and Package2, HCL, RCL, HSL, ACL and SCL.

1.2 TOE reference

The Security Target comprises an Infineon Technologies Security Controller named IFX_CCI_00003Fh IFX_CCI_000059h IFX_CCI_00005Bh IFX_CCI_00003Ch IFX_CCI_00003Dh IFX_CCI_00005Ah design step G11 and H11 with optional HSL v2.01.6198, optional SCL v2.13.001, optional ACL v3.03.003, optional ACL v3.04.001, optional HCL v1.13.001, optional RCL v1.10.006 and with specific IC-dedicated firmware identifier 80.203.00.3 and Flash Loader v8.06.001, in the following called TOE (Target of evaluation).

The Security Target is based on the Protection Profile "Smartcard IC PlatformProtection Profile" [1]. The Protection Profile and the Security Target are built in compliance to Common Criteria v3.1.

The targeted assurance level is EAL6+.

Table 1 Identification of the TOE

Hardware	Version	Mehode of identification
IFX_CCI_00003Fh, IFX_CCI_000059h, IFX_CCI_00005Bh, IFX_CCI_00003Ch, IFX_CCI_00005Ah (each of the comma separated term is a Common Criteria Certification Identifier)	G11 and H11 (design step)	Non-ISO ATR
Firmware		
BOS	80.203.00.3	Non-ISO ATR: firmware identifier
Flash-loader	v8.06.001	Flash-loader function
Software		
ACL	v3.03.003	ACL function
ACL	v3.04.001	ACL function
SCL	v2.13.001	SCL function
HCL	v1.13.001	Hash function
RCL	v1.10.006	RNG function
HSL	v2.01.6198	HSL function

Common Criteria EAL6 augmented / EAL6+



Security Target Introduction (ASE_INT)

User Guidancee		
32-bit Security Controller – V20 Hardware Reference Manual for IFX_CCI_00003Fh, IFX_CCI_000059h, IFX_CCI_00005Bh	Rev. 4.0	document
32-bit Security Controller – V21 Hardware Reference Manual for IFX_CCI_00003Ch, IFX_CCI_00003Dh, IFX_CCI_00005Ah	Rev. 4.0	document
ARMv7-M Architecture Reference Manual	DDI 0403D ID0 21310	document
SLC37 (65 nm) Security Controllers Programmer's Reference Manual	Rev. 5.3	document
Production and personalization 32-bit ARM-based security controller User's manual	Rev. 3.5	document
32-bit Security Controller – V20 Security Guidelines for IFX_CCI_00003Fh, IFX_CCI_000059h, IFX_CCI_00005Bh	Rev. 1.00-2621	document
32-bit Security Controller – V21 Security Guidelines for IFX_CCI_00003Ch, IFX_CCI_00003Dh, IFX_CCI_00005Ah	Rev. 1.00-2622	document
32-bit Security Controller – V20 Errata Sheet for IFX_CCI_00003Fh, IFX_CCI_000059h, IFX_CCI_00005Bh	Rev. 4.1	document
32-bit Security Controller – V21 Errata Sheet for IFX_CCI_00003Ch, IFX_CCI_00003Dh, IFX_CCI_00005Ah	Rev. 4.1	document
32-bit Security Controller Crypto@2304T V3 User Manual	Rev. 2.1	document
ACL37-Crypto2304T-C65 Asymmetric Crypto Library for Crypto2304T RSA/ECC/Toolbox User interface manual	v3.03.003 2022-06-20	document
ACL37-Crypto2304T-C65 Asymmetric Crypto Library for	v3.04.001 2022-06-20	document

Common Criteria EAL6 augmented / EAL6+



Security Target Introduction (ASE_INT)

Crypto2304T RSA/ECC/Toolbox User interface manual		
SCL37-SCP-v4-C65 Symmetric Crypto Library for SCP-v4 AES/DES/MAC User interface manual	v2.13.001 2021-06-16	document
HCL37-CPU-C65 Hash Crypto Library for CPU SHA User interface manual	v1.13.001 2020-03-11	document
RCL37-X-C65 Random Crypto Library for SCP-v4 & HRNG-v2 DRBG/HWRNG User interface manual	v1.10.006 2020-06-16	document
SLxx7-C65 Hardware Support Library	v2.01.6198 2019-07-05	document

A customer can identify the TOE hardware and its configuration (for details see chapter 1.4.7) using the Non-ISO ATR. The Non-ISO ATR outputs a Common Criteria Certification Identifier and firmware identifier, which links the TOE to this ST. Specific firmware functions can be used to determine the exact configuration of a device from the certified range defined in Table 5.

The TOE IFX_CCI_00003Dh has in one parameter a different configuration. The TOE IFX_CCI_00003Dh is not available for external customers and used by Infineon Technologies AG only. The configuration for this TOE is describt in a non public guidance document. This TOE can be identified by its Common Criteria Certification Identifier (CCI: 00003Dh) using the Non-ISO ATR.

Security Target Lite

Common Criteria EAL6 augmented / EAL6+

Security Target Introduction (ASE_INT)



1.3 TOE overview

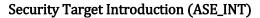
1.3.1 TOE definition and usage

The TOE consists of smart card IC (Security Controller), firmware/software and user guidance meeting high requirements in terms of performance and security designed by Infineon Technologies AG. This TOE is intended to be used in smart cards for security-relevant applications and as developing platform for smart card operating systems according to the lifecyclemodel from [1].

The term Smartcard Embedded Software is used in the following for all operating systems and applications stored and executed on the TOE. The TOE is the platform for the Smartcard Embedded Software. The Smartcard Embedded Software itself is not part of the TOE. The TOE does not require any non-TOE hardware/software/firmware.

1.3.2 TOE major security features

- Cryptographic support: TDES, AES, RNG (PTG.2, PTG.3, DRG.2, DRG.3 according to [6])
- Optional cryptographic support with libraries for RSA, ECC, SHA, Hash and MAC calculation, RNG (DRBG according to [S26])
- Memory protection unit supporting different memory access levels
- Memory encryption
- Robust set of sensors and detectors for the purpose of monitoring proper chip operating conditions
- Redundant alarm propagation and system deactivation principle
- Register protection
- Security life control
- Programflow integrity protection
- Peripheral access control
- Bus encryption for security peripherals
- Tearing safe NVM programming
- Security optimized wiring
- Leakage control of data dependent code execution
- Device phasemanagement supporting isolation of test features and flash loader accessibility
- Detection of NVM single and multi bit errors





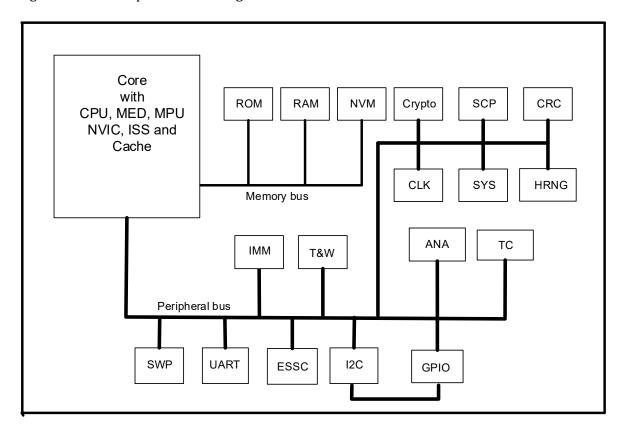
1.4 TOE description

1.4.1 TOE components

1.4.1.1 Hardware components

The Figure 1 shows a block diagram of the TOE hardware.

Figure 1 Simplified block diagram of the TOE



Core	Core System	ROM	Read Only Memory
NVM	SOLID FLASH™ NVM	RAM	Random Access Memory
CLK	Clock Unit	SYS	System Module
Crypto	Crypto2304T	SCP	Symmetric Crypto Processor
CRC	Cyclic Redundancy Check	HRNG	Hybrid Random Number Generator
T&W	Timer and Watchdog	UART	UART
I2C	Inter-Integrated Cirquit (I2C)	GPIO	General Purpose IO
SWP	Single Wire Protocol	ANA	Analog Units
IMM	Interface Management Module	TC	Tick Counter
ESSC	Enhancd Synhronous Serial Slave Controller		

The TOE hardware consists of a core, busses, coprocessors, memories, peripherals and a hybrid random number generator.



Security Target Introduction (ASE_INT)

The major components of the core system are the 32-bit CPU (Central Processing Unit), the MPU (Memory Protection Unit), the MED (Memory Encryption/Decryption Unit), the Nested Vectored Interrupt Controller (NVIC), the Instruction Stream Signature Checking (ISS) and the Cache system. The CPU is compatible with the instruction set of the ARMv7_M architecture. Despite its compatibility the CPU implementation is entirely proprietary and not standard.

The CPU accesses the memory via the integrated Memory Encryption and Decryption unit (MED). The core stores both code and data in a linear 4-GByte memory space, allowing direct access without the need to swap memory segments in and out of memory using a memory protection unit. The memory model of the TOE provides two distinct, independent levels. Additionally up to eight regions can be defined with different access rights controlled by the Memory Protection Unit (MPU).

The Cache is a high-speed memory-buffer located between the CPU and the (external) main memories holding a copy of some of the memory contents to enable access, which is considerably faster than retrieving the information from the main memory. In addition to its fast access speed, the Cache also consumes less power than the main memories. The Cache is equipped with a parity protection and integrity check to verify the contents of the cache memories. The data stored in the Cache data are masked.

The Nested Vectored Interrupt Controller controls the interrupt handling and the Instruction Stream Signature Checking is an optional feature to control the program flow of the software running on the TOE.

The Busses

The bus system comprises two separate bus entities to connect the memories and the peripherals with the core: a memory bus and a peripheral bus for high-speed communication internally between the modules and to the outer world with the peripherals. The transfer of data via the memory bus is protected by means of transfering only encrypted data, and the transfer of data via the peripheral bus is protected by means of masking for the modules SCP, Crypto2304T, CRC and HRNG.

The cryptographic Coprocessors

The TOE implements two coprocessors. The Symmetric Cryptographic Coprocessor (SCP) combines both AES and DES with dual-key or triple-key hardware acceleration. The Asymmetric Cryptographic Coprocessor (Crypto2304T) provides optimized high performance calculations for the user software executing cryptographic operations and is also used by the optional cryptographic libraries for RSA and Elliptic Curve (EC) cryptography. These coprocessors are especially designed for smart card applications with respect to the security and power consumption. The SCP module computes the complete DES algorithm within a few clock cycles and is especially designed to counter attacks like DPA, EMA and DFA.

Note that this TOE can come with both crypto coprocessors accessible, or with a blocked SCP, or with a blocked Crypto2304T, or with both cryptographic coprocessors blocked. The blocking depends on the customer demands prior to the production of the hardware. No accessibility of the deselected cryptographic coprocessors is without impact on any other security policy of the TOE; it is exactly equivalent to the situation where the user decides just not to use the cryptographic coprocessors.

The Memories

All content stored in the different memories remains encrypted. The RAM is equipped with parity error detection and the SOLID FLASH™ NVM is equipped with an error correction code (ECC) to automatically correct one-bit-errors. Additionally the addresses are protected by an address scrambling algorithm. All data of the memory blocks are encrypted.

The TOE uses also Special Function Registers SFR. These SFR registers are used for general purposes and chip configuration; the Online Configuration Check (OCC) function is used for register protection, i.e. controls the modification of relevant SFR settings.

The start-up register values are stored in the SOLID FLASH™ NVM, in the configuration page area.

The ROM is used by IFX only. The Boot Software and the Flash Loader together compose the TOE firmware stored in the ROM and in the SOLID FLASH™ NVM. All mandatory functions for internal testing, production usage and start-up behavior are grouped together in a common privilege level. Two levels are provided, the



Security Target Introduction (ASE_INT)

privileged level and the user level, both are protected by a hardwired Memory Protection Unit (MPU) setting.

The user software can be implemented in various options depending on the user's choice and described in section 1.1. Thereby the user software, or parts of it, can be downloaded into the SOLID FLASH™ NVM, either during production of the TOE or at customer site. In the latter case, the user downloads his software or the final parts of it at his own premises, using the Flash Loader software for downloading during the manufacturing process. The Flash Loader is dedicated for usage by authorized users only in any operation environment up to "Phase 6 Security Personalization".

The Peripherals

The Analog Modules (ANA) serve for operation within the specified range and manage the alarms. A set of sensors (temperature-, frequency-, voltage-, backside light detector) is used to detect excessive deviations from the specified operational range and serve for robustness of the TOE and specific Special Function Registers (UMSLC) can be used to test the alarm lines.

A shielding algorithm finishes the upper layers above security critical signals and wires, finally providing the so called "I2-shield".

A decentralized alarm propagation and system deactivation principle is implemented, further decreasing the risk of manipulating and tampering. Additionally, an online check of parts of the security mechanisms is available by specific Special Function Resisters (UMSLC).

Several supporting features e.g. trash register writes and instruction interrupt prevention, the optional Instruction Stream Signature Checking (ISS) are implemented as countermeasure against fault attacks and side-channel.

In case a security violation is detected, secure state is entered by the hardware.

The implemented sleep mode logic (clock stop mode per ISO/IEC 7816-3) is used to reduce the overall power consumption. Several timer and watch dog modules are implemented used for example to control the communication via the UART, other interface behavior or for asynchronous wake-up and similar timed events.

The timers permits easy implementation of communication protocols such as T=1 and all other time-critical operations. The UART-controlled I/O interface allows the smart card controller and the terminal interface to be operated independently. The watch-dog timers implement a configurable time out for various purposes. More information can be found in the "32-bit Security Controller Hardware Reference Manual "[7].

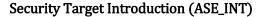
The Clock Unit (CLKU) supplies the clocks for all components of the TOE. It generates the system clock and an approximately 1MHz clock for the timers. The 1MHz clock is derived from an internal oscillator, while the system clock may either be based on the internal oscillator clock (internal clock mode) or on an external clock (external clock mode). Additionally a sleep mode is available. When operating in the internal clock mode the system frequency can be configured by the user software combined with the current limitation functionality. In the external clock mode the clock is derived from the external clock and a parameter with the range of 1 to 8. The system frequency may be 1 up to 8 times the externally applied frequency but is of course limited to the maximum system frequency and can be combined with the current limitation function.

The Tick Counter (TC) module provides a 40-bit low-power counter which is fed by a 1 kHz clock. After counter reset, the value will overflow after approximately 34.8 years of continious operation.

The cyclic redundancy check (CRC) module is used to compute a checksum over any input data and allows by that explicit checking integrity of a piece of data. The CRC module is not part of the TOE Security Functionality (TSF) of this TOE.

An Interface Management module, located in the System Module (SYS), provides the TOE with the possibility to maintain two or more data interfaces simultaneously. The TOE is provided with, dependent on the configuration, different peripherals and interfaces as the SWP Slave Peripheral (SWP), the GPIO module (GPIO), the Inter-Integrated Cirquit Module (I2C), the Enhanced Synchronous Serial Slave Controller (ESSC)

Common Criteria EAL6 augmented / EAL6+





providing an SPI-compaible interface and the UART, providing the Standard ISO interface, to satisfy the different market requirements. The design step H11 does not support the the SPI interface.

In addition to the interfaces the Hybrid Random Number Generator (HRNG) is implemented. This HRNG equals to the expression Hybrid Physical True Random Number Generator (hybrid PTRNG). In the following, the expression hybrid PTRNG is used. The hybrid PTRNG implements a true physical random source and has evidenced its conformance to different classes of AIS31 [6] as declared in section 6.1.1.

The produced genuine random numbers are available as a security service for the user and are also used for internal purposes. The hybrid PTRNG operates in the following modes of operation:

- True Random Number Generation, meeting AIS31 PTG.2
- Hybrid Random Number Generation, meeting AIS31 PTG.3
- Deterministic Random Number Generator (DRNG), meeting AIS31 DRG.3
- Key Stream Generator (KSG), stream cipher generation, meeting DRG.2

The hybrid PTRNG is deemed for any application requiring excellent physical random data entropy.

1.4.1.2 Firmware and software components

The TOE provides the following low-level firmware components: the Boot Software (BOS) and the Flash Loader (FL).

The BOS firmware is used for test purposes during start-up and the FL allows downloading of user software to the NVM during the manufacturing process. All mandatory functions for start-up and internal testing are protected by a dedicated hardware firewall with two levels "BOS" and "user".

The flash loader allows downloading of User Software into the NVM during the manufacturing process. It uses the SCP to download encrypted user data.

The software of the TOE consists of the following optional packages:

- the Asymmetric Crypto Library (ACL) in the versions v3.03.003 and v3.04.001 includes RSA2048/4096 libraries, which are providing RSA¹ cryptography. The ACL supports also smaller key lengths, but lengths below 1976 bits are not included in the evaluation.
- the Asymmetric Crypto Library (ACL) in the versions v3.03.003 and v3.04.001 includes the EC library, which provides EC² cryptography,
- the Asymmetric Crypto Library (ACL in the version v3.03.003 and v3.04.001) includes the Toolbox library, which provides basic mathematical functions for a simplified user interface to the Crypto@2304T,
 - The Toolbox library is not part of the TOE Security Functionality (TSF) of this TOE.
- the Symmetric Crypto Library (SCL) in the version v2.13.001 which provide a high level interface to the SCP for TDES and AES cryptography,
- the Hash Crypto Library (HCL) in the CPU version v1.13.001 which provide a high level interface to hash value computation by applying the SHA algorithm,
- the Random Crypto Library (RCL) in the version v1.10.006 which provide a high level interface to DRBG random number generation according [S26] and [6],

CC Document 12 Revision 1.8

¹ Rivest-Shamir-Adleman asymmetric cryptographic algorithm

² The Elliptic Curve Cryptography is abbreviated with EC only in the further, in order to avoid conflicts with the abbreviation for the Error Correction Code ECC.



Security Target Introduction (ASE_INT)

• the Hardware Support Library (HSL) in the version v2.01.6198 provides functionality via APIs which contains SOLID FLASH™ NVM service routines and functionality for tearing safe programming of SOLID FLASH™ NVM.

All optional software libraries are delivered as object code and in this way intergrated into the user software.

1.4.1.3 User Guidance components

The following provides a brief overview of the document set constituting the user guidance for this TOE. The user guidance is delivered in the format *.pdf or *.chm to the user. The user can download the user guidance documentation as an encrypted file from a dedicated Infineon server.

The exact document titles and versions are given in section 9.

- 32-bit Security Controller V20 Hardware Reference Manual [7] (HRM) for the IFX_CCI_00003Fh, IFX_CCI_000059h and IFX_CCI_00005Bh products or the 32-bit Security Controller V21 Hardware Reference Manual [7] (HRM) for the IFX_CCI_00003Ch, IFX_CCI_00003Dh and IFX_CCI_00005Ah products, both are the user data book of the TOE and contains the relevant module, function and feature description
- ARMv7-M Architecture Reference Manual [5] (ARM), is the user data book for the core of the TOE
- Production and personalization 32-bit ARM-based security controller User's Manual [14] (PPM), contains detailed information about the usage of the Flash Loader
- SLC37 (65 nm) Security Controllers Programmer's Reference Manual [11] (PRM), describes the usage and interfaces of the TOE
- 32-bit Security Controller V20 Security Guidelines [23](SG) for the IFX_CCI_00003Fh, IFX_CCI_000059h and IFX_CCI_00005Bh products or the 32-bit Security Controller V21 Security Guidelines [23](SG) for the IFX_CCI_00003Ch, IFX_CCI_00003Dh and IFX_CCI_00005Ah products, both providing the guidance and recommendations to develop secure software for and secure usage of this TOE
- 32-bit Security Controller V20 Errata Sheet [12] (ERS) for the IFX_CCI_00003Fh, IFX_CCI_000059h and IFX_CCI_00005Bh products or the 32-bit Security Controller V21 Errata Sheet [12] (ERS) for the IFX_CCI_00003Ch, IFX_CCI_00003Dh and IFX_CCI_00005Ah products, both containing latest updates and corrections of the TOE relevant for the user and it is a kind addendum to the 32-bit Security Controller V20/21 Hardware Reference Manual [7]. The Errata Sheet can be changed during the life cycle of the TOE. New Errata Sheet releases are reported in a monthly updated list provided from Infineon Technologies AG to the user. This list is not part of the certification process. Part of the TOE certification is the released version valid at the point in time the certificate was issued
- 32-bit Security Controller Crypto@2304T V3 User Manual [104] (CUM), provides the interface to the asymmetric cryptographic coprocessor Crypto2304T
- ALC37-Crypto2304T-C65 Asymmetric Crypto Library for Crypto2304T RSA/ECC/Toolbox 32-bit Security Controller User interface manual, v3.03.003 [89] (ACL-1, optional), describes the architecture of cryptographic coprocessor on register level. It also provides a functional description of the register architecture, instruction set and gives programming guidanceACL37-Crypto2304T-C65 Asymmetric Crypto Library for Crypto2304T RSA/ECC/Toolbox
- ALC37-Crypto2304T-C65 Asymmetric Crypto Library for Crypto2304T RSA/ECC/Toolbox 32-bit Security Controller User interface manual, v3.04.001 [89] (ACL-2, optional), describes the architecture of cryptographic coprocessor on register level. It also provides a functional description of the registerarchitecture, instruction set and gives programming guidanceACL37-Crypto2304T-C65 Asymmetric Crypto Library for Crypto2304T RSA/ECC/Toolbox



Security Target Introduction (ASE_INT)

- User interface manual [89] (ACL, optional), describes the architecture of cryptographic coprocessor on register level. It also provides a functional description of the register architecture, instruction set and gives programming guidance
- SLxx7-C65 Hardware Support Library [60] (HSL, optional) provides an application interface (API) to support the user by the handling of the SOLID FLASH™ NVM functionality
- SCL37-SCP-v4-C65 Symmetric Crypto Library for SCP-v4 AES/DES/MAC 32-bit Security Controller User interface manual [139] (SCL, optional), contains all user interfaces required to have a simplified and secure use of the symmetric cryptographic coprocessor
- HCL37-CPU-C65 Hash Crypto Library for CPU SHA User interface manual [142] (HCL, optional), contains all user interfaces required to have a simplified and secure use of the hash value calculation
- RCL37-X-C65 Random Crypto Library for SCP-v4 & HRNG-v2 DRBG/HWRNG User interface manual [142] (RCL, optional), contains all user interfaces required to have a simplified and secure generation of DRBG random numbers

1.4.2 Physical scope of the TOE

The physical scope of the TOE is defined by the TOE components described in chapter 1.4.1.

1.4.3 Logical scope of the TOE

The logical scope of the TOE consists of the logical security features provided by the TOE. These features are listed in chapter 1.3.2. More details are provided in the following:

- Cryptographic support: TDES, AES (block cipher modes ECB, CBC, CBC-MAC, CBC-MAC-ELB, CFB, CTR and PCBC), TDES, AES, CMAC and Retail-MAC with optional SCL, RNG (PTG.2, PTG.3, DRG.2, DRG.3 according to [6]), Hash digest computation with optional HCL, RSA cryptography with the optional RSA library (ACL) and EC cryptography with the optional EC library (ACL), DRBG random number generation (DRG.3 according to [6]) with optional RCL library
- Memory protection unit supporting up to eight memory regions with different access rights and two
 privilege levels "privileged" and "user". "User" level is more restricted in using TOE resources
 compared to "privileged"
- Memory encryption: all data of memories ROM, RAM and NVM are encrypted. Addresses are scrambled to disguise the location of data
- Robust set of sensors and detectors for the purpose of monitoring proper chip operating conditions consisting of a temperature sensor, backside light detector, glitch sensor and low frequency sensor
- Redundant alarm propagation and systemdeactivation principle, which decreases the risk of manipulation and tampering.
- Register protection: protection of security relevant registers against fault attacks using OCC.
- Security life control: a life test on specific security features can be used by the IC embedded software to detect manipulation of these security features
- Program flow integrity protection: The Instruction StreamSignature Checking (ISS) can be employed by the IC embedded software to detect illegal program flows and trigger an alarm. The TOE also contains a watchdog, which may be used to detect program flow manipulations

PUBLIC

Security Target Lite

Common Criteria EAL6 augmented / EAL6+

infineon

Security Target Introduction (ASE_INT)

- Peripheral access control: The TOE allows the IC embedded software to lock certain peripherals dynamically.
- Bus encryption for security peripherals: All data transfers to and from dedicated peripherals are encrypted dynamically.
- Tearing safe NVM programming: the optional HSL provides specific routines provided for tearing safe programming. These routines prevent an unspecified interim state by either propagating the pre- or post-programming condition.
- Security optimized wiring: shield lines in combination with layout measures reduce the risk of successful manipulative attacks.
- Leakage control of data dependent code execution: dedicated measures allow the user to reduce such leakage.
- Device phase management supporting isolation of test features and flash loader accessibility: dedicated test features employed during production are switched off before customer delivery. The flash loader usage to download flash data requires a mutual authentication. The flash loader supports permanent deactivation.
- Detection of NVM single and multi bit errors: Single bit errors are detected and corrected and multi bit errors detected.

1.4.4 Interfaces of the TOE

- The physical interface of the TOE to the external environment is the entire surface of the IC.
- The electrical interface of the TOE to the external environment is constituted by the pads of the chip:
 - The ISO 7816 pads consist particularly of the contacted RES, I/O, CLK lines and supply lines VCC and GND. The contact based communication is according to ISO 7816/ETSI/EMV.
 - The I2C communication can be driven via the ISO 7816 pads. In this case no other communication using the ISO 7816 pads is possible.
 - The GPIO interface consists of 5 pads which can be individually configured and combined in various ways.
 - Also the I2C communication can be exclusively driven via the GPIO pads. In this case no other communication using the GPIO pads is possible.
 - o The SWP interface is build out of one pad to support the SWP slave functionality.
 - The Serial Peripheral Interface (SPI) compatible provided by the Enhanced Synchronous Serial Controller for the design step G11. In the design step H11 the SPI interface is disabled and not supported.
- The data-oriented I/O interface to the TOE is formed by the I/O pad.
- The interface to the firmware is constituted by special registers used for hardware configuration and control (Special Function Registers, SFR).
- The interface of the TOE to the operating system is constituted by the instruction set of the TOE.
- The interface of the TOE to the test routines is formed by the BOS test routine call, i.e. entry to test mode (OS TM entry).
- The interface to the RSA calculations is defined by the RSA library (ACL optionally).
- The interface to the EC calculations is defined by the EC library (ACL optionally).
- The interface to the Toolbox basic arithmetic functions is defined by the Toolbox library (ACL optionally).
- The interface to the Hash value computation is defined by the HCL library (optionally).
- The interface to the DRBG random number generation is defined by the RCL library (optionally).



Security Target Introduction (ASE_INT)

- The interface to the NVM memory is defined by the Hardware Support Library (optionally).
- The interface to specific TDES, AES and MAC calculations is defined by the SCL library (optionally).

1.4.5 Forms of Delivery

The following table illustrates all TOE components, which may be delivered to a costumer, including the identification of the delivered format (e.g. whether the user guidance document is delivered as a *.pdf or *.chm file) and the delivery method (e.g. delivery courier or PGP-encrypted Email).



Security Target Introduction (ASE_INT)

Table 2 Forms of delivery

TOE Component	Delivered Format	Delivery Method	Comment
Hardware		1	
IFX_CCI_00003Fh IFX_CCI_000059h IFX_CCI_00005Bh IFX_CCI_00003Ch IFX_CCI_00003Dh IFX_CCI_00005Ah	complete modules,plain wafers,bare dies,in any IC case,in what ever type of package	Postal transfer in cages	All materials are delivered to distribution centers in cages, locked
all in the design G11 and	H11		
Firmware		<u>'</u>	
BOS	-	-	This firmware part of stored on the delivered hardware
Flash Loader	-	-	This firmware part of stored on the delivered hardware
Software			
RSA2048 Library	L251 Library File (object code)	Secured download	Optional; depending on order
RSA4096 Library	L251 Library File (object code)	Secured download	Optional; depending on order
EC Library	L251 Library File (object code)	Secured download	Optional; depending on order
Toolbox Library	L251 Library File (object code)	Secured download	Optional; depending on order
Base Library	L251 Library File (object code)	Secured download	Optional; depending on presence of RSA, EC and Toolbox
SCL	L251 Library File (object code)	Secured download	Optional; depending on order. Consists of three library files
HCL	L251 Library File (object code)	Secured download	Optional; depending on order. Consists of three library files
RCL	L251 Library File (object code)	Secured download	Optional; depending on order. Consists of three library files
HSL	L251 Library File (object code)	Secured download	Optional; depending on order
Guidance Documentation	(full name see section 1.4.1.3))	
ARM [5]	Personalized PDF	Secured download	
HRM [7]	Personalized PDF	Secured download	_

Common Criteria EAL6 augmented / EAL6+



Security Target Introduction (ASE_INT)

PPM [14]	Personalized PDF	Secured download	-
PRM [11]	Personalized PDF	Secured download	-
SG [23]	Personalized PDF	Secured download	-
ERS [12]	Personalized PDF	Secured download	-
CUM [104]	Personalized PDF	Secured download	Optional; delivered if Crypto@2304T not blocked
ACL-1 and ACL-2 [89]	Personalized PDF	Secured download	Optional, delivered if at least one of the RSA, EC or Toolbox libraries is ordered
SCL [139]	Personalized PDF	Secured download	Optional; delivered if the SCL library is ordered
HCL [141]	Personalized PDF	Secured download	Optional; delivered if the HCL library is ordered
RCL [142]	Personalized PDF	Secured download	Optional; delivered if the RCL library is ordered
HSL [60]	Personalized CHM	Secured download	Optional; delivered if the HSL library is ordered

The Secured download is a way of delivery of documentation and TOE related software using a secure ishare connected to Infineon customer portal. The TOE user needs a DMZ Account to login (authenticate) via the Internet.

The form of delivery does not affect the TOE security and it can be delivered in any type, as long as the processes applied and sites involved have been audited as compliant to the Common Criteria scheme. The delivery can therefore be at the end of phase 3 or at the end of phase 4 which can also include prepersonalization steps according to PP [1]. Nevertheless in both cases the TOE is finished and the extended test features are removed. In this document are always both cases mentioned to avoid incorrectness but from the security policy point of view the two cases are identical.

The delivery to the software developer (phase $2 \rightarrow$ phase 1) contains the development package and is delivered in form of documentation as described above, data carriers containing the tools and emulators as development and debugging tool.

Part of the software delivery could also be the Flash Loader program, provided by Infineon Technologies AG, running on the TOE receiving the transmitted information of the user software to be loaded into the SOLID FLASH™ NVM. The download is only possible after successful mutual authentication of the TOE and the authorized user. The download process of the data uses a trusted channel to protect the integrity and confidentiality of the loaded data. In addition, the authorized user is after he finalized the download and prior deliver to third party (Phase 7 Security IC End-usage) obligated to permanently lock further use of the Flash Loader. Note that it depends on the procurement order, whether the Flash Loader program is present or not.



Security Target Introduction (ASE_INT)

1.4.6 Production sites

The TOE may be handled in different production sites but the silicon of this TOE is produced in Tainan, Taiwan only, as listed below. To distinguish the different production sites of various products in the field, the site is coded into the Generic Chip Ident Mode (GCIM) data. The exact coding of the generic chip identification data is described in the "32-bit Security Controller – V20 Hardware Reference Manual" and "32-bit Security Controller – V21 Hardware Reference Manual" [7], section Chip Identification Mode.

The delivery measures are described in the ALC_DVS aspect.

Production site in chip identification

Production Site	Chip Identification	
Tainan, Taiwan	byte number 13 (Fab number): $0A_H$	

(infineon

Security Target Introduction (ASE_INT)

1.4.7 TOE configuration

This TOE is represented by a number of various products which are all based on the equal design sources. The TOE hardware and firmware remains entirely equal throughout all derivatives, but the usage for example in form of available memory sizes, availability of the various interfaces, or other functions varies by means of blocking and chip configuration. All TOE derivatives are derived from the equal hardware design results. The products IFX_CCI_00003Ch, IFX_CCI_00003Dh and IFX_CCI_00005Ah run through the Burn-In process during the production to reduce the error rate.

The TOE, referenced in Table 1 at rows Hardware and Version, can be identified with the Generic Chip Identification Mode (GCIM). The TOE hardware platform is identified by the Common Criteria Certification Identifier bytes of the GCIM as given in the "32-bit Security Controller – V20 Hardware Reference Manual" and "32-bit Security Controller – V21 Hardware Reference Manual" [7]:

The unique hexadecimal values as stated in the title are:

- IFX_CCI_00003Fh
- IFX_CCI_000059h
- IFX CCI 00005Bh
- IFX_CCI_00003Ch
- IFX_CCI_00003Dh
- IFX_CCI_00005Ah

These bytes clearly identify the hardware platform, or, in other words, the therein possible values for the TOE (without prefix IFX_CCI_) represent the equal hardware platform of this TOE. This means that the hardware entirely equals throughout all derivatives and that the differences are achieved by configuration and blocking means only. These values are unique for this hardware platform. This means that these values will not be used in any other platform or product. The design step G11 and H11 is reported with the Byte 11 and 12 of the GCIM.

The interpretation of the output GCIM data is clearly explained in the user guidance, "32-bit Security Controller – V20 Hardware Reference Manual" and "32-bit Security Controller – V21 Hardware Reference Manual" [7] and in the "SLC37 (65 nm) Security Controllers Programmer's Reference Manual" [11].

This TOE is represented by a number of various products which are all based on the equal design sources. The TOE hardware and firmware remains entirely equal throughout all derivatives, but the usage for example in form of available memory sizes, availability of the various interfaces, or other functions varies by means of blocking and chip configuration. This blocking is applied by Infineon settings during the production only. Again, all TOE derivatives are derived from the equal hardware design results, the TOE.

Despite these configuration possibilities, all products are derived from the equal hardware design results, the TOE. The differences between the derivatives have no impact on the TOEs security policies. Details are explained in the user guidance "32-bit Security Controller – V20 Hardware Reference Manual" and "32-bit Security Controller – V21 Hardware Reference Manual" [7].

All products are identically from module design, layout and footprint, but differ in their possibilities to connect to different interface options. Therefore, the TOE is represented and may be made out of different mask sets all with TOE internal and security irrelevant differences, to enable to adapt various external devices not being part of this TOE. This flexibility allows for example to connect to different types of interfaces, enables to design for different form factors and for the use of a variety of different kinds of packages with related power supply variants. Additionally there may be further package options require flexibility in design and could also depend on user requirements. In these cases one or more additional metal layer are added on top of one of the TOE mask set. These additional metal layers, it could also be more than one, just reroute the pads. Therefore, this last rerouting on top does not change the function of the TOE itself and is depending on the package only. These top metal layers are flexible in design, could depend also on user requirements and are of course not relevant for the security of the TOE. For these reasons, the metal

Common Criteria EAL6 augmented / EAL6+

Security Target Introduction (ASE_INT)



layers are out the scope of the certification and do not belong to the TOE. Of course, in all cases passivation and isolation coating is applied on top of the last layers carrying wires.

Except this external adapt capability the TOE hardware and firmware remains entirely equal throughout all derivatives, but the usage for example in form of available memory sizes, availability of the various interfaces, or other functions varies by means of blocking and chip configuration. This blocking is applied by Infineon settings during the production only. Again, all TOE derivatives are derived from the equal hardware design results, from the TOE.

To each of the TOE relevant optional different mask set variants, an individual value is assigned, which is part of the data output of the Generic Chip Identification Mode (GCIM). By that the various hardware mask sets can be clearly identified and differentiated by the GCIM output. The interpretation of the output GCIM data is clearly explained in the user guidance [7].

There are no other differences between the mask sets the TOE is produced with, and all these changes have no impact on the TOEs security policies and related functions. Details are explained in the user guidance [7] and in the "32-bit Security Controller – V20 Errata Sheet" "32-bit Security Controller – V21 Errata Sheet" and [12].

The TOE product allows for a maximum of configuration possibilities defined by the customer order or his blocking following the market needs. For example, a TOE can come in one project with the fully available SOLID FLASH™ NVM or in another project with any other SOLID FLASH™ NVM-size below the physical implementation size, or with a different RAM size. And more, the user has the free choice, whether he needs the Symmetric Cryptographic Coprocessor SCP or not. In addition, the user decides, whether the TOE comes with a free combination of software libraries or without any. And, to be even more flexible, various interface options can be chosen as well. To sum up the major selections, the user defines by his order:

- the available memory sizes of the SOLID FLASH™ NVM and RAM,
- the availability of the Symmetric Cryptographic Coprocessor for DES and AES Standards,
- the availability of the Crypto@2304T coprocessor for RSA and EC Standards
- the availability and free combinations of the cryptographic libraries RSA, EC, Toolbox, SCL, HCL and RCL
- the availability of the HSL,
- the availability of the Flash Loader,
- the availability of various interface options, and
- the possibility to tailor the product by blocking on his own premises (BPU),
- the possibility to apply the PIN-Letter in combination with the Flash Loader.

The degree of freedom of the chip configuration is predefined by Infineon Technologies AG and made available via the order tool.

Beside fix TOE configurations, which can be ordered as usual, this TOE implements optionally the so called Billing-Per-Use (BPU) ability. This solution enables our customer to tailor the product on his own to the required configuration –project by project. By that BPU allows for significant reduction of logistic cost at all participating parties and serves for acceleration of delivery of tailored product to the end-user.

The BPU enables our customers to block the chip on demand into the final configuration at his own premises, without further delivery or involving support by Infineon Technology AG.

The realization of it requires the presence of the Flash Loader software, enhanced with the BPU blocking software part. The presence of the BPU ability defines the customer with his order.

The user then receives this TOE in a predefined starting configuration, for example entirely unblocked. Again, the delivered starting configuration depends on the user order. After delivery, the user can put the TOE in volume on his stock and can block it down to the required sizes and features, whenever a certain configuration is required by a certain project.



Security Target Introduction (ASE_INT)

Depending on the number of TOE products delivered, and their individual final blocked configuration, the customer receives a balancing payment. By that our customers are charged only for the true configurations required in their projects.

As written above, the software realizing the user allowed blocking, is implemented and delivered in the TOE –depending on the order - and is part of the evaluation and certificate. This software is an additional part of the Flash Loader software, but also the other firmware has seen a small enhancement to enable for BPU. If BPU is available, the blocking is done by the user at user premises, usually by taking an enhancement of the user own personalization flow and applying the according APDUs. These APDUs are predefined by Infineon Technologies and can also depend on the customer order. Only these APDUs can block the chip according to the user demands.

Infineon Technologies AG provides special software, running in parallel when doing the blocking. This software summarizes all devices and final configurations allowing for the later commercial balancing. The balancing depends on the number of chips and their individual final blockings the user has made over a defined time span. This special software can be used only for the commercial balancing, is not present on the TOE, not security relevant and therefore not part of this certificate.

All blockings are done by setting the according value in the chip configuration page, where certain parts are left available to the blocking software. Strong means of authentication are in place. The blocking software respectively BPU software is an additional part of the Flash Loader software and the only piece of software, able to manage the blocking APDUs. Therefore, the presence of the Flash Loader software is essential for the BPU ability.

The user can only apply a predefined and checksum protected set of allowed APDU configuration commands provided by Infineon Technologies AG. For this, the Flash Loader BPU software part, together with the firmware, executes one of those APDUs. After the final blocking is done and the user additionally may have downloaded his software, the entire Flash Loader including the BPU software part is permanently deactivated. This is called locking of the Flash Loader.

Of course, exclusively all security relevant settings are contained in the IFX-only part. The Flash Loader BPU software does not access and has no access to the IFX-only part.

Once the user blocking by applying the APDU has been finalized, the configuration page is no more accessible for changes. After the locking of the Flash Loader, the product is permanently fixed regarding its configurations and software. A reactivation of the Flash Loader is not possible. At the next start-up, the Boot Software (BOS) applies the made settings.

The entire configuration storage area is protected against manipulation, perturbation and false access. Note that the IFX-only part of the configuration page is already access protected prior delivery to the user and the TOE leaves the Infineon Technology premises only locked into User Mode.

The BPU software part is only present on the products which have been ordered with the BPU option. In all other cases this software is not present on the product. If a product is ordered without Flash Loader, also the Flash Loader software is disabled and the BPU configuration changes are blocked in the IFX-configuration, which renders BPU functionality unusable. Therefore, the BPU feature is only possible if the Flash Loader is active.

If the user decides to use the Flash Loader, regardless whether it is ordered with or without BPU, an additional process option can be ordered which results in an additional status of the Flash Loader. This process is called PIN-Letter and enables for simplified logistics and thereby for faster delivery of the ordered TOE products to the user. The PIN-Letter feature enabling for the PIN-Letter process is an implemented part of the Flash Loader. The resulting logistical acceleration is possible since the PIN-Letter enables for delivery of not user-specific configured, not flashed and not personalized TOE products to the user warehouse.

Extra authentication means applied in the PIN-Letter status of the Flash Loader preserve that only the intended user with the intended PIN-Letter can configure with user specific information and enable the normal Flash Loader functions in a second step. By that the user orders the products and receives - in a protected way - the belonging PIN-Letter. PIN-Letter and delivered chips must match.



Security Target Introduction (ASE_INT)

By delivery the user warehouse gets filled and depending on market demands the user can immediate apply the authentication means of the PIN-Letter. If passing, the TOE products become user specific configured and the Flash Loader can be used for this specific user in a second step.

The following table outlines the different ways how the user can input his software on this TOE – a TOE without user available ROM. User software comprises usually the operating system and applications, which are for Infineon Technologies simply a user data package which is handled as a fixed data package during production. This provides high process flexibility for the user of which an overview is given in the following table:

Table 3 Options to initialize the TOE with customer software

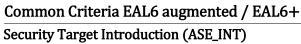
Case	Option	Flash Loader Status
1	The user or/and a subcontractor downloads the software into the SOLID FLASH™ NVM on his own. Infineon Technologies AG has not received user software and there are no user data of the Composite TOE in the ROM.	The Flash Loader can be activated by the user or subcontractor to download his software in the SOLID FLASH™ NVM – until the Flash Loader is finally deactivated by the user.
2	The user provides his complete software for the download into the SOLID FLASH™ NVM to Infineon Technologies AG. The software is downloaded to the SOLID FLASH™ NVM during chip production.	The Flash Loader is permanently disabled prior delivery.
3	The user provides software for the download into the SOLID FLASH™ NVM to Infineon Technologies AG. The software is downloaded to the SOLID FLASH™ NVM during chip production.	When leaving the Infineon Technologies AG production facility, the Flash Loader is blocked, but can be activated or reactivated by the user or subcontractor to complete the previously stored software parts in the SOLID FLASH™ NVM. Precondition is that the user has provided an own reactivation procedure in software prior chip production to Infineon Technologies AG.

For the cases with Flash Loader software on board and whenever the user has finalized his SW-download, respectively the TOE is in the final state and about to be delivered to the end-user, the user is obligated to lock the Flash Loader. The final locking of the Flash Loader results in a permanent deactivation of the Flash Loader. This means that once being in the locked status, the Flash Loader cannot be reactivated anymore.

Note that whenever a TOE comes without active Flash Loader, BPU and PIN-Letter process are not possible. All in all various delivery combinations are given and for example, a product can come with a fix configuration and with Flash Loader, to enable the user to download software, but without BPU option and with PIN-Letter. The following cases can occur:

PUBLIC

Security Target Lite





Options with Flash Loader, BPU and PIN-Letter

	ns with Flash Loader, BPU and PIN-Letter			
Case	Order	Option		
1	Fix configuration, Flash Loader is locked	 Infineon Technologies configures and flashes all software as ordered. The entire user software must be delivered to Infineon Technologies prior production. 		
2	Active Flash Loader, BPU feature blocked	 Infineon configures the chip as ordered and the user flashes his software at his own premises. If requested, Infineon Technologies can optionally download also shares of the user software during production. These user software shares must be delivered to Infineon Technologies prior production. The user can finalize his software package at his premises. 		
3	Active Flash Loader and active BPU feature	 Activates the Flash Loader, configures the chip applying the BPU feature and flashes his software at his own premises. If requested, Infineon Technologies can optionally download also shares of the user software during production. These user software shares must be delivered to Infineon Technologies prior production. The user can finalize his software package at his premises. 		
4	Active Flash Loader and PIN-Letter	 Infineon configures the chip as ordered. The user receives his PIN-Letter and fills his warehouse. As required the user: applies the PIN-Letter on the chips taken from his warehouse, get the chips user specific configured, activates the Flash Loader and the user flashes his software at his own premises. If requested, Infineon Technologies can optionally download also shares of the user software during production. These user software shares must be delivered to Infineon Technologies prior production. The user can finalize his software package at his premises. 		
5	Active Flash Loader, active BPU and PIN-Letter	 Infineon configures the chip as ordered. The user receives his PIN-Letter and fills his warehouse. As required the user: applies the PIN-Letter on the chips taken from his warehouse, gets the chips user specific configured, activates the Flash Loader, applies his user specific chip configuration with the BPU feature and flashes his software at his own premises. If requested, Infineon Technologies can optionally download also shares of the user software during production. These user software shares must be delivered to Infineon Technologies prior production. The user can finalize his software package at his premises. 		



Security Target Introduction (ASE_INT)

The TOE can be configured within the physical limitations regarding the memory size ranges and other blocking options, focusing on the maximum respectively minimum user available limitations. Within those limitations the TOE configurations can vary under only one identical IC-hardware, regardless whether the configurations are set by Infineon or with further limitations by the user. All configurations throughout all different masksets the TOE is made off and therefore resulting derivattives have no impact on security and are covered by the certificate.

Today's predefined configurations options and respectively ranges of the TOE are listed in the Hardware Reference Manuals [7]. These predefined products come with the most requested configurations and allow to produce volumes on stock in order to simplify logistic processes.

According to the BPU option, a non-limited number of configurations of the TOE may occur in the field. The number of various configurations depends on the user and purchase contract only.

Note that the TOE answers to the Non-ISO-ATR with the Generic Chip Identification Mode (GCIM) answer. This GCIM outputs a coded clear identifier for the chip type, the design step and further configuration information. The documents Hardware Reference Manual [7] are part of the user guidance and enables for the clear interpretation of the read out GCIM data.

These GCIM data enable the user for clear identification of the TOE and also of one of the different mask sets and therewith for examination of the validity of the certificate.

In addition, dedicated special function registers (SFR) allow reading out the present configuration in detail. The output data together with the Hardware Reference Manuals [7] enables for clear identification of a product and its configuration. All these steps for gathering identification and detailed configuration information can be done by the user himself, without involving Infineon Technologies AG.

The TOE can be delivered including - in free combinations - or not including any of the functionality of the libraries HSL, HCL, RCL, SCL, EC, RSA and the supporting Toolbox library. If RSA or EC or Toolbox is delivered, automatically the Base library is part of the shipment too.

If the user decides not to use one or all of the library(s), the specific library(s) is (are) not delivered to the user and, in the case that RSA or EC are not delivered, the accompanying "Additional Specific Security Functionality (O.Add-Functions)" Rivest-Shamir-Adleman (RSA) and/ or EC is/are not provided by the TOE and, in case that the RCL is not delivered, the accompanying "Additional Specific Security Functionality (O.Add-Functions)" DRBG Random Number (DRBG) is not provided by the TOE and, in the case of coming without the HCL library, the "Additional Specific Security Functionality (O.Add-Functions)" Hash Value Computation (SHA) is not provided by the TOE. Not including the code of the deselected functionality has no impact of any other security policy of the TOE; it is exactly equivalent to the situation where the user decides just not to use the functionality.

All other Smartcard Embedded Software does not belong to the TOE and is not subject of the evaluation.

Security Target Lite

Common Criteria EAL6 augmented / EAL6+

Conformance Claims (ASE_CCL)



2 Conformance Claims (ASE_CCL)

2.1 CC Conformance Claim

This Security Target (ST) and the TOE claim **conformance** to Common Criteria version v3.1 part 1 [2], part 2 [3], part 3 [4].

Conformance of this ST is claimed for:

Common Criteria part 2 extended [3] and Common Criteria part 3 conformant [4].

2.2 PP Claim

This Security Target claims **strict conformance** to the Security IC Platform Protection Profile with Augmentation Packages [1] (PP).

The Security IC Platform Protection Profile with Augmentation Packages is registered and certified by the Bundesamt für Sicherheit in der Informationstechnik (BSI) under the reference:

BSI-CC-PP-0084-2014, Version 1.0, dated 2014-01-13.

The security assurance requirements of the TOE are according to the Security IC Platform Protection Profile with Augmentation Packages [1].

They are all drawn from Part 3 of the Common Criteria version v3.1 [4].

The targeted EAL6+ level includes already the highest assurance families AVA_VAN.5 and ALC_DVS.2 from Common Criteria part 3 [4]. To achieve an additional augmentation, this Security Target is **assurance package augmented** compared to the Security IC Platform Protection Profile with Augmentation Packages [1].

The augmentation is achieved - with regard to CCv3.1 Part 3 [4]: Security assurance components by including:

Augmentations of the assurance level of the TOE

Assurance Class	Assurance Components	Description
Life-cycle support	ALC_FLR.1	Basic flaw remediation

2.3 Package Claim

This Security Target claims conformance to the following additional packages from the Security IC Platform Protection Profile with Augmentation Packages [1] depending on the TOE configuration:

- Package "Package 1: Loader dedicated for usage in secured environment only", conformant, see [1] section 7.3.1,
- Furthermore, for TOE products coming with an active Flash Loader, the following packages are optional:
- Package "Package 2: Loader dedicated for usage by authorized users only" conformant, see [1] section 7.3.2.
- Package "Authentication of the Security IC" conformant, see [1] section 7.2

PUBLIC

Security Target Lite

Common Criteria EAL6 augmented / EAL6+

Conformance Claims (ASE_CCL)



Note 1:

This package is optional and fulfilled only by TOE products coming with a Flash Loader. Furthermore, it should be noted that in contrast to the functional package introduced in the PP [1], the availability of the authentication mechanism is not given after locking the Flash Loader. The intended use case of the authentication is to prevent a customer from flashing user data on a non-genuine TOE. No authentication mechanism can be provided after the Flash Loader is locked.

After locking of the Flash Loader, the related threats and objectives for the operational environment and SFRs related to the TOE authentication are regarded as not applicable, due to the fact that it is out of scope of the intended use-case and the authentication functionality is no longer available.

End of note.

Depending on the availability of the optional Symmectric Cryptographic Coprocessor:

- Package "TDES" augmented; see [1] section 7.4.1
- Package "AES" augmented; see [1] section 7.4.2

These packages are optional and fulfilled by TOE products coming with an activated Symmetric Cryptographic Coprocessor. The additionally available optional SCL does not change the conformance of the packages.

The assurance level of this TOE is:

EAL6 augmented (EAL6+) with the component ALC_FLR.1 and additional packages

2.4 Conformance Rationale

This security target claims **strict conformance** only to the PP [1].

The Target of Evaluation (TOE) is a typical security IC as defined in PP section 1.2.2 comprising:

- the circuitry of the IC (hardware including the physical memories),
- configuration data, initialization data related to the IC Dedicated Software and the behavior of the security functionality
- the IC Dedicated Software with the parts
- the IC Dedicated Test Software.
- the IC Dedicated Support Software
- the guidance documentation according section 1.4.1.3 and 8.

The TOE is designed, produced and/or generated by the TOE Manufacturer.

2.4.1 Security Problem Definition

Following the PP [1], the security problem definition is enhanced by adding two additional threats, an organization security policy and an augmented assumption. Including these add-ons, the security problem definition of this security target is consistent with the statement of the security problem definition in the PP [1], as the security target claimed strict conformance to the PP [1].

Common Criteria EAL6 augmented / EAL6+

Conformance Claims (ASE_CCL)



2.4.2 Conformance Rationale

The augmented organizational security policy P.Add-Functions, coming from the additional security functionality of the cryptographic libraries, the augmented assumption A.Key-Function, related to the usage of key-depending function, the threat memory access violation T.Mem-Access, due to specific TOE memory access control functionality, and the threat T.Open_Samples_Diffusion, due to the Flash Loader functionality have been added. These add-ons have no impact on the conformance statements regarding CC [2] and PP [1], with following rational:

- The security target remains conformant to CC [2], claim 482 as the possibility to introduce additional restrictions is given.
- The security target fulfills the strict conformance claim of the PP [1] due to the application notes 4, 5 and 6 which apply here. By those notes the addition of further security functions and security services are covered, even without deriving particular security functionality from a threat but from a policy.

2.4.3 Adding Objectives

Due to additional security functionality coming from

- the cryptographic libraries
 - O.Add-Functions
- the memory access control
 - O.Mem-Access
- the objectives related to the Flash Loader
 - O.Authentication,
 - O.Cap_Avail_Loader,
 - O.Ctrl_Auth_Loader,
 - O.Prot_TSF_Confidentiality,

additional security objectives have been introduced.

These add-ons have no impact on the conformance statements regarding CC [3] and PP [1], with following rational:

- The security target remains conformant to CC [3], claim 482 as the possibility to introduce additional restrictions is given.
- The security target fulfills the strict conformance of the PP [1] due to the application note 8 applying here. This note allows the definition of high-level security goals due to further functions or services provided to the Security IC Embedded Software.

2.4.4 AES and TDES

The PP [1] implements the optional policy cryptographic services P.Crypto_Service with its packages "TDES" and "AES". This TOE provides these optional packages requiring secure hardware based cryptographic services for the IC Embedded Software as outlined in section 6.1.4.

Due to these optional additional security functionalities the security objectives O.TDES and O.AES have been introduced. These add-ons have no impact on the conformance statements regarding CC [2] and PP [1], with following rational:

Common Criteria EAL6 augmented / EAL6+

Conformance Claims (ASE_CCL)



The security target fulfills the strict conformance claim of the PP [1] due to the application notes 4, 5 and 6 which apply here. By these notes the addition of further security functions and security services are covered, even without deriving particular security functionality from a threat or a policy.

2.4.5 Loader

The PP [1] implements the optional policy for applying a Loader. The Loader is used to load data into the SOLID FLASH™ NVM.

The Loader, called Flash Loader in the following, provides the service for authentication and implements the Package for Authentication of the Security IC containing "FIA API.1 Authentication Proof of Identity" of the TOE against a user.

This means that the user clearly can identify the TOE on his external request. This fulfills the objective "O.Authentication", authentication to external entities, and obligates an objective to the environment "OE.TOE Auth", external entities authenticating of the TOE as outlined in the PP [1].

The Loader policy defines the Package 1 with its policy "P.LIM_Block_Loader" where the Loader is dedicated for usage in secured environment only and the Package 2 with its policy "P.Ctrl_Loader" where the Loader is dedicated for usage by authorized users only.

This TOE provides a Flash Loader complying with the optional packages:

- "Authentication of the Security IC",
- "Package 1: Loader dedicated for usage in secured environment only"
- "Package 2: Loader dedicated for usage by authorized users only"

as outlined in sections 7.2 and 7.3 of the PP [1].

Due to these optional additional security functionalities the security objectives

- "O.Cap_Avail_Loader", Capability and availability of the Loader,
- "O.Ctrl_Auth_Loader", Access control and authenticity for the Loader,
- "OE.Loader_Usage", Secure communication and usage of the Loader,
- "O.Prot_TSF_Confidentiality", Protection of the confidentiality of the TSF
- "OE.Lim_Block_Loader", Limitation of capability and blocking the Loader
- and the threat
- "T.Masquerade_TOE", Masquerade the TOE
- have been introduced.

These add-ons have no impact on the conformance statements regarding CC [2] and PP [1] as defined in section 2.4.2.

2.4.6 Summary

All of above add-ons have no impact on the conformance statements regarding CC [2] and PP [9], with following rational:



Conformance Claims (ASE_CCL)

The security target fulfils the strict conformance claim of the PP [9] due to the application notes 9 applying here. By this note the addition of further security functions and security services are covered, even without deriving particular security functionality from a threat or a policy.

Due to the above rational, the security objectives of this security target are consistent with the statement of the security objectives in the PP [1], as the security target claims strict conformance to the PP [1].

All security functional requirements defined in the PP [1] are included and completely defined in this ST.

The following security functional requirements are taken from the Common Criteria Part 2 (CCP2) [3] document and respectively from the PP [1]:

Security Functional Requirements

Common Criteria EAL6 augmented / EAL6+



Conformance Claims (ASE_CCL)

Security Functional Requirement	Description	Source
FDP_ACC.1	Subset access control	CCP2 [3]
FDP_ACF.1	Security attribute based access contol	CCP2 [3]
FMT_MSA.1	Management of security attributes	CCP2 [3]
FMT_MSA.3	Static attribute initialization	CCP2 [3]
FMT_SMF.1	Specification of Management functions	CCP2 [3]
FCS_CKM.1/RSA-1	Cryptographic key generation – RSA-1	CCP2 [3]
FCS_CKM.1/RSA-2	Cryptographic key generation – RSA-2	CCP2 [3]
FCS_CKM.1/EC-1	Cryptographic key generation – EC-1	CCP2 [3]
FCS_CKM.1/EC-2	Cryptographic key generation – EC-2	CCP2 [3]
FCS_CKM.4/TDES (5)	Cryptographic key destruction – TDES	PP [1]
FCS_CKM.4/AES (5)	Cryptographic key destruction – AES	PP [1]
FCS_COP.1/RSA-1	Cryptographic operation – RSA-1	CCP2 [3]
FCS_COP.1/RSA-2	Cryptographic operation – RSA-2	CCP2 [3]
FCS_COP.1/ECDSA-1	Cryptographic operation – ECDSA-1	CCP2 [3]
FCS_COP.1/ECDSA-2	Cryptographic operation – ECDSA-2	CCP2 [3]
FCS_COP.1/ECDH-1	Cryptographic operation – ECDH-1	CCP2 [3]
FCS_COP.1/ECDH-2	Cryptographic operation – ECDH-2	CCP2 [3]
FCS_COP.1/TDES (5)	Cryptographic operation - TDES	PP [1]
FCS_COP.1/AES (5)	Cryptographic operation - AES	PP [1]
FCS_COP.1/AESCL	Cryptographic operation – AES library	CCP2 [3]
FCS_COP.1/TDSCL	Cryptographic operation – TDES library	CCP2 [3]
FCS_COP.1/HCL	Cryptographic operation – Hash library	CCP2 [3]
FCS_RNG.1/KSG	Generation of Random Numbers - KSG	PP [1]
FCS_RNG.1/TRNG	Generation of Random Numbers -TRNG	PP [1]
FCS_RNG.1/HPRG	Generation of Random Numbers - HPRG	PP [1]
FCS_RNG.1/DRNG	Generation of Random Numbers -DRNG	PP [1]

Common Criteria EAL6 augmented / EAL6+



Conformance Claims (ASE_CCL)

FCS_RNG.1/DRBG	Generation of Random Numbers - DRBG	PP [1]
FDP_SDI.2	Stored data integrity monitoring and action	PP [1]
FDP_SDC.1	Stored data confidentiality	PP [1]
FMT_LIM.1	Limited capabilities	PP [1]
FMT_LIM.2	Limited availability	PP [1]
FMT_LIM.1/Loader (8)	Limited capabilities	PP [1]
FMT_LIM.2/Loader (8)	Limited availability - Loader	PP [1]
FRU_FLT.2	Limited fault tolerance	PP [1]
FPT_FLS.1	Failure with preservation of secure state	PP [1]
FPT_PHP.3	Resistance to physical attack	PP [1]
FDP_ITT.1	Basic internal transfer protection	PP [1]
FPT_ITT.1	Basic internal TSF data transfer protection	PP [1]
FDP_IFC.1	Subset information flow control	PP [1]
FIA_API.1 (7)	Authentication Proof of the Identity	PP [1]
FTP_ITC.1 (6)	Inter-TSF trusted channel	PP [1]
FDP_UCT.1 (6)	Basic data exchange confidentiality	PP [1]
FDP_UIT.1 (6)	Data exchange integrity	PP [1]
FDP_ACC.1/Loader (6)	Subset access control - Loader	PP [1]
FDP_ACF.1/Loader (6)	Security attribute based access control - Loader	PP [1]

- (5) Taken from the according packages of the PP [1]: package "TDES" and package "AES"
- (6) Taken from the according packages of the PP [1]: package "Package 2: Loader dedicated for usage by authorized users only"
- (7) Taken from the according packages of the PP [1]: package "Authentication of Security IC"
- (8) Taken from the according packages of the PP [1]: package "Package 1: Loader dedicated for usage in secured environment only"

The following security functional requirements are included and completely defined in this ST, section 5.

FPT_TST.2	Subset TOE security testing	
-----------	-----------------------------	--

All assignments and selections of the security functional requirements are done in the PP [1] and in this Security Target.

The Assurance Requirements of the TOE obtain the Evaluation Assurance Level 6 augmented with the assurance component **ALC_FLR.1** for the TOE.

PUBLIC

Security Target Lite

Common Criteria EAL6 augmented / EAL6+

Conformance Claims (ASE_CCL)



2.5 Application Notes

The functional requirements

- FCS_RNG.1/TRNG,
- FCS_RNG.1/HPRG,
- FCS_RNG.1/DRNG,
- FCS_RNG.1/KSG
- FCS_RNG.1/DRBG

are iterations of the FCS_RNG.1 as defined in the Protection Profile [1] according to "Anwendungshinweise und Interpretationen zum Schema (AIS)" respectively "Functionality classes and evaluation methodology for physical random number generators", AIS31 [6].



Security Problem Definition (ASE_SPD)

3 Security Problem Definition (ASE_SPD)

The content of the PP [1] applies to this section completely.

3.1 Threats

The threats are directed against the assets and/or the security functions of the TOE. For example, certain attacks are only one step towards a disclosure of assets while others may directly lead to a compromise of the application security. The more detailed description of specific attacks is given later on in the process of evaluation and certification.

The threats to security are defined and described in PP [1] section 3.2 and 7.2.

Threats according PP [1]

Threat	Name
T.Phys-Manipulation	Physical Manipulation
T.Phys-Probing	Physical Probing
T.Malfunction	Malfunction due to Environmental Stress
T.Leak-Inherent	Inherent Information Leakage
T.Leak-Forced	Forced Information Leakage
T.Abuse-Func	Abuse of Functionality
T.RND	Deficiency of Random Numbers
T.Masquerade_TOE	Masquerade the TOE

3.1.1 Additional Threat due to TOE specific Functionality

Threat Memory Access Violation

The additional functionality of introducing sophisticated privilege levels and access control allows the secure separation between the operation system(s) and applications, the secure downloading of applications after personalization and enables multitasking by separating memory areas and performing access controls between different applications. Due to this additional functionality "area based memory access control" a new threat is introduced.

The Smartcard Embedded Software is responsible for its User data of the Composite TOE according to the assumption "Treatment of User data of the Composite TOE (A.Resp-Appl)". However, the Smartcard Embedded Software may comprise different parts, for instance an operating system and one or more applications. In this case, such parts may accidentally or deliberately access data (including code) of other parts, which may result in a security violation.

The TOE shall avert the threat "Memory Access Violation (T.Mem-Access)" as specified below:

Common Criteria EAL6 augmented / EAL6+



Security Problem Definition (ASE_SPD)

T.Mem-Access	Memory Access Violation Parts of the Smartcard Embedded Software may cause security violations by accidentally or deliberately accessing restricted data (which may include code) or privilege levels. Any restrictions are defined by the security policy of the specific application context and must be implemented by the Smartcard Embedded Software.
	application context and must be implemented by the Smartcard Embedded Software.
	T.Mem-Access

Threat Diffusion of Open Samples

The additional functionality of a Loader as defind in the PP [1], section 7.3 requires to address the following threat, as defined in the document "PP0084: Interpretation" [PP84].

The TOE shall avert the threat "Diffusion of open samples (T.Open_Samples_Diffusion)" as specified below:

T.Open_Samples_Diffusion	Diffusion of open samples
	An attacker may get access to open samples of the TOE and use them to gain
	information about the TSF (loader, memory, management unit, ROM code,
). He may also use the open samples to characterize the behavior of the IC
	and its security functionalities (for example: characterization of side
	channel profiles, perturbation crytography,). The execution of dedicated
	security features (for example: excecution of a DES computation without
	countermeasures or by de-activating countermeasures) through the loading
	of an adequate code would allow this kind of characterization and the
	execution of enhanced attacks on the IC.

Additional threats due to TOE specific functions and augmentations

T.Mem-Access	Memory Access Violation
T.Open_Samples_Diffusion	Diffusion of open samples

3.1.2 Assets regarding the Threats

The primary assets concern the User data which includes the user data of the Composite TOE as well as program code (Security IC Embedded Software) stored and in operation and the provided security services. These assets have to be protected while being executed and or processed and on the other hand, when the TOE is not in operation.

This leads to four primary assets with its related security concerns:

- SC1 integrity of user data of the Composite TOE
- SC2 confidentiality of user data of the Composite TOE being stored in the TOE's protected memory areas
- SC3 correct operation of the security services provided by the TOE for the Security IC Embedded Software
- SC4 continuous availability of random numbers
 SC4 is an additional security service provided by this TOE which is the availability of random numbers.

PUBLIC

Security Target Lite

Common Criteria EAL6 augmented / EAL6+

Security Problem Definition (ASE_SPD)



These random numbers are generated either by a true random number or a deterministic random number generator or by both, when a true random number is used as seed for the deterministic random number generator. Note that the generation of random numbers is a requirement of the PP [1].

To be able to protect the listed assets the TOE shall protect its security functionality as well. Therefore critical information about the TOE shall be protected. Critical information includes:

- logical design data, physical design data, IC Dedicated Software, and configuration data,
- Initialization Data and Pre-personalization Data, specific development aids, test and characterization related data, material for software development support, and reticles.

The information and material produced and/or processed by the TOE Manufacturer in the TOE development and production environment (Phases 2 up to TOE Delivery) can be grouped as follows:

- · logical design data,
- physical design data,
- IC Dedicated Software, Security IC Embedded Software, Initialization Data and Pre-personalization Data,
- · specific development aids,
- test and characterization related data,
- material for software development support, and
- · reticles and products in any form

as long as they are generated, stored, or processed by the TOE Manufacturer.

For details see PP [1] section 3.1.

3.2 Organizational Security Policies

The TOE has to be protected during the first phases of their lifecycle (phases 2 up to TOE delivery which can be after phase 3 or phase 4). Later on each variant of the TOE has to protect itself. The organizational security policy covers this aspect.

P.Process-TOE	Identification during TOE Development and Production
	An accurate identification must be established for the TOE. This requires that each instantiation of the TOE carries this unique identification.

The organizational security policies are defined and described in PP [1] section 3.3.

Due to the augmentations of PP [1] and the chosen packages additional policies are introduced and described in the next section.

Organizational Security Policies according PP [1]

P.Process-TOE	Identification during TOE Development and Production



Security Problem Definition (ASE_SPD)

3.2.1 Augmented Organizational Security Policy

Due to the augmentations of the PP [1] and the chosen packages additional policies are introduced.

The TOE provides specific security functionality, which can be used by the Smartcard Embedded Software. In the following specific security functionality is listed which is not derived from threats identified for the TOE's environment because it can only be decided in the context of the smartcard application, against which threats the Smartcard Embedded Software will use the specific security functionality.

The IC Developer / Manufacturer must apply the policy "Additional Specific Security Functionality (P.Add-Functions)" as specified below:

P.Add-Functions	Additional Specific Security Functionality	
	The TOE shall provide the following specific security functionality to the Smartcard Embedded Software:	
	Rivest-Shamir-Adleman Cryptography (RSA)	
	• Elliptic Curve Cryptography (EC)	
	Hash Value Computation (SHA)	
	• DRBG Random Number (DRBG)	

Note 2:

The cryptographic libraries RCL, HCL, SCL, RSA and EC library are delivery options. Therefore the TOE may come with free combinations of or even without these libraries. In the case of coming without one or any combination of the cryptographic libraries RSA and EC, the TOE does not provide the Additional Specific Security Functionality Rivest-Shamir-Adleman Cryptography (RSA) and/or Elliptic Curve Cryptography (EC). In the case of coming without the RCL library, the TOE does not provide the Additional Specific Security Functionality DRBG Random Number (DRBG), in the case of coming without the HCL library, the TOE does not provide the Additional Specific Security Functionality Hash Value Computation (SHA). End of note.

The IC Developer / Manufacturer must apply the organizational security policy "Cryptographic services of the TOE (P.Crypto-Service)" as specified below:

P.Crypto-Service	Cryptographic services of the TOE	
	The TOE provides secure hardware based cryptographic services for the IC Embedded Software:	
	Triple Data Encryption Standard (TDES)	
	Advanced Encryption Standard (AES)	

Note 3:

This TOE can come with both cryptographic coprocessors accessible, or with a blocked SCP, or with a blocked Crypto2304T, or with both cryptographic coprocessors blocked. The blocking depends on the

PUBLIC Security Target Lite

Common Criteria EAL6 augmented / EAL6+



Security Problem Definition (ASE_SPD)

customer demands prior to the production of the hardware. In case the SCP is blocked, no AES and DES computation supported by hardware. In case the Crypto2304T is blocked, no RSA and EC computation supported by hardware is possible. No accessibility of the deselected cryptographic coprocessor is without impact on any other security policy of the TOE; it is exactly equivalent to the situation where the user decides just not to use the cryptographic coprocessors. End of note.

The IC Developer / Manufacturer must apply the organizational security policies "Limiting and Blocking Loader Functionality" and "Controlled usage to Loader Functionality (P.Ctrl_Loader)" as specified below:

P.Lim_Block_Loader	Limiting and Blocking the Loader Functionality
	The composite manufacturer uses the Loader for loading of Security IC Embedded Software, user data of the Composite Product or IC Dedicated Support Software in charge of the IC Manufacturer. He limits the capability and blocks the availability of the Loader in order to protect stored data from disclosure and manipulation.

P.Ctrl_Loader	Controlled usage to Loader Functionality
	Authorized user controls the usage of the Loader functionality in order to protect stored and loaded user data from disclosure and manipulation.

3.3 Assumptions

The TOE assumptions on the operational environment are defined and described in PP [1] section 3.4.

The assumptions concern the phases where the TOE has left the chip manufacturer.

The support of cipher schemas requires an additional assumption.

A.Process-Sec-IC	Protection during Packaging, Finishing and Personalization
	It is assumed that security procedures are used after delivery of the TOE by the TOE Manufacturer up to delivery to the end-consumer to maintain confidentiality and integrity of the TOE and of its manufacturing and test data (to prevent any possible copy, modification, retention, theft or unauthorized use).
A.Resp-Appl	Treatment of User data of the Composite TOE
	All User data of the Composite TOE are owned by Security IC Embedded Software. Therefore, it must be assumed that security relevant user data of the Composite TOE (especially cryptographic keys) are treated by the Security IC Embedded Software as defined for its specific application context.



Security Problem Definition (ASE_SPD)

3.3.1 Augmented Assumptions

The developer of the Smartcard Embedded Software must ensure the appropriate "Usage of Key-dependent Functions (A.Key-Function)" while developing this software in Phase 1 as specified below.

A.Key-Function	Usage of Key-dependent Functions
	Key-dependent functions (if any) shall be implemented in the Smartcard Embedded Software in a way that they are not susceptible to leakage attacks (as described under T.Leak-Inherent and T.Leak-Forced).

Note that here the routines which may compromise keys when being executed are part of the Smartcard Embedded Software. In contrast to this the threats T.Leak-Inherent and T.Leak-Forced address (i) the cryptographic routines which are part of the TOE. For details please refer to PP [1] section 3.4.

3.3.2 Note regarding the HCL

The secure hash digest computation by the HCL is a keyless function and does not need to claim any assumption regarding the proper key handling. However, if the user decides to compute hash values upon critical data, it is essential on user side that the critical data used as input for the secure hash computation, for example to compute the reference value for later integrity checks, is generated and stored in an appropriate way and that integrity and confidentiality is maintained. These preconditions are treated in the PP [1] section 3.1 claims 67 and 68, and are the reason for not placing an assumption here.



Security objectives (ASE_OBJ)

4 Security objectives (ASE_OBJ)

This section shows the subjects and objects where are relevant to the TOE. A short overview is given in the following.

The user has the following standard high-level security goals related to the assets:

- SG1 maintain the integrity of user data (when being executed/processed and when being stored in the TOE's memories)
- SG2 maintain the confidentiality of user data (when being executed/processed and when being stored in the TOE's memories)
- SG3 maintain the correct operation of the security services provided by the TOE for the Security IC Embedded Software
- SG4 provision of random numbers.

4.1 Security objectives for the TOE

The security objectives of the TOE are defined and described in PP [1] section 4.1, 7.2.1, 7.3.1, 7.3.2, 7.4.1 and 7.4.2 and in this section.

Objectivs for the TOE according to PP [1]

O.Phys-Manipulation	Protection against Physical Manipulation
O.Phys-Probing	Protection against Physical Probing
O.Malfunction	Protection against Malfunction
O.Leak-Inherent	Protection against Inherent Information Leakage
O.Leak-Forced	Protection against Forced Information Leakage
O.Abuse-Func	Protection against Abuse of Functionality
O.Identification	TOE Identification
O.RND	Random Numbers
O.Cap_Avail_Loader	Capability and availability of the Loader - valid only for the TOE derivatives delivered with activated Flash Loader.
O.Authentication	Authentication to external entities - valid only for the TOE derivatives delivered with activated Flash Loader
O.Ctrl_Auth_Loader	Access control and authenticity for the Loader - valid only for the TOE derivatives delivered with activated Flash Loader
O.TDES	Cryptographic service Triple-DES
O.AES	Cryptographic service AES

Note 4:

The O.Cap_Avail_Loader applies to every TOE product, the objectives O. Authentication, O.Ctrl_Auth_Loader and O.Prot_TSF_Confidentiality applies only at TOE products coming with activated Flash Loader enabled for user data download by the user. In other cases the Flash Loader is not available anymore and the user data

Security Target Lite

Common Criteria EAL6 augmented / EAL6+





download is completed. Depending on the capabilities of the user software these objectives may then reoccur as subject of the composite TOE. End of note.

The TOE provides "Additional Specific Security Functionality (O.Add-Functions)" as specified below.

O.Add-Functions	Additional Specific Security Functionality	
	The TOE must provide the following specific security functionality to the Smartcard Embedded Software:	
	 Rivest-Shamir-Adleman Cryptography (RSA) Elliptic Curve Cryptography (EC) Hash Value Computation (SHA) DRBG Random Number Generation (DRBG) 	

Note 5:

The cryptographic libraries RCL, HCL, RSA and EC are delivery options. Therefore the TOE may come with free combinations of or even without these libraries. In the case of coming without one or any combination of the cryptographic libraries RCL, HCL, RSA and EC, the TOE does not provide the Additional Specific Security Functionality Rivest-Shamir-Adleman Cryptography (RSA) and/or Elliptic Curve Cryptography (EC) and/or Hash Value Computation (SHA) and/or DRBG Random Number Generation (DRBG). End of note.

Note 6:

This TOE can come with both crypto coprocessors accessible, or with a blocked SCP, or with a blocked Crypto2304T, or with both cryptographic coprocessors blocked. The blocking depends on the customer demands prior to the production of the hardware. In case the SCP is blocked, no AES and DES computation supported by hardware is possible. In case the Crypto2304T is blocked, no RSA and EC computation supported by hardware is possible. No accessibility of the deselected cryptographic coprocessor is without impact on any other security policy of the TOE; it is exactly equivalent to the situation where the user decides just not to use the cryptographic coprocessors. End of note.

The TOE shall provide "Area based Memory Access Control (O.Mem-Access)" as specified below.

O.Mem Access	Area based Memory Access Control
	The TOE must provide the Smartcard Embedded Software with the capability to define restricted access memory areas. The TOE must then enforce the partitioning of such memory areas so that access of software to memory areas and privilege levels is controlled as required, for example, in a multiapplication environment.

The additional functionality of a Loader as defind in the PP [1], section 7.3 requires to address the following objective, as defined in the document "PP0084: Interpretation" [PP84].

The TOE shall provide "Protection of the confidentiality of the TSF (O.Prot_TSF_Confidentiality)" as specified below:



Security objectives (ASE_OBJ)

O.Prot_TSF_Confidentiality	Protection of the confidentiality of the TSF The TOE must provide protection against disclosure of confidential
	operations of the Security IC (loader, memory management unit,) through the use of a dedicated code loaded on open samples.

If the HCL is ordered the TOE shall provide integrity check computation services as defind below:

O.Data_IntegrityService User data integrity service The Hash Cryprographic Library HCL provides hash digit computation upon provided user data.	O.Data_IntegrityService	The Hash Cryprographic Library HCL provides hash digit computation
---	-------------------------	--

Additional objectives due to TOE specific functions and augmentation

O.Add-Functions	Additional specific security functionality
O.Mem-Access	Area based Memory Access Control
O.Prot_TSF_Confidentiality	Protection of the confidentiality of the TSF
O.Data_IntegrityService	User data integrity service

4.2 Security Objectives from PP for development and environment

The security objectives for the security IC embedded software development environment and the operational environment are defined in PP [1] section 4.2, 4.3, 7.2.1 and 7.3.

The operational environment of the TOE shall provide "Limitation of capability and blocking the Loader (OE.Lim_Block_Loader)", "External entities authenticating of the TOE (OE.TOE_Auth)" and "Secure communication and usage of the Loader (OE.Loader_Usage)" as specified below:

OE.Lim_Block_Loader	Limitation of capability and blocking the Loader	
	The Composite Product Manufacturer will protect the Loader functionality against misuse, limit the capability of the Loader and terminate irreversibly the Loader after intended usage of the Loader.	

OE.TOE_Auth	External entities authenticating of the TOE

PUBLIC Security Target Lite

Common Criteria EAL6 augmented / EAL6+



Security objectives (ASE_OBJ)

The operational environment shall support the authentication verification mechanism and know authentication reference data of the TOE.	f
--	---

OE.Loader_Usage	Secure communication and usage of the Loader
	The authorized user must support the trusted communication with the TOE by confidentiality protection and authenticity proof of the data to be loaded and fulfilling the access conditions required by the Loader.

Note 7:

The objectives OE.Lim_Block_Loader, OE.TOE_Auth and OE.Loader_Usage for the development and operation environment apply only at TOE products coming with activated Flash Loader enabled for user data download by the user. In other cases the Flash Loader is not available anymore and the user data download is completed. Depending on the capabilities of the user software this objective may then reoccur as subject of the composite TOE.

End of note.

4.3 Security Objectives for the environment

OE.Resp-Appl	Treatment of User data of the Composite TOE
	Please refer to chapter 4.3.1 for clarification

The table below lists the security objectives.

Security Objectives for the Environment according the PP [1]

Phase 1	OE.Resp-Appl	Treatment of User data of the Composite TOE
Phase 5 – 6 optional Phase 4	OE.Process-Sec-IC	Protection during composite product manufacturing
	OE.Lim_Block_Loader (1)	Limitation of capability and blocking the loader.
Phase 5 – 6 optional Phase 4	OE.TOE_Auth (1)	Authentication to external entities
	OE.Loader_Usage (1)	Secure communication and usage of the Loader

⁽¹⁾ These objectives are only valid if the TOE is delivered with active Flash Loader.



Security objectives (ASE_OBJ)

4.3.1 Clarification of "Treatment of User Data (OE.Resp-Appl)"

Regarding the cryptographic services this objective of the environment has to be clarified. By definition cipher or plain text data and cryptographic keys are user data of the Composite TOE. The Smartcard Embedded Software shall treat these data appropriately, use only proper secret keys (chosen from a large key space) as input for the cryptographic function of the TOE and use keys and functions appropriately in order to ensure the strength of cryptographic operation.

This means that keys are treated as confidential as soon as they are generated. The keys must be unique with a very high probability, as well as cryptographically strong. For example, it must be ensured that it is beyond practicality to derive the private key from a public key if asymmetric algorithms are used. If keys are imported into the TOE and/or derived from other keys, quality and confidentiality must be maintained. This implies that appropriate key management has to be realized in the environment.

Regarding the memory, software and firmware protection and the SFR and peripheral access rights handling these objectives of the environment has to be clarified. The treatment of user data of the Composite TOE is also required when a multi-application operating system is implemented as part of the Smartcard Embedded Software on the TOE. In this case the multi-application operating system should not disclose security relevant user data of one application to another application when it is processed or stored on the TOE.

4.3.2 Clarification of "Protection during Composite product manufacturing (OE.Process-Sec-IC)"

The protection during packaging, finishing and personalization includes also the personalization process (Flash Loader) and the personalization data (TOE software components) during Phase 4, Phase 5 and Phase 6.



Security objectives (ASE_OBJ)

4.4 Security Objectives Rationale

The security objectives rationale of the TOE are defined and described in PP [1] sections 4.4. The rationale regarding the objectives of the PP packages is defined and described in PP [1], section 7.2, 7.3.1, 7.3.2, 7.4.1 and 7.4.2. In the following description a rationale is provided for the organizational security policies, threats and assumptions, which are introduced in this Security Target.

Security Objective Rationale

Assumption, Threat or Organizational Security Policy	Security Objective
P.Add-Functions	O.Add-Functions O.Data_IntegrityService
A.Key-Function	OE.Resp-Appl
T.Mem-Access	O.Mem-Access
T.Open_Samples_Diffusion	O.Prot_TSF_Confidentiality O.Leak-Inherent O.Leak-Forced

P.Add-Functions

The justification related to the security objective "Additional Specific Security Functionality (O.Add-Functions)" is as follows: Since O.Add-Functions requires the TOE to implement exactly the same specific security functionality as required by P.Add-Functions; the organizational security policy is covered by the objective.

Nevertheless the security objectives O.Leak-Inherent, O.Phys-Probing, O.Malfunction, O.Phys-Manipulation and O.Leak-Forced define how to implement the specific security functionality required by P.Add-Functions. (Note that these objectives support that the specific security functionality is provided in a secure way as expected from P.Add-Functions). Especially O.Leak-Inherent and O.Leak-Forced refer to the protection of confidential data (User data of the Composite TOE or TSF data) in general. User data of the Composite TOE are also processed by the specific security functionality required by P.Add-Functions.

The policy P.Add functions includes the function secure Hash Crypto Library (HCL) and implements the objective O.Data_IntegrityService. The HCL computes in a secure way a hash digest over the data provided by the user to the HCL. The computation of the hash digest preserves the confidentiality and integrity of the data provided.

A.Key-Function

Compared to the PP [1] a further clarification has been made for the security objective "Treatment of user data of the Composite TOE (OE.Resp-Appl)": By definition cipher or plain text data and cryptographic keys are user data of the Composite TOE. So, the Smartcard Embedded Software will protect such data if required and use keys and functions appropriately in order to ensure the strength of cryptographic operation. Quality and confidentiality must be maintained for keys that are imported and/or derived from other keys. This implies that appropriate key management has to be realized in the environment. That is expressed by the assumption A.Key-Function which is covered from OE.Resp-Appl. These measures make sure that the assumption A.Resp-Appl is still covered by the security objective OE.Resp-Appl although additional functions are being supported according to P.Add-Functions.

T.Mem-Access

PUBLIC Security Target Lite Common Criteria EAL6 augmented / EAL6+



Security objectives (ASE_OBJ)

Compared to the PP [1] an enhancement regarding memory area protection has been established. The clear definition of privilege levels for operated software establishes the clear separation of different restricted memory areas for running the firmware, downloading and/or running the operating system and to establish a clear separation between different applications. Nevertheless, it is also possible to define a shared memory section where separated applications may exchange defined data. The privilege levels clearly define by using a hierarchical model the access right from one level to the other. These measures ensure that the threat T.Mem-Access is clearly covered by the security objective O.Mem-Access.

T.Open_Samples_Diffusion

The justification related to the threat "Diffusion of open Samples" (T.Open_Samples_diffusion) is as follows: Since T.Open_Samples_diffusion that the TOE resist usage of open samples, is covered exactly by the objective "Protection of the confidentiality of the TSF" (O.Prot_TSF_Confidentiality), which provides protection against disclosure of confidential operations through the use of the dedicated code loaded on open samples, and the objectice "Protection against Inherent Information Leakage" (O.Leak-Inherent), which protects confidential data against disclosure by the TOE, and the objective "Protection against Forced Information Leakage" (O.Leak-Forced), which protects the confidential data against leackge forced by malfunctions and physical manipulation by the TOE.



Extended Component Definition (ASE_ECD)

5 Extended Component Definition (ASE_ECD)

There are following extended components defined and described for the TOE:

- the family FCS_RNG at the class FCS Cryptographic Support
- the family FMT_LIM at the class FMT Security Management
- the family FAU_SAS at the class FAU Security Audit
- the family FDP_SDC at the class FDP User Data Protection
- the component FPT_TST.2 at the class FPT Protection of the TSF
- the family FIA_API at the class FIA Identification and Authentication

The extended components FCS_RNG, FMT_LIM, FAU_SAS and FDP_SDC are defined and described in PP [1] section 5, the extended component FIA_API is defined and described in PP [1] section 7.2. The extended component FPT_TST.2 is defined in the following.

5.1 Component "Subset TOE security testing (FPT_TST.2)"

The security is strongly dependent on the correct operation of the security functions. Therefore, the TOE shall support that particular security functions or mechanisms are tested in the operational phase (Phase 7). The tests can be initiated by the Smartcard Embedded Software and/or by the TOE or is done automatically and continuously.

Part 2 of the Common Criteria [3] provides the security functional component "TSF testing (FPT_TST.1)". The component FPT_TST.1 provides the ability to test the TSF's correct operation.

For the user it is important to know which security functions or mechanisms can be tested. The functional component FPT_TST.1 does not mandate to explicitly specify the security functions being tested. In addition, FPT_TST.1 requires verification of the integrity of TSF data and of the stored TSF executable code which might violate the security policy. Therefore, the functional component "Subset TOE security testing (FPT_TST.2)" of the family TSF self-test has been newly created. This component allows that particular parts of the security mechanisms and functions provided by the TOE are tested.

5.2 Definition of FPT_TST.2

The functional component "Subset TOE security testing (FPT_TST.2)" has been newly created (Common Criteria Part 2 extended [3]). This component allows that particular parts of the security mechanisms and functions provided by the TOE can be tested after TOE Delivery or are tested automatically and continuously during normal operation transparent for the user.

This security functional component is used instead of the functional component FPT_TST.1 from Common Criteria Part 2 [3]. For the user it is important to know which security functions or mechanisms can be tested. The functional component FPT_TST.1 does not mandate to explicitly specify the security functions being tested. In addition, FPT_TST.1 requires verifying the integrity of TSF data and stored TSF executable code which might violate the security policy.

The functional component "Subset TOE testing (FPT_TST.2)" is specified as follows (Common Criteria Part 2 extended [3]).

5.2.1 TSF self-test (FPT_TST)

Security Target Lite

Common Criteria EAL6 augmented / EAL6+



Extended Component Definition (ASE_ECD)

The Family Behavior is defined in [3] section 15.14 (442, 443).

Component levelling

FPT_TST TSF Self Test

2

FPT_TST.1: The component FPT_TST.1 is defined in [3] section 15.14 (444, 445, 446).

FPT_TST.2: Subset TOE security testing, provides the ability to test the correct operation of particular security functions or mechanisms. These tests may be performed at start-up, periodically, at the request of the authorized user, or when other

Management FPT_TST.2

The following actions could be considered for the management functions in

FMT:

Management of the conditions under which subset TSF self-testing occurs, such

conditions are met. It also provides the ability to verify the integrity of TSF data

as during initial start-up, regular interval or under specified conditions

Management of the time of the interval appropriate.

Audit: FPT_TST.2 There are no auditable events foreseen.

and executable code.

FPT_TST.2 Subset TOE testing

Hierarchical to: No other components.

Dependencies: No dependencies.

FPT_TST.2.1: The TSF shall provide a suite of self-test features [selection: during initial start-

up, periodically during normal operation, at the request of the authorized user, and/or at the conditions [assignment: conditions under which self-test should occur]] to demonstrate the correct operation of [assignment: functions and/or

mechanisms].



Security Requirements (ASE_REQ)

6 Security Requirements (ASE_REQ)

For this section the PP [1] section 6 can be applied completely.

6.1 TOE Security Functional Requirements

The security functional requirements (SFR) for the TOE are defined and described in the PP [1] section 6.1, 7.2, 7.3, 7.4.1, 7.4.2 and in the following description.

Following table provides an overview of the functional security requirements of the TOE, marks the source it is taken from and wether it is defined (completely done in source), refined (refinement done in source) or augmented (augmentation done in ST).

The refinements are also valid for this ST.

In the following table the abbreviation PP stands for Protection Profile and CCx for the related Common Criteria part which is indicated by the "x".

Security functional requirements defined / refined / augmented by source

Security Functional Requirement	Description	Source	Defined in Source refined in ST / completed in ST / augmented in ST/ extended in ST
FDP_ACC.1	"Subset access control"	CCP2 [3]	augmented
FDP_ACF.1	Security attribute based access control	CCP2 [3]	augmented
FRU_FLT.2	"Limited fault tolerance"	PP [1]	defined
FPT_FLS.1	"Failure with preservation of secure state"	PP [1]	defined
FMT_LIM.1	"Limited capabilities"	PP [1]	defined
FMT_LIM.2	"Limited availability"	PP [1]	defined
FAU_SAS.1	"Audit storage"	PP [1]	completed
FDP_SDC.1	"Stored data confidentiality"	PP [1]	completed
FDP_SDI.2	"Stored data integrity monitoring and action"	PP [1]	completed
FPT_PHP.3	"Resistance to physical attack"	PP [1]	defined
FDP_ITT.1	"Basic internal transfer protection"	PP [1]	defined
FPT_ITT.1	"Basic internal TSF data transfer protection	PP [1]	defined
FDP_IFC.1	"Subset information flow control"	PP [1]	defined
FCS_RNG.1/TRNG	"Generation of Random Numbers – TRNG"	PP [1]	completed
FCS_RNG.1/HPRG	"Generation of Random Numbers – HPRG"	PP [1]	completed
FCS_RNG.1/DRNG	"Generation of Random Numbers – DRNG"	PP [1]	completed
FCS_RNG.1/KSG	"Generation of Random Numbers – KSG"	PP [1]	completed
FCS_RNG.1/DRBG	"Generation of Random Numbers – DRBG"	PP [1]	completed
FMT_LIM.1/Loader	"Limited Capabilities"	PP [1]	completed
FMT_LIM.2/Loader	"Limited Availability – Loader"	PP [1]	completed

PUBLIC Security Target Lite Common Criteria EAL6 augmented / EAL6+



Security Requirements (ASE_REQ)

Security Functional Requirement	Description	Source	Defined in Source refined in ST / completed in ST / augmented in ST/ extended in ST
FIA_API.1	"Authentication Proof of Identity"	PP [1]	completed
FTP_ITC.1	"Inter-TSF trusted channel"	PP [1]	completed
FDP_UCT.1	"Basic data exchange confidentiality"	PP [1]	defined
FDP_UIT.1	"Data exchange integrity"	PP [1]	defined
FDP_ACC.1/Loader	"Subset access control – Loader"	PP [1]	completed
FDP_ACF.1/Loader	"Security attribute based access control – Loader"	PP [1]	completed
FCS_COP.1/TDES	"Cryptographic operation – TDES"	PP [1]	refined/completed
FCS_COP.1/TDSCL	"Cryptographic operation – TDESSCL"	PP [1]	refined/completed
FCS_COP.1/AES	"Cryptographic operation – AES"	PP [1]	refined/completed
FCS_COP.1/AESCL	"Cryptographic operation – AES-SCL"	PP [1]	refined/completed
FCS_COP.1/RSA-1	"Cryptographic operation – RSA-1"	CCP2 [3]	augmented
FCS_COP.1/RSA-2	"Cryptographic operation – RSA-2"	CCP2 [3]	augmented
FCS_COP.1/ECDSA-1	"Cryptographic operation – ECDSA-1"	CCP2 [3]	augmented
FCS_COP.1/ECDSA-2	"Cryptographic operation – ECDSA-2"	CCP2 [3]	augmented
FCS_COP.1/ECDH-1	"Cryptographic operation – ECDH-1"	CCP2 [3]	augmented
FCS_COP.1/ECDH-2	"Cryptographic operation – ECDH-2"	CCP2 [3]	augmented
FCS_COP.1/HCL	"Cryptographic operation – Hash digest"	CCP2 [3]	augmented
FCS_CKM.1/RSA-1	"Cryptographic key generation – RSA-1"	CCP2 [3]	augmented
FCS_CKM.1/RSA-2	"Cryptographic key generation – RSA-2"	CCP2 [3]	augmented
FCS_CKM.1/EC-1	"Cryptographic key generation –EC-1"	CCP2 [3]	augmented
FCS_CKM.1/EC-2	"Cryptographic key generation –EC-2"	CCP2 [3]	augmented
FCS_CKM.4/TDES	"Cryptographic key destruction – TDES"	PP [1]	completed
FCS_CKM.4/AES	"Cryptographic key destruction – AES"	PP [1]	completed
FMT_MSA.1	"Management of security attributes"	CCP2 [3]	augmented
FMT_MSA.3	"Static attribute initialization"	CCP2 [3]	augmented
FMT_SMF.1	"Specification of Management functions "	CCP2 [3]	augmented
FPT_TST.2	"TOE security testing"	CCP2 [3]	extended

All assignments and selections of the security functional requirements of the TOE are done in PP [1] and in the following description.

Notes:

Security Target Lite

Common Criteria EAL6 augmented / EAL6+

Security Requirements (ASE_REQ)



- The security functional requirements FCS_COP.1/RSA-1, FCS_COP.1/RSA-2, FCS_CKM.1/RSA-1 and FCS_CKM.1/RSA-2 apply only if the corresponding Asymmetric Crypto Library RSA2048/4096 is part of the TOE.
- The security functional requirements FCS_COP.1/ECDSA-1, FCS_COP.1/ECDSA-2, FCS_COP.1/ECDH-1, FCS_COP.1/ECDH-2, FCS_CKM.1/EC-1 and FCS_CKM.1/EC-2 apply only if the corresponding Asymmetric Crypto Library EC is part of the TOE.
- The security functional requirements FCS_COP.1/TDSCL and FCS_COP.1/AESCL apply only if the corresponding Symmetric Crypto Library SCL is part of the TOE.
- The security functional requirements FCS_COP.1/HCL apply only if the corresponding Hash Crypto Library HCL is part of the TOE.
- The security functional requirements FCS_RNG.1/DRBG apply only if the corresponding Random Crypto Library RCL is part of the TOE.
- The security functional requirements FIA_API.1, FTP_ITC.1, FDP_UCT.1, FDP_UIT.1, FDP_ACC.1/Loader and FDP_ACF.1/Loader applying only at TOE products coming with activated Flash Loader enabled for user data download. In other cases the Flash Loader is not available anymore and the user data download is completed. Depending on the capabilities of the user software these security functional requirements may then reoccur as subject of the composite TOE.

6.1.1 Extended Components FCS_RNG.1 and FAU_SAS.1

6.1.1.1 FCS_RNG Generation of random numbers

To define the IT security functional requirements of the TOE an additional family (FCS_RNG) of the Class FCS (cryptographic support) is defined in the PP [1]. This family describes the functional requirements for random number generation used for cryptographic purposes.

Please note that the national regulation are outlined in PP [1] section 7.5.1 and in AIS31 and AIS20 [6]. These regulations apply for this TOE.

Note 8:

The functional requirements FCS_RNG.1/TRNG, FCS_RNG.1/HPRG, FCS_RNG.1/DRNG, FCS_RNG.1/KSG, FCS_RNG.1/DRBG, are iterations of the FCS_RNG.1 defined in the Protection Profile [1] according to "Anwendungshinweise und Interpretationen zum Schema (AIS)" respectively "A proposal for: Functionality classes for random number generators" [6].

In the case the TOE coming without the Random Crypto Library (RCL) the TOE does not provide the functional requirement FCS_RNG.1/DRBG. End of note.

Note 9:

The Hybrid Physical Random Number Generator (hybrd PTRNG) implements total failure testing of the random source data and a continuous random number generator test according to:

National Institute of Standards and Technology, Security Requirements for Cryptographic Modules, Federal Information Processing Standards Publication (FIPS) 140-2, 2002-03-12 section 4.9.2. End of note.

Together with the guidelines in [23] the hybrid PTRNG of this TOE provides random numbers conformant to several quality metrics as defined in [6]. Depending on the user configuration the TOE provide the according random number quality. For each addressed quality metric of [6] the definitions are made in the following:

PUBLIC
Security Target Lite
Common Criteria EAL6 augmented / EAL6+



Security Requirements (ASE_REQ)



Security Requirements (ASE_REQ)

6.1.1.2 True Random Number Generation, meeting [6] PTG.2

FCS_RNG.1/TRNG	Random Number Generation
Hierarchical to:	No other components
Dependencies:	No dependencies
FCS_RNG.1/TRNG	Random numbers generation Class PTG.2 according to [6]
FCS_RNG.1.1/TRNG	The TSF shall provide a <u>physical</u> random number generator that implements:
PTG.2.1	A total failure test detects a total failure of entropy source immediately when the RNG has started. When a total failure is detected, no random numbers will be output.
PTG.2.2	If a total failure of the entropy source occurs while the RNG is being operated, the RNG prevents the output of any internal random number that depends on some raw random numbers that have been generated after the total failure of the entropy source.
PTG.2.3	The online test shall detect non-tolerable statistical defects of the raw random number sequence (i) immediately when the RNG has started, and (ii) while the RNG is being operated. The TSF must not output any random numbers before the power-up online test has finished successfully or when a defect has been detected.
PTG.2.4	The online test procedure shall be effective to detect non-tolerable weaknesses of the random numbers soon.
PTG.2.5	The online test procedure checks the quality of the raw random number sequence. It is triggered continuously. The online test is suitable for detecting non-tolerable statistical defects of the statistical properties of the raw random numbers within an acceptable period of time.
FCS_RNG.1.2/TRNG	The TSF shall provide <u>numbers in the format 8- or 16-bit</u> that meet
PTG.2.6	Test procedure A, as defined in [6] does not distinguish the internal random numbers from output sequences of an ideal RNG.
PTG.2.7	The average Shannon entropy per internal random bit exceeds 0.997.



Security Requirements (ASE_REQ)

6.1.1.3 Hybrid Random Number Generation, meeting [6] PTG.3

FCS_RNG.1/HPRG	Random Number Generation
Hierarchical to:	No other components
Dependencies:	No dependencies
FCS_RNG.1/HPRG	Random numbers generation Class PTG.3 according to [6]
FCS_RNG.1.1/HPRG	The TSF shall provide a <u>hybrid physical</u> random number generator that implements:
PTG.3.1	A total failure test detects a total failure of entropy source immediately when the RNG has started. When a total failure has been detected no random numbers will be output.
PTG.3.2	If a total failure of the entropy source occurs while the RNG is being operated, the RNG prevents the output of any internal random number that depends on some raw random numbers that have been generated after the total failure of the entropy source.
PTG.3.3	The online test shall detect non-tolerable statistical defects of the raw random number sequence (i) immediately when the RNG has started, and (ii) while the RNG is being operated. The TSF must not output any random numbers before the power-up online test and the seeding of the DRG.3 post-processing algorithm have been finished successfully or when a defect has been detected.
PTG.3.4	The online test procedure shall be effective to detect non-tolerable weaknesses of the random numbers soon.
PTG.3.5	The online test procedure checks the raw random number sequence. It is triggered continuously. The online test is suitable for detecting non-tolerable statistical defects of the statistical properties of the raw random numbers within an acceptable period of time.
PTG.3.6	The algorithmic post-processing algorithm belongs to Class DRG.3 with cryptographic state transition function and cryptographic output function, and the output data rate of the post-rocessing algorithm shall not exceed its input data rate.
FCS_RNG.1.2/HPRG	The TSF shall provide <u>numbers in the format 8- or 16-bit</u> that meet
PTG.3.7	Statistical test suites cannot practically distinguish the internal random numbers from output sequences of an ideal RNG. The internal random numbers must pass test procedure A.
PTG.3.8	The internal random numbers shall use PTRNG of class PTG.2 as random source for the post-processing.

PUBLIC Security Target Lite

Common Criteria EAL6 augmented / EAL6+

Security Requirements (ASE_REQ)



The algorithmic post-processing algorithm belongs to Class DRG.3 with cryptographic state transition function and cryptographic output function, and the output data rate of the post-processing algorithm shall not exceed its input data rate. End of note.

Note to PTG.3.8:

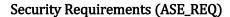
The internal random numbers produced by the employed PTG.2-conform PTRNG are adaptively compressed raw bits, where the compression rate is controlled by a so-called entropy estimator. The concept ensures that the random numbers provided by the PTRNG have high entropy, i.e., each delivered random byte will have more the 7.976 bit of entropy. In addition, the PTRNG produced random numbers have been tested against test procedures A and B under varying environment conditions conditions. End of note.

6.1.1.4 Deterministic Random Number Generation, meeting [6] DRG.3

FCS_RNG.1/DRNG	Random Number Generation
Hierarchical to:	No other components
Dependencies:	No dependencies
FCS_RNG.1/DRNG	Random numbers generation Class DRG.3 according to [6]
FCS_RNG.1.1/DRNG	The TSF shall provide a <u>deterministic</u> random number generator that implements:
DRG.3.1	If initialized with a random seed using a PTRNG of class PTG.2 as random source the internal state of the RNG shall have at least 100 bit of entropy.
DRG.3.2	The RNG provides forward secrecy.
DRG.3.3	The RNG provides backward secrecy even if the current internal state is known.
FCS_RNG.1.2/DRNG	The TSF shall provide random numbers that meet:
DRG.3.4	The RNG, initialized with a random seed, where the seed has at least 100 bit of entropy and is derived by a PTG.2 certified PTRNG. The RNG generates output for which any consecutive 2^{34} bits strings of bit length 128 are mutually different with a probability that is greater than $1-2^{(-16)}$.

PUBLIC Security Target Lite

Common Criteria EAL6 augmented / EAL6+





DRG.3.5 Statistical test suites cannot practically distinguish the random numbers from the output sequences of an ideal RNG. The random numbers must pass test procedure A and the U.S. National Institute of Standards and Technologiy (NIST) test suite for RNGs used for cryptographic purposes [S17] containing following

<u>16 tests:</u>

Frequency (Monobit) Test, Frequency Test within a Block, Runs Tests, Test for the Longest-Run-of-Ones in a Block, Binary Matrix Rank Test, Discrete Fourier Transform (Spectral) Test, Non-overlpping (Aperiodic) Template Matching Test, Overlapping (Periodic) Template Matching Test, Maurer's "Universal Statistical" Test, Liner Complexity Test, Serial Test, Approximate Entropy Test, Cumulative Sums (Cusums) Test, Random Excursions Test and Random Excursions Variant Test.

Note to DRG.3.1:

Furthermore, the length of the internal state shall have at least 200 bit. (For the DRG.3 under consideration, the internal state has 351 bit.). The seed is provided by a certified PTG.2 physical TRNG with guaranteed 7,976 bit of entropy per byte.

End of note.

6.1.1.5 Deterministic Random Number Generation meeting [6] DRG.2

This additional operation mode is named Key Stream Generation (KSG), which is a stream cipher generation. It is conformant to DRG.2 and implements therefore forward and additional backward secrecy.

FCS_RNG.1/KSG **Random Number Generation** Hierarchical to: No other components Dependencies: No dependencies FCS_RNG.1/KSG Random numbers generation Class DRG.2 according to [6] FCS RNG.1.1/KSG The TSF shall provide a <u>deterministic</u> random number generator that implements: If initialized with a random seed using a PTRNG of class PTG.2 as random source, the applied seed shall have at least 100 bits of entropy, the internal state of the RNG shall have at least the size of 200 bit - in this case the size of the internal state amounts to 351 bit, has the work factor for breaking the algorithm of 2^{127} due to the restriction on the maximum amount of keystream computed from a given seed, require guess work amounts to 2127 as well. DRG.2.2 The RNG provides forward secrecy.

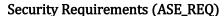
The TSF shall provide random numbers that meet:

DRG.2.3 The RNG provides backward secrecy.

FCS_RNG.1.2/KSG

Security Target Lite

Common Criteria EAL6 augmented / EAL6+





DRG.2.4	The RNG, initialized with a random seed of length at least 100 bit delivered by an PTRNG of the class PTG.2, generates output for which any consecutive 2^{34} strings
	of the length 128 bits are mutually different with probability greater than 1-2 $^{(-16)}$.
DRG.2.5	Statistical test suites cannot practically distinguish the random numbers from the output sequences of an ideal RNG. The random numbers must pass test procedure A.

Note to DRG.2.2:

A linear complexity of the keystream of Achterbahn-128 that is lower bounded by 2^{98} (see Theorem 1 on page 27 in B. Gammel, R. Göttfert, O. Kniffler: Achterbahn-128/80, eSTREAM submission, June 2006). As a consequence an attacker needs to know at least 2 x $2^{98} = 2^{99}$ consecutive random bits in order to determine future random bits.

A correlation attack requires $2^{48.54}$ key stream bits along with a time complexity greater than 2119. (See R. Göttfert and B. Gammel: On the frame length of Achterbahn-128/80, Proceedings of the 2007 IEEE Information Theory Workshop on Information Theory for Wireless Networks, pp. 1-5, IEEE, 2007.) To prevent such an attack, the generator produces at most 2^{40} random bytes (= 2^{43} random bits) for a given seed. Thus the required $2^{48.54}$ random bits are not available. Therefore, the property of forward secrecy is fulfilled.

End of note.

Note to DRG.2.3:

For a correlation attack knowledge of at least 2^{48} consecutive present or future random bits is required. Then, with a working factor of 2^{119} operations, the internal state can be computed. However, such an attack is not possible since the data complexity of the attack is $2^{48.54}$ and most of 2^{43} random bits are generated by the generator for each seed. Thus, the generator provides backward secrecy. End of note.

Note to DRG.2.5:

The random numbers have been shown to fulfill all statistical tests of [6], Test Procedure A. The random numbers are in the format 8- or 16-bit.

End of note.

6.1.1.6 DRBG Random Number Generation meeting [6] DRG.3

FCS_RNG.1/DRBG Random Number Generation

Hierarchical to: No other components

Dependencies: No dependencies

FCS_RNG.1/DRBG Random numbers generation Class DRG.3 according to [6]

FCS_RNG.1.1/DRBG The TSF shall provide a deterministic random number generator that

implements:

Security Target Lite

Common Criteria EAL6 augmented / EAL6+



Security Requirements (ASE_REQ)

DRG.3.1	If initialized with a random seed using a PTRNG of class PTG.2 as random source, the internal state of the RNG shall have at least 100 bit of entropy and implements: NIST SP 800-90Ar1 CTR DRBG. [S26].
DRG.3.2	The RNG provides forward secrecy.
DRG.3.3	The RNG provides backward secrecy even if the current internal state is known.
FCS_RNG.1.2/DRBG	The TSF shall provide <u>random numbers</u> that meet:
DRG.3.4	The RNG, initialized with a random seed, during every startup and after 2 ³¹ requests, of minimal 128 bits using a PTRNG of class PTG.2, generates output for which more than 2 ³⁴ strings of bit length 128 are mutually different with probability w>1-2 ⁻¹⁶ .
DRG.3.5	Statistical test suites cannot practically distinguish the random numbers from the output sequences of an ideal RNG. The random numbers must pass test procedure A.

Note 10:

The TOE can be delivered with the optional Random Crypto Library (RCL). If the optional RCL is not available then the FCS_RNG.1/DRBG is not applicable. End of note.

6.1.1.7 FAU_SAS

During testing at the end of Phase 3 before TOE Delivery, the TOE shall be able to store some data (for instance about the production history or identification data of the individual die or other data to be used after delivery). Therefore, the security functional component Audit storage (FAU_SAS.1) has been added and is described in the PP [1].

The TOE shall meet the requirement "Audit storage (FAU_SAS.1)" as specified below:

FAU_SAS.1	Audit Storage
Hierarchical to:	No dependencies
Dependencies:	No dependencies.
FAU_SAS.1.1	The TSF shall provide <u>the test process before TOE Delivery</u> with the capability to store <u>the Identification Data (GCIM) of the Security IC Embedded Software</u> in the <u>access protected and not changeable configuration page area of the SOLID FLASH™ NVM.</u>

Common Criteria EAL6 augmented / EAL6+

Security Requirements (ASE_REQ)



6.1.2 **Subset of TOE testing**

The security is strongly dependent on the correct operation of the security functions. Therefore, the TOE shall support that particular security functions or mechanisms are tested in the operational phase (Phase 7). The tests can be initiated by the Smartcard Embedded Software and/or by the TOE.

The TOE shall meet the requirement "Subset TOE testing (FPT TST.2)" as specified below (Common Criteria Part 2 extended [3]).

FPT_TST.2 **Subset TOE testing**

Hierarchical to: No other components.

Dependencies: No dependencies.

FPT_TST.2.1 The TSF shall provide a suite of self-test features at the request of the authorized

user to demonstrate the correct operation of the alarm lines and/or following

environmental sensor mechanisms:

Temperature sensor alarm

Internal Frequency Sensor alarm

Backside light detection alarm

Voltage sensor alarm

Watch Dog Timer related alarm

Software triggered alarm

6.1.3 Memory access control

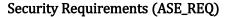
Usage of multiple applications in one Smartcard often requires code and data separation in order to prevent that one application can access code and/or data of another application. For this reason the TOE provides area based Memory Access Control. The underlying memory protection unit (MPU) is documented in section 4 in the "32-bit Security Controller - V07 Hardware Reference Manual" [7].

The security service being provided is described in the Security Function Policy (SFP) **Memory Access** Control Policy. The security functional requirement "Subset access control (FDP_ACC.1)" requires that this policy is in place and defines the scope were it applies. The security functional requirement "Security attribute based access control (FDP_ACF.1)" defines security attribute usage and characteristics of policies. It describes the rules for the function that implements the Security Function Policy (SFP) as identified in FDP ACC.1. The decision whether an access is permitted or not is taken based upon attributes allocated to the software. The Smartcard Embedded Software defines the attributes and memory areas. The corresponding permission control information is evaluated "on-the-fly" by the hardware so that access is granted/effective or denied/inoperable.

The security functional requirement "Static attribute initialization (FMT_MSA.3)" ensures that the default values of security attributes are appropriately either permissive or restrictive in nature. Alternative values can be specified by any subject provided that the **Memory Access Control Policy** allows that. This is described by the security functional requirement "Management of security attributes (FMT_MSA.1)". The attributes are determined during TOE manufacturing (FMT MSA.3) or set at run-time (FMT MSA.1).

Security Target Lite

Common Criteria EAL6 augmented / EAL6+





From TOE's point of view the different roles in the Smartcard Embedded Software can be distinguished according to the memory based access control. However the definition of the roles belongs to the user software.

The following Security Function Policy (SFP) **Memory Access Control Policy** is defined for the requirement "Security attribute based access control (FDP_ACF.1)":

Memory Access Control Policy

The TOE shall control operations to objects of software running at the subjects as defined below. Any access is controlled, regardless whether the access is on code or data or a jump on any other level outside the current one.

- Subjects:
 - a) software running at privilege mode
 - b) software running at user mode
- Objects: data including code stored in memories
- Operations: read, write and execute access

The memory model provides two distinct, independent levels separated from each other. These levels are referred to as the privileged mode and the user mode. Up to eight regions can be defined with different access rights, and additionally a privileged default background region exists. The access rights are controlled by the Memory Access Control Policy related to the following rules:

- the privilege mode has access to regions which are defined for user mode access
- the user mode has no access to the regions which are defined for privilege mode access
- overlapping regions, have access to other regions with ascending region priority:
 region 7 = highest priority, region 0 = lowest priority
- enable or disable instruction fetches

access permissions:

Privileged Mode Permissions	User Mode Permissions	Description
No access	No access	All accesses generate a permission fault
Read/write	No access	Privileged mode access only
Read/write	Read only	Writes in user mode generate a permission fault
Read/write	Read/write	Full access
Read only	No access	Privileged mode read only
Read only	Read only	Privileged and user mode read only

The TOE shall meet the requirement "Subset access control (FDP_ACC.1)" as specified below.

FDP_ACC.1	Subset access control		
-----------	-----------------------	--	--

Security Target Lite

Common Criteria EAL6 augmented / EAL6+



Security Requirements (ASE_REQ)

Hierarchical to: No other components.

Dependencies: FDP_ACF.1 Security attribute based access control

FDP_ACC.1.1 The TSF shall enforce the Memory Access Control Policy on all subjects, all objects

and all the operations defined in the Memory Access Control Policy.

The TOE shall meet the requirement "Security attribute based access control (FDP_ACF.1)" as specified below.

FDP_ACF.1 Security attribute based access control

Hierarchical to: No other components.

Dependencies: FDP_ACC.1 Subset access control

FMT_MSA.3 Static attribute initialization

FDP_ACF.1.1 The TSF shall enforce the Memory Access Control Policy to objects based on the

following:

Subject:

- software running at privilege mode

- software running at user mode

Object:

- data including code stored in memories

Attributes:

- the memory area where the access is performed to and the corresponding

permission control information and/or

- the operation to be performed.

FDP_ACF.1.2 The TSF shall enforce the following rules to determine if an operation among

controlled subjects and controlled objects is allowed:

<u>evaluate the corresponding permission control information of the relevant memory</u> range before and during the access so that accesses to be denied cannot be utilized

by the subject attempting to perform the operation.

FDP_ACF.1.3 The TSF shall explicitly authorize access of subjects to objects based on the

following additional rules: none.

FDP_ACF.1.4 The TSF shall explicitly deny access of subjects to objects based on the following

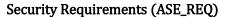
additional rules: none.

The TOE shall meet the requirement "Static attribute initialisation (FMT_MSA.3)" as specified below.

|--|

Security Target Lite

Common Criteria EAL6 augmented / EAL6+



(infineon

Hierarchical to: No other components.

Dependencies: FMT_MSA.1 Management of security attributes

FMT_SMR.1 Security roles

FMT_MSA.3.1 The TSF shall enforce the Memory Access Control Policy to provide well

<u>defined(11)</u> default values for security attributes that are used to enforce the SFP.

FMT_MSA.3.2 The TSF shall allow the subject

- software running at privilege mode (12),

to specify alternative initial values to override the default values when an object or

information is created.

(11) The static definition of the access rules is documented in [7]

(12) The Smartcard Embedded Software is intended to set the memory access control policy

The TOE shall meet the requirement "Management of security attributes (FMT_MSA.1)" as specified below:

FMT_MSA.1 Management of security attributes

Hierarchical to: No other components.

Dependencies: [FDP_ACC.1 Subset access control or

FDP_IFC.1 Subset information flow control]

FMT_SMF.1 Specification of management functions

FMT_SMR.1 Security roles

FMT MSA.1.1 The TSF shall enforce the Memory Access Control Policy to restrict the ability to

<u>change default, modify or delete</u> the security attributes <u>permission control</u>

information to the subject

- software running at privilege mode (12).

The TOE shall meet the requirement "Specification of management functions (FMT_SMF.1)" as specified below:

FMT_SMF.1 Specification of management functions

Hierarchical to: No other components

Dependencies: No dependencies

FMT_SMF.1.1 The TSF shall be capable of performing the following management functions:

the subject

- software running at privilege mode (12)

shall be able to access the configuration registers of the MPU.

6.1.4 Support of Cipher Schemes

The following additional specific security functionality is implemented in the TOE:

Security Target Lite

Common Criteria EAL6 augmented / EAL6+

Security Requirements (ASE_REQ)



FCS_COP.1 Cryptographic operation requires a cryptographic operation to be performed in accordance with a specified algorithm and with a cryptographic key of specified sizes. The specified algorithm and cryptographic key sizes can be based on an assigned standard; dependencies are discussed in section 0.

The following additional specific security functionality is implemented in the TOE:

- Rivest-Shamir-Adleman (RSA)
- Elliptic Curve Cryptography (EC)
- Advanced Encryption Standard (AES)
- Triple Data Encryption Standard (TDES)
- Secure Hash Digest Computation (HCL)

The RSA cryptographic library is offered in two parts: The 2k part of the RSA library can be used for key lengths of up to 2048 + 64 bits and the 4k part of the RSA library can be used for key lengths of up to 4096 + 128 bits.

The additional function of the EC library, providing the primitive elliptic curve operations *ECC add* and *ECC double*, does not add specific security functionality.

Note 11:

In case a user deselects the RSA and/or EC library, the TOE provides basic HW-related routines for RSA and/or EC calculations. For secure library implementations the user has to implement additional countermeasures.

End of note.

Note 12:

This TOE can come with both crypto coprocessors accessible, or with a blocked SCP, or with a blocked Crypto2304T, or with both cryptographic coprocessors blocked. The blocking depends on the customer demands prior to the production of the hardware. In case the SCP is blocked, no AES and DES computation supported by hardware is possible. In case the Crypto2304T is blocked, no RSA and EC computation supported by hardware is possible. No accessibility of the deselected cryptographic coprocessor is without impact on any other security policy of the TOE; it is exactly equivalent to the situation where the user decides just not to use the cryptographic coprocessors. End of note.

6.1.4.1 Preface regarding Security Level related to Cryptography

The strength of the cryptographic algorithms was not rated in the course of the product certification. But cryptographic functionalities with a security level of lower than 100 bits can no longer be regarded as secure without considering the application context. Therefore, for these functions it shall be checked whether the related cryptographic operations are appropriate for the intended system.

Security Target Lite

Common Criteria EAL6 augmented / EAL6+

Security Requirements (ASE_REQ)



6.1.4.2 Triple-DES Operation

The TDES Operation the TOE shall meet the requirement "Cryptographic operation (FCS_COP.1)" and "Cryptographic key destruction" (FCS_CKM.4) as specified below:

FCS_COP.1/TDES Cryptographic operation

Hierarchical to: No other components.

Dependencies: [FDP_ITC.1 Import of user data without security attributes, or

FDP_ITC.2 Import of user data with security attributes, or

FCS_CKM.1 Cryptographic key management] FCS_CKM.4 Cryptographic key destruction.

FCS_COP.1.1/TDES The TSF shall perform encryption and decryption in accordance with a specified

cryptographic algorithm Triple Data Encryption Standard (TDES) in

• the Electronic Codebook Mode (ECB)

• the Cipher Block Chaining Mode (CBC)

• the Cipher Block Chaining Message Authentication Code (CBC-MAC)

• the Cipher Block Chaining Message Authentication Code Encrypt Last Block (CBC-MAC-ELB)

and cryptographic key sizes of 112 bit or 168 bit that meet the following:

National Institute of Standards and Technology (NIST) SP 800-67 Rev. 2
 [S4]

• the ECB, CBC:

National Institute of Standards and Technology (NIST) SP 800-38A [S5]

• the CBC-MAC, CBC-MAC-ELB:

ISO/IEC 9797-1 Mac Algorithm 1 and 2 respectively [S14]

Note 13:

The FCS_COP.1/TDES refers to the direct hardware DES interface of the Symmetric Crypto coprocessor (SCP).

End of note.

FCS_COP.1/TDSCL Cryptographic operation

Hierarchical to: No other components.

Dependencies: [FDP ITC.1 Import of user data without security attributes, or

FDP_ITC.2 Import of user data with security attributes, or

FCS_CKM.1 Cryptographic key management] FCS_CKM.4 Cryptographic key destruction.

FCS_COP.1.1/TDSCL The TSF shall perform encryption and decryption in accordance with a specified

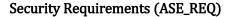
cryptographic algorithm Triple Data Encryption Standard (TDES) in

the Electronic Codebook Mode (ECB)

the Cipher Block Chaining Mode (CBC)

Security Target Lite

Common Criteria EAL6 augmented / EAL6+





- the Counter Mode (CTR)
- the Cipher Feedback Mode (CFB)
- the Cipher-based Message Authentication Code (CMAC)
- the Retail Message Authentication Code (Retail-MAC)
- the Propagating Cipher Block Chaining Mode (PCBC)

and cryptographic key sizes of <u>112 or 168 bit</u> that meet the following:

- National Institute of Standards and Technology (NIST) SP 800-67 Rev. 2
 [S4]
- the ECB, CBC, CTR and CFB: National Institute of Standards and Technology (NIST) SP 800-38A [S5]
- the CMAC:

National Institute of Standards and Technology (NIST) SP 800-38B [S7]

the Retail-MAC:
 ISO/IEC 9797-1:2011 Information technology - Security techniques Message Authentication Codes (MACs) - Part 1:Mechanisms using a block cipher [S14]

• the PCBC:

Bruce Schneier, Applied Cryptography, Second Edition, John Wiley & Sons,1996 [S23]. This standard should be implemented considering the 32-bit Security Controller – V07 Security Guidelines [23] only

Note 14:

The FCS_COP.1/TDSCL refers to the DES interface provided by the Symmetric Crypto Library (SCL). End of note.

FCS_CKM.4/TDES	Cryptographic key destruction – TDES)
----------------	--------------------------------------	---

Hierarchical to: No other components.

Dependencies: [FDP_ITC.1 Import of user data without security attributes, or

FDP ITC.2 Import of user data with security attributes, or

FCS_CKM.1 Cryptographic key generation]

FCS_CKM.4.1/TDES The TSF shall destroy cryptographic keys in accordance with a specified

cryptographic key destruction method overwriting or zeroing that meets

the following: none

Note 15:

The key destruction can be done by overwriting the key register interfaces or by software reset of the SCP which provides immediate zeroing of all SCP key registers.

End of note.

Note 16:

The TOE can be delivered with the SCP accessible or blocked. In case the SCP is blocked, no DES computation supported by hardware is possible and the FCS_COP.1/TDES, FCS_COP.1/TDSCL and FCS_CKM.4/TDES are not applicable.

The TOE can be delivered with the optional Symmetric Cryptographic Library (SCL). If the optional SCL is not available then the FCS_COP.1/TDSCL is not applicable. End of note.

Security Target Lite

Common Criteria EAL6 augmented / EAL6+

Security Requirements (ASE_REQ)



6.1.4.3 AES Operation

The AES Operation the TOE shall meet the requirement "Cryptographic operation (FCS_COP.1)" and "Cryptographic key destruction" (FCS_CKM.4) as specified below:

FCS_COP.1/AES Cryptographic operation

Hierarchical to: No other components.

Dependencies: [FDP_ITC.1 Import of user data without security attributes, or

FDP_ITC.2 Import of user data with security attributes, or

FCS_CKM.1 Cryptographic key generation] FCS_CKM.4 Cryptographic key destruction

FCS_COP.1.1/AES The TSF shall perform <u>decryption</u> and <u>encryption</u> in accordance with a specified

cryptographic algorithm Advanced Encryption Standard (AES) in

• the Electronic Codebook Mode (ECB)

• the Cipher Block Chaining Mode (CBC)

• the Cipher Block Chaining Message Authentication Code (CBC-MAC)

• <u>the Cipher Block Chaining Message Authentication Code Encrypt Last Block (CBC-MAC-ELB)</u>

and cryptographic key sizes of <u>128 bit or 192 bit or 256 bit</u> that meet the following:

• FIPS 197 [S8]

• the ECB, CBC:

National Institute of Standards and Technology (NIST) SP 800-38A [S5]

• the CBC-MAC, CBC-MAC-ELB:

ISO/IEC 9797-1 Mac Algorithm 1 and 2 respectively [S14]

Note 17:

The FCS_COP.1/AES refers to the direct hardware AES interface of the Symmetric Crypto coprocessor (SCP). End of note.

FCS_COP.1/AESCL Cryptographic operation

Hierarchical to: No other components.


Dependencies: [FDP ITC.1 Import of user data without security attributes, or

FDP_ITC.2 Import of user data with security attributes, or

FCS_CKM.1 Cryptographic key generation] FCS_CKM.4 Cryptographic key destruction

Security Target Lite

Common Criteria EAL6 augmented / EAL6+





FCS_COP.1.1/AESCL

The TSF shall perform <u>decryption</u> and <u>encryption</u> in accordance with a specified cryptographic algorithm Advanced Encryption Standard (AES) in

- the Electronic Codebook Mode (ECB)
- the Cipher Block Chaining Mode (CBC)
- the Counter Mode (CTR)
- the Cipher Feedback Mode (CFB)
- the Cipher-based Message Authentication Code (CMAC)
- the Propagating Cipher Block Chaining (PCBC)

and cryptographic key sizes of <u>128 bit or 192 bit or 256 bit</u> that meet the following:

- FIPS 197 [S8]
- the ECB, CBC, CTR and CFB: National Institute of Standards and Technology (NIST) SP 800-38A [S5]
- the CMAC: National Institute of Standards and Technology (NIST) SP 800-38B [S7]
- the PCBC:
 Bruce Schneier, Applied Cryptography, Second Edition, John Wiley &
 Sons,1996 [S23]. This standard should be implemented considering the
 32-bit Security Controller V07 Security Guidelines [23] only

Note 18:

The FCS_COP.1/AESCL refers to the AES interface provided by the Symmetric Cryptographic Library (SCL). End of note.

FCS_CKM.4/AES Cryptographic key destruction

Hierarchical to: No other components.

Dependencies: [FDP ITC.1 Import of user data without security attributes, or

FDP_ITC.2 Import of user data with security attributes, or

FCS_CKM.1 Cryptographic key generation]

FCS_CKM4.1/AES The TSF shall destroy cryptographic keys in accordance with a specified

cryptographic key destruction method overwriting or zeroing that meets the

following: none

Note 19:

The key destruction can be done by overwriting the key register interfaces or by software reset of the SCP which provides immediate zeroing of all SCP key registers.

End of note.

Note 20:

The TOE can be delivered with the SCP accessible or blocked. In case the SCP is blocked, no AES computation supported by hardware is possible and the FCS_COP.1/AES, FCS_COP.1/AESCL and FCS_CKM.4/AES are not applicable.

The TOE can be delivered with the optional Symmetric Cryptographic Library (SCL). If the optional SCL is not available then the FCS_COP.1/AESCL is not applicable. End of note.

Security Target Lite

Common Criteria EAL6 augmented / EAL6+

Security Requirements (ASE_REQ)



6.1.4.4 Rivest-Shamir-Adleman (RSA) operation

The Modular Arithmetic Operation of the TOE shall meet the requirement "Cryptographic operation (FCS_COP.1)" as specified below.

Please consider also the statement of section 6.1.4.1.

FCS_COP.1/RSA-1

Cryptographic operation

or

FCS_COP.1/RSA-2

Hierarchical to:

No other components.

Dependencies:

[FDP_ITC.1 Import of user data without security attributes, or

FDP_ITC.2 Import of user data with security attributes, or

FCS_CKM.1 Cryptographic key generation] FCS_CKM.4 Cryptographic key destruction

FCS_COP.1.1/RSA-1

FCS COP.1.1/RSA-2

or

The TSF shall perform <u>encryption</u>, <u>decryption</u>, <u>signature generation</u> and

<u>signature verification</u> in accordance with a specified cryptographic algorithm <u>Rivest-Shamir-Adleman (RSA)</u> and cryptographic key sizes <u>1024 - 4224</u> bits

that meet the following:

Encryption:

1. According to section 5.1.1 RSAEP in PKCS#1 [S9]:

• Supported for $n < 2^{2048+64}$

2. According to section 8.2.2 IFEP-RSA in IEEE [S10]:

• Supported for $n < 2^{2048 + 64}$

Decryption (with or without CRT):

1. According to section 5.1.2 RSADP in PKCS#1 [S9]

for u = 2, i.e., without any (ri, di, ti), i > 2

5.1.2(2.a) supported for n < $2^{2048+64}$

- 5.1.2(2.b) supported for $p \times q < 2^{4096 + 128}$
- 5.1.2(2.b) (ii)&(v) not applicable due to u = 2

2. According to section 8.2.3 IFDP-RSA in IEEE 1363 [S10]:

- 8.2.1(I) supported for $n < 2^{2048+64}$
- 8.2.1(II) supported for $p \times q < 2^{4096 + 128}$
- 8.2.1(III) not supported

Security Target Lite

Common Criteria EAL6 augmented / EAL6+

Security Requirements (ASE_REQ)



Signature Generation (with or without CRT):

1. According to section 5.2.1 RSASP1 in PKCS #1[S9] for u = 2, i.e., without any (ri, di, ti), i > 2

5.2.1(2.a) supported for n $\leq 2^{2048+64}$

- 5.2.1(2b) supported for $p \times q < 2^{4096 + 128}$
- 5.2.1(2b) (ii)&(v) not applicable due to u = 2

2. According to section 8.2.4 IFSP-RSA1 in IEEE 1363 [S10]:

- 8.2.1(I) supported for $n < 2^{2048+64}$
- 8.2.1(II) supported for $p \times q < 2^{4096 + 128}$
- 8.2.1(III) not supported

Signature Verification:

1. According to section 5.2.2 RSAVP1 in PKCS [S9]:

- supported for $n < 2^{4096 + 128}$
- 2. According to section 8.2.5 IFVP-RSA1 in IEEE 1363 [S10]:

Supported for $n < 2^{4096+128}$

Common Criteria EAL6 augmented / EAL6+

Security Requirements (ASE_REQ)



6.1.4.5 Rivest-Shamir-Adleman (RSA) key generation

The key generation for the RSA shall meet the requirement "Cryptographic key generation (FCS_CKM.1)".

The RSA cryptographic library is offered in two parts: The 2k part of the RSA library can be used for key lengths of up to 2048 + 64 bits and the 4k part of the RSA library can be used for key lengths of up to 4096 + 128 bits.

FCS CKM.1/RSA-1

Cryptographic key generation

or

FCS_CKM.1/RSA-2

Hierarchical to: No other components.

Dependencies: [FCS_CKM.2 Cryptographic key distribution, or

FCS_COP.1 Cryptographic operation] FCS_CKM.4 Cryptographic key destruction

FCS_CKM.1.1/RSA-1

or

FCS_CKM.1.1/RSA-2

The TSF shall generate cryptographic keys in accordance with a specified cryptographic key generation algorithm RSA key generation according to

Infineon Technologies key generation algorithm and specified cryptographic

key sizes of 1024 – 4224 bits that meet the following:

1. According to sections 3.1 and 3.2 in PKCS #1[S9]

for u = 2, i.e. without any (ri, di, ti), i > 2:

• 3.1 supported for n < $2^{4096 + 128}$

• 3.2.(1) supported for $n < 2^{2048 + 64}$

• 3.2.(2) supported for p x q $< 2^{4096 + 128}$

2. According to section 8.1.3.1 in IEEE 1363 [S10]:

• 8.1.3.1(1) supported for $n < 2^{2048+64}$

• 8.1.3.1(2) supported for p x q $< 2^{4096 + 128}$

• 8.1.3.1(3) supported for p x q < 2 $^{2048+128}$

Note to FCS_CKM.1.1/RSA-1 and FCS_CKM.1.1/RSA-2:

the RSA key generation is a proprietary implementation of the standards PKCS#1 [S9] and IEEE 1363 [S10] and is implemented by following functions:

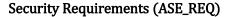
CryptoRSAKeyGenMask_CRT plus CryptoGeneratePrime or CryptoRSAKeyGenMask_PQ CryptoRSAKeyGenMask_D plus CryptoGeneratePrime or CryptoRSAKeyGenMask_PQ CryptoRSAKeyGenMask_N plus CryptoGeneratePrime or CryptoRSAKeyGenMask_PQ End of note.

Note 21:

For easy integration of RSA functions into the user's operating system and/or application, the library contains single cryptographic functions respectively primitives which are compliant to the standard. The primitives are referenced above. Therefore, the library supports the user to develop an application representing the standard if required.

Security Target Lite

Common Criteria EAL6 augmented / EAL6+





Please consider also the statement of section 6.1.4.1. End of note.

Note 22:

The TOE can be delivered with or without the RSA library. In the case of coming without the RSA library the TOE does not provide the Additional Specific Security Functionality Rivest-Shamir-Adleman Cryptography (RSA) realized with the security functional requirements FCS_COP.1/RSA-1, FCS_COP.1/RSA-2, FCS_CKM.1/RSA-1 and FCS_CKM.1/RSA-2. End of note.

Note 23:

The RSA key length below 1076 bits are not included in the certificate. End of note.

6.1.4.6 General Preface regarding Elliptic Curve Cryptography

The EC library is delivered as object code and in this way integrated in the user software. The certification covers the standard Brainpool [S1] and NIST [S2] Elliptic Curves with key lengths of 160, 163, 192, 224, 233, 256, 283, 320, 384, 409, 512 or 521 Bits. Numerous other curve types, being also secure in terms of side channel attacks on this TOE, exist, which the user optionally can add in the composition certification process.

All curves are based on finite field GF(p) with size $p \in \lfloor 2^{41-1}; 2^{521} \rfloor$ as well as curves based on a finite field $GF(2^n)$ with size $n \in \lfloor 41-1; 521 \rfloor$ are supported.

6.1.4.7 Elliptic Curve DSA (ECDSA) operation

The Modular Arithmetic Operation of the TOE shall meet the requirement "Cryptographic operation (FCS_COP.1)" as specified below.

FCS_COP.1/ECDSA-1 Cryptographic operation

or

FCS_COP.1/ECDSA-2

Hierarchical to: No other components.

Dependencies: [FDP_ITC.1 Import of user data without security attributes, or

FDP_ITC.2 Import of user data with security attributes, or

FCS_CKM.1 Cryptographic key generation] FCS_CKM.4 Cryptographic key destruction

FCS_COP.1.1/ECDSA-1 The TSF shall perform <u>signature generation</u> and <u>signature verification</u> in

or accordance with a specified cryptographic algorithm <u>ECDSA</u> and cryptographic FCS_COP.1.1/ECDSA-2 key sizes 160, 163, 192, 224, 233, 256, 283, 320, 384, 409, 512 or 521 bits that

meet the following:

ECDSA Signature Generation:

Common Criteria EAL6 augmented / EAL6+

Security Requirements (ASE_REQ)



1. According to section 7.3 Signing Process in ANSI X9.62 [S11]

• Step d) are not supported

The output of step d) has to be provided as input to our function by the caller

- 2. According to sections 6.4.3 Signature Process in ISO/IEC 14888-3 [S13]
 - Section 6.4.3.3 is not supported
 - Section 6.4.3.5 is not supported
 - o the hash-code of H of the message has to be provided by the caller as input for our function
 - Section 6.4.3.7 is not supported
 - Section 6.4.3.8 is not supported
- 3. According to section 7.2.7 ECSP-DSA in IEEE 1363 [S10]

ECDSA Signature Verification:

- 1. According to section 7.4.1 Verification with the Public Key in ANSI X9.62 [S11]
 - Step b) are not supported

The output of step b) has to be provided as input to our function by the caller

- 2. According to sections 6.4.4 Signature Verification Process in ISO/IEC 14888-3 [S13]
 - <u>Section 6.4.4.2 is not supported</u>
 - Section 6.4.4.3 is not supported:
 - The hash-code H of the message has to be provided by the caller as input to our function
- 3. According to section 7.2.8 ECVP-DSA in IEEE 1363 [S10]

Note 24:

For easy integration of EC functions into the user's operating system and/or application, the library contains single cryptographic functions respectively primitives which are compliant to the standard. The primitives are referenced above. Therefore, the library supports the user to develop an application representing the standard if required.

End of note.

Common Criteria EAL6 augmented / EAL6+

Security Requirements (ASE_REQ)



6.1.4.8 Elliptic Curve (EC) key generation

The key generation for the EC shall meet the requirement "Cryptographic key generation (FCS_CKM.1)".

FCS_CKM.1/EC-1

Cryptographic key generation

or

FCS_CKM.1/EC-2

Hierarchical to:

No other components.

[FCS_CKM.2 Cryptographic key distribution, or Dependencies:

FCS_COP.1 Cryptographic operation] FCS_CKM.4 Cryptographic key destruction

FCS_CKM.1.1/EC-1

The TSF shall generate cryptographic keys in accordance with a specified

cryptographic key generation algorithm EC key generation and specified

FCS_CKM.1.1/EC-2

cryptographic key sizes 160, 163, 192, 224, 233, 256, 283, 320, 384, 409, 512 or

521 bits that meet the following:

ECDSA Key Generation:

1. According to the appendix A4.3 Elliptic Curve Kev Pair Generation in ANSI X9.62 [S11]:

• The optional cofactor h is not supported

2. According to section 6.4.2 Generation of signature key and verification key in ISO/IEC 14888-3 [S13]

3. According to appendix A.16.9 An algorithm for generating EC keys in IEEE 1363 [S10]

Note to FCS_CKM.1.1/EC-1 and FCS_CKM.1.1/EC-2:

The EC key generation is implemented by following functions which can be used independently of each other:

ECC ECDSAKeyGenMask

End of note.

Note 25:

For easy integration of EC functions into the user's operating system and/or application, the library contains single cryptographic functions respectively primitives which are compliant to the standard. The primitives are referenced above. Therefore, the library supports the user to develop an application representing the standard if required.

End of note.

Security Target Lite

Common Criteria EAL6 augmented / EAL6+

Security Requirements (ASE_REQ)



6.1.4.9 Elliptic Curve Diffie-Hellman (ECDH) key agreement

The Modular Arithmetic Operation of the TOE shall meet the requirement "Cryptographic operation (FCS_COP.1)" as specified below.

FCS_COP.1/ECDH-1

Cryptographic operation

or

FCS_COP.1/ECDH-2

Hierarchical to:

No other components.

Dependencies:

[FDP_ITC.1 Import of user data without security attributes, or FDP_ITC.2 Import of user data with security attributes, or

FCS_CKM.1 Cryptographic key generation] FCS_CKM.4 Cryptographic key destruction

FCS_COP.1.1/ECDH-1

or

FCS_COP.1.1/ECDH-2

The TSF shall perform $\underline{elliptic\ curve\ Diffie-Hellman\ key\ agreement}$ in

accordance with a specified cryptographic algorithm <u>ECDH</u> and cryptographic key sizes <u>160</u>, <u>163</u>, <u>192</u>, <u>224</u>, <u>233</u>, <u>256</u>, <u>283</u>, <u>320</u>, <u>384</u>, <u>409</u>, <u>512</u> or <u>521</u> bits that

meet the following:

1. According to section 5.4.1 Standard Diffie-Hellman Primitive"in ANSI X9.63[S3]

• <u>Unlike section 5.4.1(3) our implementation not only returns the x-coordinate of the shared secret, but rather the x-coordinate and the y-coordinate.</u>

2. According to Appendix D.6 Key agreement of Diffie-Hellman type in ISO/IEC 11770-3 [S12]

• The function enables the operations described in appendix D.6

3. According to section 7.2.1 ECSVDP-DH in IEEE 1363 [S10]

• <u>Unlike section 7.2.1 our implementation not only returns the x-coordinate of the shared secret, but rather the x-coordinate and the y-coordinate</u>

Note 26:

The certification covers the standard Brainpool [S2] and NIST [S1] Elliptic Curves with key lengths of 160, 163, 192, 224, 233, 256, 283, 320, 384, 409, 512 or 521 Bits. Numerous other curve types, being also secure in terms of side channel attacks on this TOE, exist, which the user optionally can add in the composition certification process.

End of note

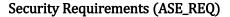
Note 27:

For easy integration of EC functions into the user's operating system and/or application, the library contains single cryptographic functions respectively primitives which are compliant to the standard. The primitives are referenced above. Therefore, the library supports the user to develop an application representing the standard if required.

End of note.

Security Target Lite

Common Criteria EAL6 augmented / EAL6+





Note 28:

The TOE can be delivered with or without the EC library. In the case the TOE comes without, it does not provide the Additional Specific Security Functionality Elliptic Curve Cryptography realized with the security functional requirements FCS_COP.1/ECSA, FCS_COP.1/ECDH and FCS_CKM.1/EC. End of note.

Note 29:

The EC primitives allow the selection of various curves. The selection of the curves depends to the user. End of note.

6.1.4.10 Hash Cryptographic Library

The secure cryptographic hash digest computation of the HCL shall meet the requirement "Cryptographic operation (FCS_COP.1)" as specified below:

FCS_COP.1/HCL Cryptographic operation

Hierarchical to: No other components.

Dependencies: [FDP_ITC.1 Import of user data without security attributes, or

FDP_ITC.2 Import of user data with security attributes, or

FCS_CKM.1 Cryptographic key generation] FCS_CKM.4 Cryptographic key destruction

FCS_COP.1.1/HCL The TSF shall perform cryptographic hash digest computation in accordance

with a specified cryptographic algorithm <u>SHA-1 and SHA-2 with digest length 160 (SHA-1 only)</u>, 224, 256, 384,512, 512/224 and 512/256 with cryptographic

key sizes of <u>none</u> that meet the following:

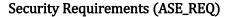
NIST FIPS PUB 180-4 [S25]

Note 30:

The TOE can be delivered with the optional Hash Crypto Library (HCL). If the optional HCL is not available then the FCS_COP.1/HCL is not applicable. End of note.

Security Target Lite

Common Criteria EAL6 augmented / EAL6+





6.1.5 Data Integrity

The TOE shall meet the requirement "Stored data integrity monitoring and action (FDP_SDI.2)" as specified below:

FDP_SDI.2 Stored data integrity monitoring and action

Hierarchical to: FDP_SDI.1 stored data integrity monitoring

Dependencies: No dependencies

FDP_SDI.2.1 The TSF shall monitor user data stored in containers controlled by the TSF for

data integrity and one-bit-errors on all objects, based on the following attributes: error detection value for RAM and SOLID FLASH™ NVM and parity protection of

the Cache.

FDP_SDI.2.2 Upon detection of a data integrity error, the TSF shall correct one-bit-errors in the

SOLID FLASH™ NVM automatically and inform the user about errors in the RAM.

Note 31:

All HSL versions implement tearing save behavior for the SOLID Flash™ NVM. Its features are close to physical SOLID Flash™ NVM behavior which is not part of the SPM. Therefore, the HSL functionality contributing to FPT_FLS.1, FPT_PHP.3 and FDP_SDI.2 is excluded from the SPM even though it contributes to the named SFRs which are listed and modelled in the ADV_SPM.1.1D definition. End of note.

The TOE shall meet the requirement "Stored data confidentiality (FDP_SDC.1)" as specified below:

FDP_SDC.1 Stored data confidentiality

Hierarchical to: No other components

Dependencies: No dependencies

FDP SDC.1.1 The TSF shall ensure the confidentiality of the information of the user data while

it is stored in the RAM, Cache and SOLID FLASH™ NVM except the memory area of

the SOLID FLASH™ NVM from address 10007000H to 100077FFH.



Security Requirements (ASE_REQ)

6.1.6 Support by the Flash Loader

The TOE provides the Flash Loader to download user data into the SOLID FLASH™ NVM, either during production of the TOE or at customer site. The Flash Loader is dedicated for usage by authorized users only in secured and insecured environment during the production up to "Phase 6 Security IC Personalisation". The Flash Loader has to be permanently deactivated before entering "Phase 7 Security IC end-usage". For this reason the TOE shall meet the requirements, as defind and decribed in the PP [1] section "7.3 Packages for Loader" and "7.2 Package "Authentication of the Security IC":

- Limited capabilities (FMT_LIM.1/Loader),
- Limited availability Loader (FMT_LIM.2/Loader),
- Authentication Proof of Identity (FIA_API.1),
- Inter-TSF trusted channel (FTP_ITC.1),
- Basic data exchange confidentiality (FDP_UCT.1),
- Data exchange integrity (FDP_UIT.1),
- Subset access control Loader (FDP_ACC.1/Loader),
- Security attribute based access control Loader (FDP_ACF.1/Loader)
- as defined in the PP [1], section 7.2 and 7.3.

The Flash Loader supports the following security function policy (SFP):

- Loader SFP:
 - provides the mutual authentication between the TOE and the Administrator user or Download operator user, the management of keys (Kc, Kd, Kfdi) and the download of the User data into the memory of the TOE. The Loader SFP protects the downloaded data against unauthorized disclosure, modification, deletion and insertion by transferring data always in encrypted form by using Kfdi and including signature values in the data string which are checked during the download process.
- The Flash Loader supports the following subjects defined by the roles:
- · Administrator user.
- Download operator user.

Deployment of loader, which covers the following Flash Loader functionality:

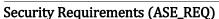
- The Administrator user is enabled performing mutual authentication with the keys Kc and Kd, to manage (set, exchange, delete) the keys Kc, Kd and Kfdi and to process the download of the User data into the memory of the TOE.
- Download operator user is enabled performing mutual authentication with Kd, to exchange the key Kd and to perform the download of the User data into the memory of the TOE. He can also delete Kfdi.
- The Flash Loader supports the following object:
- user data: Data loaded into the memory of the TOE.
- The Flash Loader supports the following security attributes:
- Keys Kc and Kd used for the mutual authentication process.
- Key Kfdi used to encrypt/decrypt the user data.

The TOE shall meet the requirement "Limited capabilities (FMT_LIM.1/Loader)" as specified below:

FMT_LIM.1/Loader Limited capabilities

Security Target Lite

Common Criteria EAL6 augmented / EAL6+





Hierarchical to: No other components.

Dependencies: FMT_LIM.2 Limited availability.

FMT_LIM.1.1/Loader The TSF shall be designed and implemented in a manner that limits its

capabilities so that in conjunction with "Limited availability (FMT_LIM.2)" the

following policy is enforced:

Deploying Loader functionality after permanent deactivation does not allow

stored user data to be disclosed or manipulated by unauthorized user.

The TOE shall meet the requirement "Limited availabilities - Loader (FMT_LIM.2/Loader)" as specified below:

FMT_LIM.2/Loader Limited availabilities - Loader

Hierarchical to: No other components.

Dependencies: FMT_LIM.1 Limited capabilities.

FMT_LIM.2.1/Loader The TSF shall be designed and implemented in a manner that limits its availability

so that in conjunction with "Limited capability (FMT_LIM.1)" the following policy

is enforced:

The TSF prevents deploying the Loader functionality after permanent

<u>deactivation.</u>

Note 32:

Regarding FMT_LIM.1.1/Loader it is added in the User Guidance that the Flash Loader has to be permanently deactivated prior delivery to the end user (Phase 7). End of note.

The TOE shall meet the requirement "Authentication Proof of Identity (FIA_API.1)" as specified below:

FIA_API.1 Authentication Proof of Identity

Hierarchical to: No other components.

Dependencies: No dependencies.

FIA API.1.1 The TSF shall provide a authentication mechanism according ISO/IEC 9798-

<u>2 [S18], section 6.2.2 Mechanism 4 - Three-pass authentication based on the security attributes Kc and Kd</u> to prove the identity of the <u>TOE</u> to an external

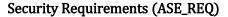
entity.

The TOE shall meet the requirement "Inter-TSF trusted channel (FTP_ITC.1)" as specified below:

-TSF trusted channel	FTP_ITC.1
----------------------	-----------

Security Target Lite

Common Criteria EAL6 augmented / EAL6+





Hierarchical to: No other components. Dependencies: No dependencies. FTP_ITC.1.1 The TSF shall provide a communication channel between itself and the Administrator user and the Download operator user as described in the <u>Loader SFP</u> that is logically distinct from other communication channels and provides assured identification of its end points and protection of the channel data from modification or disclosure. FTP_ITC.1.2 The TSF shall permit another trusted IT product to initiate communication via the trusted channel. FTP_ITC.1.3 The TSF shall initiate communication via the trusted channel for deploying Loader for downloading the user data.

The TOE shall meet the requirement "Basic data exchange confidentiality (FDP_UCT.1)" as specified below:

FDP_UCT.1 Basic data exchange confidentiality

Hierarchical to: No other components.

Dependencies: [FTP_ITC.1 Inter-TSF trusted channel, or FTP_TRP.1 Trusted path]

[FDP_ACC.1 Subset access control, or FDP_IFC.1 Subset information flow

control].

FDP_UCT.1.1 The TSF shall enforce the <u>Loader SFP</u> to <u>receive</u> user data in a manner

protected from unauthorised disclosure.

The TOE shall meet the requirement "Data exchange integrity (FDP_UIT.1)" as specified below:

FDP_UIT.1 Data exchange integrity

Hierarchical to: No other components.

Dependencies: [FTP_ITC.1 Inter-TSF trusted channel, or FTP_TRP.1 Trusted path]

[FDP_ACC.1 Subset access control, or FDP_IFC.1 Subset information flow

control].

FDP_UIT.1.1 The TSF shall enforce the Loader SFP to receive user data in a manner

protected from modification, deletion or insertion errors.

FDP_UIT.1.2 The TSF shall be able to determine on receipt of user data, wether

modification, deletion or insertion has occurred.

The TOE shall meet the requirement "Subset access control - Loader (FDP_ACC.1/Loader)" as specified below:

FDP_ACC.1/Loader	Subset access control - Loader	
------------------	--------------------------------	--

Security Target Lite

Common Criteria EAL6 augmented / EAL6+



Security Requirements (ASE_REQ)

Hierarchical to: No other components.

Dependencies: FDP_ACF.1 Security attribute based access control.

FDP_ACC.1.1/Loader The TSF shall enforce the <u>Loader SFP</u> on

• (1) the subjects Administrator user and the Download operator user,

• (2) the objects User data, data loaded into the SOLID FLASH™ NVM memory of the TOE,

• (3) the operation deployment of the Loader.

The TOE shall meet the requirement "Security attribute based access control - Loader (FDP_ACF.1/Loader)" as specified below:

FDP_ACF.1/Loader	Security attribute based access control – Loader			
Hierarchical to:	No other components.			
Dependencies:	FMT_MSA.3 Static attribute initialisation			
FDP_ACF.1.1/Loader	The TSF shall enforce the <u>Loader SFP</u> to objects based on the following: • (1) the subjects Administrator user and the Download operator user			
	 with security attributes Kc, Kd and Kfdi (2) the objects user data in data loaded into the SOLID FLASH™ NVM memory of the TOE with security attributes Kfdi. 			
FDP_ACF.1.2/Loader	The TSF shall enforce the following rules to determine if an operation among controlled subjects and controlled objects is allowed:			
	• (1) evaluate the corresponding access control information of the relevant subject, Administrator user and Download operator user, before the access, so that accesses to be denied cannot be utilized by the subject attempting to perform the operation. The subsequent download is then protected by the key Kfdi.			
FDP_ACF.1.3/Loader	The TSF shall explicitly authorise access of subjects to objects based on the following additional rules: <u>none</u>			
FDP_ACF.1.4/Loader	The TSF shall explicitly deny access of subjects to objects based on the following additional rules: none			

Note 33:

The security functional requirements FIA_API.1, FTP_ITC.1, FDP_UCT.1, FDP_UIT.1, FDP_ACC.1/Loader and FDP_ACF.1/Loader apply only at TOE products coming with activated Flash Loader enabled for user data download. In other cases the Flash Loader is not available anymore and the user data download is completed. Depending on the capabilities of the user software these security functional requirements may then reoccur as subject of the composite TOE.

The permanent locking of the Flash Loader after finalizing the download and prior delivery to the end-user is covered with FMT_LIM1/Loader and FMT_LIM.2/Loader. End of note.

6.2 TOE Security Assurance Requirements

The evaluation assurance level is EAL6 augmented with ALC_FLR.1.



Security Requirements (ASE_REQ)

In the following table, the security assurance requirements are given. The augmentation of the assurance components compared to the Protection Profile [1] is expressed with bold letters.

 Table 4
 Assurance components

Aspect	Acronym	Description	Refinement
Development	ADV_ARC.1	Security Architecture Description	in PP [1]
	ADV_FSP.5	Complete semi-formal functional specification with additional error information	in ST [16]
	ADV_IMP.2	Complete mapping of the implementation representation of the TSF	in ST [16]
	ADV_INT.3	Minimally complex internals	
	ADV_TDS.5	Complete semi-formal modular design	
	ADV_SPM.1	Formal TOE security policy model	
Guidance Documents	AGD_OPE.1	Operational user guidance	in PP [1]
	AGD_PRE.1	Preparative procedures	in PP [1]
Life-Cycle Support	ALC_CMC.5	Advanced support	in ST [16]
	ALC_CMS.5	Development tools CM coverage	in ST [16]
	ALC_DEL.1	Delivery procedures	in PP [1]
	ALC_DVS.2	Sufficiency of security measures	in PP [1]
	ALC_LCD.1	Developer defined life-cycle model	
	ALC_TAT.3	Compliance with implementation standards – all parts	
	ALC_FLR.1	Basic Flaw Remediation	
Security Target	ASE_CCL.1	Conformance claims	
Evaluation	ASE_ECD.1	Extended components definition	
	ASE_INT.1	ST introduction	
	ASE_OBJ.2	Security objectives	
	ASE_REQ.2	Derived security requirements	
	ASE_SPD.1	Security problem definition	
	ASE_TSS.1	TOE summary specification	
Tests	ATE_COV.3	Rigorous analysis of coverage	in ST [16]
	ATE_DPT.3	Testing: modular design	
	ATE_FUN.2	Ordered functional testing	
	ATE_IND.2	Independent testing - sample	
Vulnerability Assessment	AVA_VAN.5	Advanced methodical vulnerability analysis	in PP [1]

6.2.1 Refinements

Some refinements are taken unchanged from the PP [1]. In some cases a clarification is necessary. In Table 7 an overview is given where the refinement is done.



Security Requirements (ASE_REQ)

The refinements from the PP [1] have to be discussed here in the Security Target, as the assurance level is increased. The refinements from the PP [1] are included in the chosen assurance level EAL 6 augmented with ALC_FLR.1.

6.2.1.1 Development (ADV)

ADV_IMP Implementation Representation:

The refined assurance package ADV_IMP.1 implementation representation of the TSF requires the availability of the entire implementation representation, a mapping of the design description to the implementation representation with a level of detail that the TSF can be generated without further design decisions. In addition, the correspondence of design description and implementation representation shall be demonstrated.

The covered higher assurance package ADV_IMP.2 requires a complete and not curtailed mapping of the implementation representation of the TSF, and the mapping of the design description to the entire implementation representation. In addition, the correspondence of design description and the implementation representation shall be demonstrated. The ADV_IMP.1 aspect and refinement remains therefore valid. The enhancement underlines the refinement in the PP [1] and by that the entirely complete design i.e. not curtailed representation with according mapping was provided, demonstrated and reviewed.

ADV_FSP Functional Specification:

The ADV_FSP.4 package requires a functional description of the TSFIs and there assignment to SFR-enforcing, SFR-supporting, SFR-non-interfering, including related error messages, the assurance package. The enhancement of ADV_FSP.5 requires additionally a complete semi-formal functional specification with additional error information. In addition the package includes a tracing from the functional specification to the SFRs, as well as the TSFIs descriptions including error messages not resulting from an invocation of a TSFI.

These aspects from ADV_FSP.5 are independent from the ADV_FSP.4 refinements from the PP [1] but constitute an enhancement of it. By that the aspects of ADV_FSP.4 and its refinement in the PP [1] apply also here. The assurance and evidence was provided accordingly.

6.2.1.2 Life-cycle Support (ALC)

ALC_CMS Configuration Management Scope:


The Security IC embedded firmware and the optional software are part of TOE and delivered together with the TOE as the firmware and optional software are stored in the ROM and/or SOLID FLASH™ NVM. The presence of the optional parts belongs to the user order. Both, the firmware and software delivered with the TOE are controlled entirely by Infineon Technologies. In addition, the TOE offers the possibility that the user can download his software at his own premises. These parts of the software are user controlled only and are not part of this TOE. The download of this solely user controlled software into the SOLID FLASH™ NVM is protected by strong authentication means. In addition, the download itself could also be encrypted. By the augmentation of ALC_CMS.4 to ALC_CMS.5 the configuration list includes additional the development tools. The package ALC_CMS.5 is therefore an enhancement to ALC_CMS.4 and the package with its refinement in the PP [1] remains valid. The assurance and evidence was provided accordingly.

ALC_CMC Configuration Management Capabilities:

The PP refinement from the assurance package ALC_CMC.4 Production support, acceptance procedures and automation points out that the configuration items comprise all items defined under ALC_CMS to be tracked under configuration management. In addition a production control system is required guaranteeing the traceability and completeness of different charges and lots. Also the number of wafers, dies and chips must

PUBLIC Security Target Lite

Common Criteria EAL6 augmented / EAL6+





be tracked by this system as well as procedures applied for managing wafers, dies or complete chips being removed from the production process in order to verify and to control predefined quality standards and production parameters. It has to be controlled that these wafers, dies or assembled devices are returned to the same production stage from which they are taken or they have to be securely stored or destroyed otherwise.

The additionally covered extended package of ALC_CMC.5 Advance Support requires advanced support considering the automatisms configuration management systems, acceptance and documentation procedures of changes, role separation with regard to functional roles of personnel, automatisms for tracking and version controlling in those systems, and includes also production control systems. The additional aspects of ADV_CMC.5 constitute an enhancement of ALC_CMC.4 and therefore the aspects and ALC_CMC.4 refinements in the PP [1] remain valid. The assurance and evidence was provided.

ALC_DVS Development Security:

The assurance package ALC_DVS.1 identification of security measures is extended to ALC_DVS.2 requiring the evidence of sufficiency of security measures. The evidence was given and reviewed that the design and implementation and its development environment is protected with regard to confidentiality and integrity. The ALC_DVS.2 package is an enhancement of ALC_DVS.1. Therefore, this package and its refinement in the PP [9] remain valid. The assurance and evidence was provided accordingly.

6.2.1.3 Tests (ATE)

ATE_COV Test Coverage:

The PP refined assurance package ATE_COV.2 Analysis of coverage addresses the extent to which the TSF is tested, and whether or not the testing is sufficiently extensive to demonstrate that the TSF operates as specified. It includes the test documentation of the TSFIs in the functional specification. In particular the refinement requires that The TOE must be tested under different operating conditions within the specified ranges. In addition, the existence and effectiveness of mechanisms against physical attacks should be covered by evidence that the TOE has the particular physical characteristics. This is furthermore detailed in the PP [1].

This assurance package ATE_COV.2 has been enhanced to ATE_COV.3 to cover the rigorous analysis of coverage. This requires the presence of evidence that exhaustive testing on rigorous entirely all interfaces as documented in the functional specification was conducted. By that ATE_COV.2 and refinements as given in the PP [1] are enhanced by ATE_COV.3 and remain as well. The TSFIs were completely tested according to ATE_COV.3 and the assurance and evidence was provided.

6.2.2 ADV_SPM Formal Security Policy Model

It is the objective of this family to provide additional assurance from the development of a formal security policy model of the TSF, and establishing a correspondence between the functional specification and this security policy model. Preserving internal consistency the security policy model is expected to formally establish the security principles from its characteristics by means of a mathematical proof.

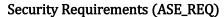
ADV_SPM.1 Formal TOE security policy model

Hierarchical to: No other components

Dependencies: ADV_FSP.4 Complete function description

ADV_SPM.1.1D The developer shall provide a formal security policy model for the

Common Criteria EAL6 augmented / EAL6+





Memory Access Control Policy and the corresponding SFRs

- FDP_ACC.1 Subset Access Control
- FDP ACF.1 Security attribute based access control
- FMT MSA.1 Management of Security Attributes
- FMT_MSA.3 Static Attribute Initialization

Moreover, the following SFRs shall be addressed by the formal security policy model:

- FDP SDI.2 Stored data integrity monitoring and action
- FDP_SDC.1 Stored data confidentiality
- FDP_ITT.1 Basic Internal Transfer Protection
- FDP_IFC.1 Information Flow Control
- FPT_ITT.1 Basic internal TSF data transfer protection
- FPT_PHP.3 Resistance to physical attack
- FPT FLS.1 Failure with preservation of secure state
- FRU FLT.2 Limited fault tolerance
- FMT_LIM.1 Limited capabilities
- FMT_LIM.2 Limited availability
- FAU SAS.1 Audit storage
 - FMT_SMF.1 Specification of Management Functions
 - FMT LIM.1/Loader Limited capabilities
 - FMT_LIM.2/Loader Limited availability Loader
 - FIA API.1 Authentication Proof of Identity
 - FTP_ITC.1 Inter-TSF trusted channel
 - FDP_UCT.1 Basic data exchange confidentiality
 - FDP UIT.1 Data exchange integrity
 - FDP ACC.1/Loader Subset access control Loader
 - FDP_ACF.1/Loader Security attribute based access control Loader

ADV_SPM.1.2D For each policy covered by the formal security policy model, the model shall identify the relevant portions of the statement of SFRs that make up that policy.

ADV_SPM.1.3D The developer shall provide a formal proof of correspondence between the model and any formal functional specification.

ADV_SPM.1.4D The developer shall provide a demonstration of correspondence between the model and the functional specification.

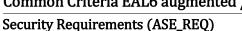
6.3 Security Requirements Rationale

6.3.1 Rationale for the Security Functional Requirements

The objectives O.Authentication and OE.TOE_Auth are discussed in the PP [1] section 7.2.1. The objectives O.Cap_Avail_Loader and OE.Lim_Block_Loader and the covering security functional requirements FMT_LIM.1/Loader and FMT_LIM.2/Loader are discussed in the PP [1] section 7.3.1.

Security Target Lite

Common Criteria EAL6 augmented / EAL6+





The policy P.Ctrl_Loader and the objectives O.Ctrl_Auth_Loader and OE.Loader_usage are discussed in the PP [1] section 7.3.2.

The objective O.Add-Function enables to include additional functionality which is used here to include the organizational policy P.Crypto-Service with the extended objectives O.TDES and O.AES. These extended objectives are discussed also in the PP [1] see chapters 7.4.1 to 7.4.3.

The additional objective O.Prot_TSF_Confidentiality is defined in section 5.1 and 5.3 of this document. The PP [1] section 6.1 includes also the definition of FDP_SDI.2 "Stored data integrity monitoring and action".

While the above mentioned security functional requirements rationale of the TOE are defined and described in PP [1] section 6.3.1, the additional introduced SFRs are listed and discussed below:

Table 5 Rational for additional SFR in the ST

Objective	TOE Security Functional Requirements			
	FCS_COP.1/RSA-1 "Cryptographic operation"			
	FCS_COP.1/RSA-2 "Cryptographic operation"			
	FCS_COP.1/ECDSA-1 "Cryptographic operation"			
	FCS_COP.1/ECDSA-2 "Cryptographic operation"			
	FCS_COP.1/ECDH-1 "Cryptographic operation"			
O.Add-Functions	FCS_COP.1/ECDH-2 "Cryptographic operation"			
	FCS_COP.1/HCL "Cryptographic operation"			
	FCS_CKM.1/RSA-1 "Cryptographic key generation "			
	FCS_CKM.1/RSA-2 "Cryptographic key generation "			
	FCS_CKM.1/EC-1 "Cryptographic key generation"			
	FCS_CKM.1/EC-2 "Cryptographic key generation"			
O.Phys-Manipulation	FPT_TST.2 "Subset TOE security testing"			
	FDP_ACC.1 "Subset access control"			
	FDP_ACF.1 "Security attribute based access control"			
O.Mem-Access	FMT_MSA.3 "Static attribute initialisation"			
	FMT_MSA.1 "Management of security attributes"			
	FMT_SMF.1 "Specification of Management Functions"			
	FCS_RNG.1/TRNG "Generation of Random Numbers -TRNG"			
	FCS_RNG.1/HPRG "Generation of Random Numbers - HPRG"			
O.RND	FCS_RNG.1/DRNG "Generation of Random Numbers -DRNG"			
	FCS_RNG.1/KSG "Generation of Random Numbers - KSG"			
	FCS_RNG.1/DRBG "Generation of Random Numbers - DRBG"			
O Durch TCE Confedent live	FTP_ITC.1 "Inter-TSF-trusted channel"			
O.Prot_TSF_Confidentiality	FDP_ACC.1/Loader "Subset access control –Loader"			
-				



Security Requirements (ASE_REQ)

Objective	TOE Security Functional Requirements			
	FDP_ACF.1/Loader "Security attribute based access control – Loader"			
	FDP_UCT.1	"Basic data exchange confidentiality"		
	FDP_UIT.1	"Data exchange integrity"		
O.TDES	FCS_COP.1/TDSCL	"Cryptographic operation"		
O.AES	FCS_COP.1/AESCL	"Cryptographic operation"		
O.Data_IntegrityService	FCS_COP.1/HCL	"Cryptographic operation"		

The table above gives an overview, how the security functional requirements are combined to meet the security objectives.

6.3.1.1 Cryptographic Aspects

The justification related related to the security objective "Additional Specific Security Functionality (0.Add-Functions)" is as follows:

The security functional requirement(s) "Cryptographic operation (FCS_COP.1)" exactly requires those functions to be implemented which are demanded by O.Add-Functions. This holds true for the RSA2048/4096 and EC libraries which implements the generation of RSA keys FCS_CKM.1/RSA-1 and FCS_CKM.1/RSA-2 and the generation of EC keys FCS_CKM.1/EC-1 and FCS_CKM.1/EC-2.

The implementation covers the functional requirements and meets the objective O.Add-Functions.

Nevertheless, the developer of the Smartcard Embedded Software must ensure that the additional functions are used as specified and that the User data of the Composite TOE processed by these functions are protected as defined for the application context. These issues are addressed by the specific security functional requirements:

- [FDP_ITC.1 Import of user data without security attributes or FDP_ITC.2 Import of user data with security attributes or FCS_CKM.1 Cryptographic key generation],
- FCS_CKM.4 Cryptographic key destruction,

All these requirements have to be fulfilled to support OE.Resp-Appl for FCS_COP.1/TDES, FCS_COP.1/TDSCL (both DES algorithm) and for FCS_COP.1/AES, FCS_COP.1/AESCL (both AES algorithm) and FCS_COP.1/HCL.

The security functional requirements required to meet the security objectives O.Leak-Inherent, O.Phys-Probing, O.Malfunction, O.Phys-Manipulation, O.Data_IntegrityService and O.Leak-Forced define how to implement the specific security functionality. However, key-dependent functions could be implemented in the Smartcard Embedded Software.

The usage of cryptographic algorithms requires the use of appropriate keys. Otherwise these cryptographic functions do not provide security. The keys have to be unique with a very high probability, and must have a certain cryptographic strength etc. In case of a key import into the TOE (which is usually after TOE delivery) it has to be ensured that quality and confidentiality are maintained. Keys for DES and AES are provided by the environment. Keys for RSA and EC algorithms can be provided either by the TOE or the environment.



Security Requirements (ASE_REQ)

The justification of the security objective and the additional requirements (both for the TOE and its environment) show that they do not contradict to the rationale already given in the Protection Profile for the assumptions, policy and threats defined there.

6.3.1.2 Hardware related Aspects

The security functional component Subset TOE security testing (FPT_TST.2) has been newly created (Common Criteria Part 2 extended). This component allows that particular parts of the security mechanisms and functions provided by the TOE can be tested after TOE Delivery. This security functional component is used instead of the functional component FPT_TST.1 from Common Criteria Part 2. For the user it is important to know which security functions or mechanisms can be tested. The functional component FPT_TST.1 does not mandate to explicitly specify the security functions being tested. In addition, FPT_TST.1 requires verification of the integrity of TSF data and stored TSF executable code which might violate the security policy.

The tested security enforcing functions are SF_DPM Device Phase Management, SF_CS Cryptograhic Support and SF_PMA Protection against modifying attacks.

The justification related to the security objective "Protection against Physical Manipulation (O.Phys-Manipulation)" is as follows:

The security functional requirement FPT_TST.2 will detect attempts to conduce a physical manipulation on the monitoring functions of the TOE. The objective of FPT_TST.2 is O.Phys-Manipulation. The physical manipulation will be tried to overcome security enforcing functions.

The security functional requirement "Stored data integrity monitoring and action (FDP_SDI.2)" requires the implementation of an error detection mechanism which detects integrity errors of the data stored in the RAM, SOLID FLASH™ NVM and Cache memories and an error correction mechanism which corrects one-bit-errors in the SOLID FLASH™ NVM automatically and inform the user about errors in the RAM. By this the malfunction of the TOE using corrupt data is prevented. Therefore FDP_SDI.2 is suitable to meet the objective O.Phys-Manipulation.

The security functional requirement "Subset access control (FDP_ACC.1)" with the related Security Function Policy (SFP) "Memory Access Control Policy" exactly require the implementation of an area based memory access control as required by O.Mem-Access. The related TOE security functional requirements FDP_ACC.1, FDP_ACF.1, FMT_MSA.3, FMT_MSA.1 and FMT_SMF.1 cover this security objective. The implementation of these functional requirements is represented by the dedicated level concept.

The justification of the security objective and the additional requirements show that they do not contradict to the rationale already given in the Protection Profile for the assumptions, policy and threats defined there. Moreover, these additional security functional requirements cover the requirements by the PP [1] User data of the Composite TOE protection of section 1.2.5 claim 35 and claim 36 which are not refined by the Protection Profile [1].


Nevertheless, the developer of the Smartcard Embedded Software must ensure that the additional functions are used as specified and that the User data of the Composite TOE processed by these functions are protected as defined for the application context. The TOE only provides the tool to implement the policy defined in the context of the application.

The justification related to the security objective "Protection against (O.Malfunction)" is as follows: Malfunction of the TOE might be caused by the operating conditions of the TOE. Two possibilities exists, either the operating conditions are inside the tolerated range or at least one of them is outside of this range. The second case is covered by FPT_FLS.1, because it states that a secure state is preserved in this case. The first case is covered by FRU_FLT.2 because it states that the TOE operates correctly under normal (tolerated) conditions. Therefore FPT_FLS.1 and FRU_FLT.2 are suitable to meet the objective O.Malfunction.

The presence of true random numbers is the security goal 4 (SG4) which is formalized in the objective O.RND Random Numbers. This objective must be covered by fulfillment of the security functional requirement FCS_RNG. This is defined in the PP [1] section 5.1. The rational for the functional requirement

Security Target Lite

Common Criteria EAL6 augmented / EAL6+





FCS_RNG is discussed in the PP [1], section 6.3.1. The requirement implements a quality metric which is defined by national regulations. The implemented random number generation fulfills the definitions of AIS31 [6] in the quality classes as outlined in section 6.1.1.1. Therefore the SFR FCS_RNG and the objective O.RND are covered.

The CC part 2 defines the component FIA_SOS.2, which is similar to FCS_RNG.1, as follows:

FIA_SOS.2	TSF Generation of secrets
Hierarchical to:	No other components.
Dependencies:	No dependencies.
FIA_SOS.2.1	The TSF shall provide a mechanism to generate secrets that meet [assignment: \underline{a} defined quality metric].
FIA_SOS.2.2	The TSF shall be able to enforce the use of TSF generated secrets for [assignment: <u>list of TSF functions</u>].

6.3.1.3 Flash Loader related Aspects

The justification related to the security objective "Protection of the confidentiality of the TSF (O.Prot_TSF_Confidentiality)" is as follows:

The TOE provides protection against disclosure of confidential operations of the Security IC through the use of a dedicated code loaded on open samples with the security functional requirement FTP_ITC.1 "Inter-TSF-trusted channel". The FTP_ITC.1 installs a communication channel between the TOE and the user which is logically distinguished from other channels. The security functional requirements FDP_UCT.1 "Basic data exchange confidentiality" and FDP_UIT.1 "Data exchange integrity" providing the confidentiality and integrity of the transferred user data with crypograhic methodes. Additionally the security functional requirements FDP_ACC.1/Loader "Subset access control –Loader" and FDP_ACF.1/Loader "Security attribute based access control – Loader" providing the access control policy for the roles Administrator user and Download operator user.



Security Requirements (ASE_REQ)

6.3.1.4 Dependencies of Security Functional Requirements

The dependencies of the security functional requirements are defined and described in PP [1] section 6.3.2, with FDP_SDI.2, and with regard to the Flash Loader related security functional requirements, the description is given at the individual package chapters 7.2.3, 7.3.1 and 7.3.2:

FDP_ITT.1, FDP_IFC.1, FPT_ITT.1, FPT_PHP.3, FPT_FLS.1, FRU_FLT.2, FMT_LIM.1, FMT_LIM.2, FCS_RNG.1, FAU_SAS.1, FDP_SDI.2, FDP_SDC.1, FMT_LIM.1/Loader, FMT_LIM.2/Loader, FDP_ACC.1/Loader and FDP_AFC.1/Loader.

The security functional requirements FIA_API.1 and FTP_ITC.1 have no dependencies. The security functional requirements FIA_API, FTP_ITC.1, FDP_UCT.1, FDP_UIT.1, FDP_ACC.1/Loader and FDP_ACF.1/Loader apply only at TOE products which are delivered with activated Flash Loader.

Further dependencies of security functional requirements are given in following table:

Table 6 Dependency for cryptographic operation requirement

PUBLIC Security Target Lite

Common Criteria EAL6 augmented / EAL6+



Security Requirements (ASE_REQ)

Security Functional Requirement	Dependencies	Fulfilled by security requirements	
FCS_COP.1/RSA-1 and FCS_COP.1/RSA-2	[FDP_ITC.1 or FDP_ITC.2 or FCS_CKM.1], FCS_CKM.4	Yes, see comment 4	
FCS_CKM.1/RSA-1 and FCS_CKM.1/RSA-2	[FCS_CKM.2 or FCS_COP.1],	Yes	
	FCS_CKM.4	Yes, see comment 4	
FCS_COP.1/ECDSA-1 and FCS_COP.1/ECDSA-2	[FDP_ITC.1 or FDP_ITC.2 or FCS_CKM.1], FCS_CKM.4	Yes, see comment 4	
FCS_CKM.1/EC-1 and FCS_CKM.1/EC-2	[FCS_CKM.2 or FCS_COP.1]	Yes	
	FCS_CKM.4	Yes, see comment 4	
FCS_COP.1/ECDH-1 and FCS_COP.1/ECDH-2	[FDP_ITC.1 or FDP_ITC.2 or FCS_CKM.1], FCS_CKM.4	Yes, see comment 4	
FCS_COP.1/TDES	[FDP_ITC.1 or FDP_ITC.2 or FCS_CKM.1], FCS_CKM.4	Yes, see comment 2	
FCS_COP.1/TDSCL	[FDP_ITC.1 or FDP_ITC.2 or FCS_CKM.1], FCS_CKM.4	Yes, see comment 2	
FCS_CKM.4/TDES	[FDP_ITC.1 or FDP_ITC.2 or FCS_CKM.1]	Yes, see comment 2	
FCS_COP.1/AES	[FDP_ITC.1 or FDP_ITC.2 or FCS_CKM1], FCS_CKM.4	Yes, see comment 2	
FCS_COP.1/AESCL	[FDP_ITC.1 or FDP_ITC.2 or FCS_CKM1], FCS_CKM.4	Yes, see comment 2	
FCS_COP.1/HCL	[FDP_ITC.1 or FDP_ITC.2 or FCS_CKM1], FCS_CKM.4	Yes, see comment 5	
FCS_CKM.4/AES	[FDP_ITC.1 or FDP_ITC.2 or FCS_CKM.1]	Yes, see comment 2	
FPT_TST.2	No dependencies	Yes	
FDP_ACC.1	FDP_ACF.1	Yes	
FDP_ACF.1	FMT_MSA.3, FDP_ACC.1	Yes	
FMT_MSA.3	FMT_MSA.1	Yes	
	FMT_SMR.1	NA, see comment 1	
FMT_MSA.1	[FDP_ACC.1 or FDP_IFC.1]	Yes	
	FMT_SMR.1	NA, see comment 1	
	FMT_SMF.1	Yes	
FMT_SMF.1	None	NA	
FMT_LIM.1/Loader	FMT_LIM.2/Loader	Yes	
FMT_LIM.2/Loader	FMT_LIM.1/Loader	Yes	
FTP_ITC.1	None	Yes, see comment 3	
FDP_UCT.1	[FPT_ITC.1 or FTP_TRP.1] [FDP_ACC.1 or FDP_IFC.1] Yes		
FDP_UIT.1	[FPT_ITC.1 or FTP_TRP.1] [FDP_ACC.1 or FDP_IFC.1]	Yes	
FDP_ACC.1/Loader	FMT_ACF.1/Loader	Yes	
FDP_ACF.1/Loader	FMT_MSA.3	Yes, see comment 3	

PUBLIC Security Target Lite

Common Criteria EAL6 augmented / EAL6+

Security Requirements (ASE_REQ)



Comment 1:

The dependency FMT_SMR.1 introduced by the two components FMT_MSA.1 and FMT_MSA.3 is considered to be satisfied because the access control specified for the intended TOE is not role-based but enforced for each subject. Therefore, there is no need to identify roles in form of a security functional requirement FMT_SMR.1.

End of comment.

Comment 2:

These requirements all address the appropriate management of cryptographic keys used by the specified cryptographic function and are not part of the PP [1]. Most requirements concerning key management shall be fulfilled by the environment since the Smartcard Embedded Software is designed for a specific application context and uses the cryptographic functions provided by the TOE.

For the security functional requirement FCS_COP.1/TDES and FCS_COP.1/AES the respective dependency FCS CKM.4 is fulfilled by the TOE.

For the security functional requirement FCS COP.1/TDSCL and FCS COP.1/AESCL the respective dependency FCS CKM.4/TDES and FCS CKM.4/AES are fullfilled by the Symmetric Cryptographic Library. The cryptographic key destruction can be done by overwriting the key register interfaces or by software reset of the SCP which provides immediate zeroing of all SCP hardware key registers. The Symmetric Cryptographic Library also destroys dynamic cipher block code object in the memory, which leads to the memory clearance and key destruction. Please refer also to the application notes 41 and 42 in the PP [1]. For the security functional requirement FCS_COP.1/TDES, FCS_COP.1/AES, FCS_CKM.4/TDES, FCS_CKM.4/AES, FCS_COP.1/TDSCL and FCS_COP.1/AESCL the dependencies FCS_CKM.1 or FDP_ITC.1 or FDP_ITC.2 have to be fulfilled by the environment because the TOE does not provide the accompanying functionality (e.g. generate and import keys). That mean, that the environment shall meet the requirements FCS_CKM.1, FDP_ITC.1 or FDP_ITC.2 as defined in [3], section 10.1 and 11.7.

The Symmetric Cryptographic Library is a delivery option. Therefore the TOE may come without this library. In the case of coming without this library the FCS_COP.1/TDSCL and FCS_COP.1/AESCL are not provided by the TOE. The IT environment has to fulfill the requirements of this section depending if the TOE comes with or without this library.

End of comment.

Comment 3:

The inter-TSF trusted channel SFR FTP_ITC.1 has no dependency and is provided as main purpose by the Flash Loader. The Flash Loader provides a distinct and independent communication channel with authenticated end points and protection from modification or disclosure.

The dependency FMT_MSA.3 introduced by the component FDP_ACF.1/Loader is considered to be not required, because the security attributes enforcing the Loader SFP are fixed by the IC manufacturer and no new objects under the control of the Loader SFP are created. The Loader SFP also does not create any new security attributes and the security attributes are fixed during the download process. Claim 371 of PP [9] applies.

End of comment.

Comment 4:

These requirements all address the appropriate management of cryptographic keys used by the specified cryptographic function and are not part of the PP [1]. Most requirements concerning key management shall be fulfilled by the environment since the Smartcard Embedded Software is designed for a specific application context and uses the cryptographic functions provided by the TOE.



Security Requirements (ASE_REQ)

For the security functional requirement FCS_COP.1/RSA-1, FCS_COP.1/RSA-2, FCS_COP.1/ECDSA-1, FCS_COP.1/ECDSA-2, FCS_COP.1/ECDH-1 and FCS_COP.1/ECDH-2 the respective dependency FCS_CKM.1 has to be fulfilled by the TOE with the security functional requirement FCS_CKM.1/RSA-1 (for FCS_COP.1/RSA-1) and FCS_CKM.1/RSA-2 (for FCS_COP.1/RSA-2) and FCS_CKM.1/EC-1 (for FCS_COP.1/ECDSA-1 and FCS_COP.1/ECDH-1) and FCS_CKM.1/EC-2 (for FCS_COP.1/ECDSA-2 and FCS_COP.1/ECDH-2) as defined in section 7.1.4. The respective dependency FCS_CKM.4 has to be fulfilled by the environment because the TOE does not provide the functionality to delete keys. That mean, that the environment shall meet the requirement FCS_CKM.4 as defined in [3], section 10.1. Additionally the requirement FCS_CKM.1 can be fulfilled by the environment as defined in [3], section 10.1.

For the security functional requirement FCS_CKM.1/RSA-1, FCS_CKM.1/RSA-2, FCS_CKM.1/EC-1 and FCS_CKM.1/EC the respective dependency FCS_COP.1 is fulfilled by the TOE. The respective dependency FCS_CKM.4 has to be fulfilled by the environment because the TOE does not provide this functionality. That mean, that the environment shall meet the requirement FCS_CKM.4 as defined in [3], section 10.1.

The cryptographic libraries RSA and EC are delivery options. Therefore the TOE may come with free combinations of or even without these libraries. In the case of coming without one or any combination of the cryptographic libraries RSA and EC, the TOE does not provide the Additional Specific Security Functionality Rivest-Shamir-Adleman Cryptography (RSA) and/or Elliptic Curve Cryptography (EC). The IT environment has to fulfill the requirements of this section depending if the TOE comes with or without a/the library/ies.

End of comment.

Comment 5:

The secure hash digest computation is a keyless operation. For this reason there are no dependencies regarding key generation and destruction.

End of comment.



Security Requirements (ASE_REQ)

6.3.2 Rationale of the Assurance Requirements

The chosen assurance level EAL6 is augmentation with the requirements coming from ALC_FLR.1. In Table 8 the different assurance levels are shown as well as the augmentations. The augmentations are in compliance with the Protection Profile [1].

An assurance level EAL6 with the augmentations ALC_FLR.1 is required for this type of TOE since it is intended to defend against **highly sophisticated attacks** without protective environment over a targeted long life time. Thereby, the TOE must withstand attackers with high attack potential, which is achieved by fulfilling the assurance class AVA_VAN.5.

In order to provide a meaningful level of assurance and that the TOE provides an adequate level of defense against such high potential attacks, the evaluators have access to all information regarding the TOE including the TSF internals, the low level design and source code including the testing of the modular design. Additionally the mandatory technical document "Application of Attack Potential to Smartcards" [10] shall be taken as a basis for the vulnerability analysis of the TOE.

Due to the targeted long life time of the Infineon Technologies products, a comprehensive flaw remediation process and database is in place to maintain the TOE also in future. Reported flaws of any kind, meaning, regardless whether the flaws reported have a more directed towards quality, functional or security, are tracked by a dedicated database and related processes.

And more, in order to continuously improve also future products reported flaws are analyzed whether they could affect also future products. Due to its overall importance for future development, the assurance class ALC_FLR.1 is included in this certification process.

This evaluation assurance package was selected to permit a developer gaining maximum assurance from positive security engineering based on good commercial practices as well as the assurance that the TOE is maintained during its targeted life time. The evaluation assurance package follows the EAL6 assurance classes as given in [4].

6.3.2.1 ALC_FLR.1 Basic Flaw Remediation

Flaws of any kind are entered into a dedicated database with related processes to solve those.

At the point in time where a flaw is entered, it is automatically logged who entered a flaw and who is responsible for solving it. In addition, it is also documented if, when and how an individual flaw has been solved.

Flaws are prioritized and assigned to a responsibility.

The assurance class ALC_FLR.1 has no dependencies.



TOE Summary Specification (ASE_TSS)

7 TOE Summary Specification (ASE_TSS)

The product overview is given in section 2.1. In the following the Security Features are described and the relation to the security functional requirements is shown.

The TOE is equipped with following Security Features to meet the security functional requirements:

SF_DPM Device Phase ManagementSF_PS Protection against snooping

SF_PMA Protection against Modifying Attacks
 SF_PLA Protection against Logical Attacks

• SF_CS Cryptographic Support

The following description of the Security Features is a complete representation of the TSF.

7.1 SF_DPM: Device Phase Management

The life cycle of the TOE is split-up in several phases. Chip development and production (phase 2, 3, 4) and final use (phase 4-7) is a rough split-up from TOE point of view. These phases are implemented in the TOE as test mode (phase 3) and user mode (phase 4-7).

In addition, chip identification modes are implemented being active in all TOE life cycle phases. The chip identification data (O.Identification) is stored in a in the not changeable configuration page area of the SOLID FLASH™ NVM. During this first data programming, the TOE is still in the secure environment and in Test Mode.

The covered security functional requirement is FAU_SAS.1 "Audit storage", FDP_ITT.1 "Basic internal transfer proection" and FPT_ITT.1 "Basic internal TSF data transfer protection".

During start-up of the TOE the decision for one of the various operation modes is taken dependent on phase identifiers. The decision of accessing a certain mode is defined as phase entry protection. The phases follow also a defined and protected sequence. The sequence of the phases is protected by means of authentication.

The covered security functional requirements are FMT_LIM.1"Limited Capabilities" and FMT_LIM.2 "Limited availability".

During the production phase (phase 3 and 4) or after the delivery to the user (phase 5 or phase 6), the TOE provides the possibility to download, after a successful authentication process, a user specific encryption key and user data into the empty (erased) SOLID FLASH™ NVM area as specified by the associated control information of the Flash Loader software. This process is only possible after a successful mutual authentication process of the external entity and the TOE itself.

In case the user has ordered TOE derivatives without Flash Loader, the user data download by the user (phase 5 or phase 6) is disabled and all user data of the Composite TOE has been lashed (downloaded) on the TOE at Infineon premises. In both cases the integrity of the loaded data is checked with a hashing. The data to be loaded is transferred always in encrypted form.

After finalizing the load operation and prior delivery to the end-user, the Flash Loader shall be permanently deactivated. The permanent deactivation is named locking and is a user obligation documented in the user guidance. This locking removes any possibility to use or reactivate the Flash Loader.

The covered security functional requirement are FMT_LIM.1/Loader "Limited capabilities", FMT_LIM.2/Loader "Limited availability-Loader", FIA_API.1 "Authentication Proof of Identity", FTP_ITC.1 "Inter-TSF trusted channel", FDP_UCT.1 "Basic data exchange confidentiality", FDP_UIT.1 "Data exchange integrity, FDP_ACC.1/ "Loader Subset access control – Loader" and FDP_ACF.1/Loader "Security attribute based access control – Loader".

The Flash Loader related security functional requirements FIA_API.1, FTP_ITC.1, FDP_UCT.1, FDP_UIT.1, FDP_ACC.1/Loader and FDP_ACF.1/Loader apply only at TOE products coming with activated Flash Loader



TOE Summary Specification (ASE_TSS)

enabled for user data download by the user. In other cases the Flash Loader is not available anymore and the user data download is completed.

In addition, during each start-up of the TOE the address ranges, belonging memory keys and access rights are initialized by the Boot Software (BOS) with predefined values. After entering a dedicated phase in the life cycle the operation of the TOE is always controlled and limited by the encryption functionality of the Memory Encryption/Decryption Unit (MED).

The covered security functional requirements are FDP_ACC.1 "Subset access control", FDP_ACF.1 "Security attribute based access contol", FMT_SMF.1 "Specification of Management functions", FMT_MSA.1 "Management of security attributes", FMT_MSA.3 "Static attribute initialization", FMT_LIM.1 "Limited capabilities" and FMT_LIM.2 "Limited capabilities".

The **SF_DPM** "Device Phase Management" covers the security functional requirements FAU_SAS.1, FMT_LIM.1, FMT_LIM.2, FDP_ITT.1, FPT_ITT.1, FMT_LIM.1/Loader, FMT_LIM.2/Loader, FIA_API.1, FTP_ITC.1, FDP_UCT.1, FDP_UIT.1, FDP_ACC.1, FDP_ACF.1, FMT_SMF.1, FMT_MSA.1, FDP_ACC.1/Loader and FDP_ACF.1/Loader.

7.2 SF_PS: Protection against Snooping

Several mechanisms protect the TOE against snooping the design or the user data during operation and even if it is out of operation (power down).

The entire design is kept in a non standard way to prevent attacks using standard analysis methods. Important parts of the chip are especially designed to counter leakage or side channel attacks like DPA/SPA or EMA/DEMA. Therefore, even the physical data gaining is difficult to perform, since timing and current consumption is independent of the processed data. In the design a number of components are automatically synthesized and mixed up to disguise an attacker and to make an analysis more difficult.

The covered security functional requirement is FPT PHP.3 "Resistance to physical attack".

A further protective design method used is secure wiring. All security critical wires have been identified and protected by special routing measures against probing. Additionally the wires are embedded into shield lines and used as normal signal lines for operation of the chip to prevent successful probing.

The covered security functional requirements are FPT_PHP.3 "Resistance to physical attack", FPT_ITT.1 "Basic internal TSF data transfer protection", FPT_FLS.1 "Failure with preservation of secure state" and FDP_ITT.1 "Basic internal transfer protection".

All memories present on the TOE (SOLID FLASH™ NVM, ROM, RAM) are encrypted and additionally the memory addresses are scrambled, using individual keys assigned by complex key management and the Cache memory is masked. The encryption of the memory content is done by the MED using a proprietary cryptographic algorithm and a complex key management providing protection against cryptographic analysis attacks. This means that the SOLID FLASH™ NVM, RAM, ROM are encrypted with module dedicated and derived keys. The only key remaining static over the product life cycle is the specific ROM key changing from mask to mask. Additionally a chip individual scrambling of the memory addresses is active.In case of security critical error a security alarm is generated and the TOE ends up in a secure state.

The covered security functional requirements are FPT_PHP.3 "Resistance to physical attack", FDP_ITT.1 "Basic internal transfer protection", FDP_IFC.1 "Subset information flow control", FPT_ITT.1 "Basic internal TSF data transfer protection", FDP_SDC.1 "Stored data confidentiality" and FPT_FLS.1 "Failure with preservation of secure state".

In addition the data transferred over the peripheral bus to and from (bi-directional encryption) the CPU, Coprocessor (Crypto2304T and SCP), the special SFRs and the peripheral devices CRC and HRNG are transported masked with an automatically dynamic mask change.

The function Trash Register Writes can be activated by the user to hide the fact if a register has been written.



TOE Summary Specification (ASE_TSS)

The covered security functional requirements are FDP_IFC.1 "Subset information flow control", FPT_PHP.3 "Resistance to physical attack", FPT_ITT.1 "Basic internal TSF data transfer protection", FPT_FLS.1 "Failure with preservation of secure state", FDP_SDC.1 "Stored data confidentiality" and FDP_ITT.1 "Basic internal transfer protection".

The **SF_PS** "Protection against Snooping" covers the security functional requirements FPT_PHP.3, FDP_SDC.1, FDP_IFC.1, FPT_ITT.1, FPT_FLS.1 and FDP_ITT1.

7.3 SF_PMA: Protection against Modifying Attacks

The TOE is equipped with an error detection mechanism for protecting the RAM, an error correction code (ECC) realized in the SOLID FLASH™ NVM and a parity protection for the Cache. In case of any bit errors detected in the RAM, a security alarm is triggered, in terms of single bit errors detected in the SOLID FLASH™ NVM the errors are automatically corrected. The cache has additional mechanisms implemented to detect modifications and to protect the confidentiality of the data.

The covered security functional requirements are FDP_SDC.1 "Stored data confidentiality", FRU_FLT.2 "Limited fault tolerance", FDP_PHP.3 "Resistance to physical attack" and FDP_SDI.2 "Stored data integrity monitoring and action".

The TOE is protected against fault and modifying attacks. In the case that a physical manipulation or a physical probing attack is detected, the processing of the TOE is immediately stopped and the TOE enters a secure state called security reset.

The covered security functional requirements are FPT_FLS.1 "Failure with preservation of secure state", FPT_PHP.3 "Resistance to physical attack" and FPT_TST.2 "Subset TOE security testing".

The Online Configuration Check (OCC) function is used for the protection of Special Function Registers (SFR), i.e. it controls the modification of relevant SFR settings. The covered security functional requirements are FPT_FLS.1 "Failure with preservation of secure state" and FPT_PHP.3 "Resistance to physical attack".

As physical effects or manipulative attacks may also address the program flow of the user software, two watchdog timers each with a check point register function are implemented. This feature allows the user to check the correct processing time and the integrity of the program flow of the user software.

The Instruction Stream Signature Checking (ISS), which is an optional feature, calculates a hash about all executed instructions and automatically checks the correctness of this hash value. If the code execution follows an illegal path an alarm is triggered.

Another measure against modifying and perturbation respectively differential fault attacks (DFA) is the implementation of backward calculation in the SCP. By this induced errors are discovered.

The covered security functional requirements are FDP_ITT.1 "Basic internal transfer protection", FDP_IFC.1 "Subset information flow control", FPT_ITT.1 "Basic internal TSF data transfer protection", FPT_FLS.1 "Failure with preservation of secure state" and FPT_PHP.3 "Resistance to physical attack".

During start up, the TOE performs various configurations and subsystem tests. After the start up has finished, the operating system or the application can activate the testfunctions (UMSLC), provided by specific Special Function Registers, also during normal operation. These testfunctions can be used to check the alarm lines and/or functions and sensors for correct operation as given in the 32-bit Security Controller - V07 Hardware Reference Manual [7].

As attempts to modify the security features will be detected from the test, the covered security functional requirement is FPT_TST.2 "Subset TOE security testing".

The correct function of the TOE is only given in the specified range of the environmental operating parameters. To prevent an attack exploiting that circumstance the TOE is equipped with a temperature sensor, voltage sensor, frequency sensor and backside light detection. The TOE falls into the defined secure state in case of a specified range violation. The defined secure state causes the chip internal reset process.



TOE Summary Specification (ASE_TSS)

Note that the specified range checking can only work when the TOE is running and cannot prevent reverse engineering.

The covered security functional requirements are FPT_PHP.3 "Resistance to physical attack" and FPT_FLS.1 "Failure with preservation of secure state".

If the optional Hardware Support Library (HSL) is part of the TOE, and the service routines for the tearing safe write into the SOLID FLASH™ NVM covered by the operation "Inplace Update" as outlined in the version specific user guidance document HSL [60], the TOE behavior is protected against sudden power off events and its behavior is tearing safe.

In this case tearing safe implements an atomicity in the concerned operations resulting that if the process of writing to the SOLID FLASH™ NVM is interrupted by an accidental or intentional power loss or reset, the SOLID FLASH™ NVM data will be either the original data or will be in the new data. The interruption possibly involves some recovery steps that have to be taken before the data is accessed. After successful completion of the concerned operations the relevant data are always in a defined status. If errors are detected during the processing a secure state is entered.

The covered security functional requirements are FPT_PHP.3 "Resistance to physical attack" and FPT_FLS.1 "Failure with preservation of secure state".

The **SF_PMA** "Protection against Modifying Attacks" covers the security functional requirements FPT_PHP.3, FDP_IFC.1, FPT_ITT.1, FDP_ITT.1, FPT_TST.2, FDP_SDI.2, FDP_SDC.1, FRU_FLT.2 and FPT_FLS.1.

7.4 SF_PLA: Protection against Logical Attacks

The memory model of the TOE provides two distinct, independent levels called the privileged mode and user mode and the possibility to define up to eight memory regions with different access rights enforced by the Management Protection Unit (MPU). This gives the user software the possibility to define different access rights for the regions 0 to 7 at the user mode. In the case of an access violation the MPU will trigger a trap. The privileged mode has access to all regions at the user mode. The user mode has no access to the privileged mode. The policy of setting up the MPU and specifying the memory ranges for the regions (0 to 7) is defined from the user software.

The covered security functional requirements are FDP_ACC.1 "Subset access control", FDP_ACF.1 "Security attribute based access control", FMT_MSA.1 "Management of security attributes", FMT_MSA.3 "Static attribute initialisation", FPT_FLS.1 "Failure with preservation of secure state" and FMT_SMF.1 "Specification of Management functions".

The **SF_PLA** "Protection against Logical Attacks" covers the security functional requirements FDP_ACC.1, FDP_ACF.1, FMT_MSA.1, FMT_MSA.3, FPT_FLS.1 and FMT_SMF.1.

7.5 SF_CS: Cryptographic Support

The TOE is equipped with several hardware accelerators and software modules to support the standard symmetric and asymmetric cryptographic operations. This security function is introduced to include the cryptographic operation in the scope of the evaluation as the cryptographic function respectively mathematic algorithm itself is not used from the TOE security policy. On the other hand these functions are of special interest for the use of the hardware as platform for the software. The components are a coprocessor, as well as the SCP based Symmetric Cryptographic Library (SCL) supporting the DES and AES algorithms and a combination of a coprocessor and software modules to support RSA cryptography, RSA key generation, ECDSA signature generation and verification, ECDH key agreement, EC public key calculation and public key testing, and AES and TDES cryptography.

Security Target Lite

Common Criteria EAL6 augmented / EAL6+





Note that the additional function of the EC library, ECC_ADD, providing the primitive elliptic curve operations, does not add specific security functionality and that the according user guidance abbreviates the Elliptic Curve cryptographic functions with ECC.

Note 34

The cryptographic libraries HCL, RCL, SCL, RSA and EC library are delivery options. Therefore the TOE may come with free combinations of or even without these libraries. In the case of coming without one or any combination of the cryptographic libraries RSA and EC, the TOE does not provide the Additional Specific Security Functionality Rivest-Shamir-Adleman Cryptography (RSA) and/or Elliptic Curve Cryptography (EC). In the case of coming without the SCL library the TOE does not provide FCS_COP.1/TDSCL and FCS_COP.1/AESCL functionality. In the case of coming without the HCL library the TOE does not provide FCS_COP.1/HCL functionality. In the case of coming without the RCL library the TOE does not provide FCS_RNG.1/DRBG functionality. End of note.

Note 35:

This TOE can come with both crypto coprocessors accessible, or with a blocked SCP, or with a blocked Crypto2304T, or with both cryptographic coprocessors blocked. The blocking depends on the customer demands prior to the production of the hardware. In case the SCP is blocked, no AES and DES computation supported by hardware is possible. In case the Crypto2304T is blocked, no RSA and EC computation supported by hardware is possible. No accessibility of the deselected cryptographic coprocessor is without impact on any other security policy of the TOE; it is exactly equivalent to the situation where the user decides just not to use the cryptographic coprocessors. End of note.

7.5.1 Triple DES

The FCS_COP.1/TDES, which features are described in the following, is implemented by directly programming the hardware registers of the symmetric coprocessor. The TOE supports the encryption and decryption in accordance with the specified cryptographic algorithm Triple Data Encryption Standard (TDES) with cryptographic key sizes of 112 or 168 bit meeting the standards:

- National Institute of Standards and Technology (NIST), SP 800-67 [S4].

The TOE implements the following alternative block cipher modes for the user:

the Electronic Codebook Mode (ECB), the Cipher Block Chaining Mode (CBC), the Cipher Block Chaining Mode Message Authentication Code (CBC-MAC) and the CBC-MAC- encrypt-last-block (CBC-MAC-ELB).

The CBC-MAC and CBC-MAC-ELB complies with the standard:

- ISO/IEC 9797-1:2011, Part 1 [S14].

The implementation of ECB and CBC modes follow the standard:

- National Institute of Standards and Technology (NIST), SP 800-38A [S5].

The FCS_COP.1/TDSCL, which features are described in the following, is implemented by using the interface of the optional SCL library. The SCL contains additional software countermeasures to harden the restance against side channel and fault attacks. The TOE supports the encryption and decryption in accordance with the specified cryptographic algorithm Triple Data Encryption Standard (TDES) with cryptographic key sizes of 168 bit meeting the standards:

- National Institute of Standards and Technology (NIST), SP 800-67 [S4].

The TOE implements the following alternative block cipher modes for the user:

Security Target Lite

Common Criteria EAL6 augmented / EAL6+

TOE Summary Specification (ASE_TSS)



the Electronic Codebook Mode (ECB), the Cipher Block Chaining Mode (CBC), the Counter Mode (CTR), the Cipher Block – Feedback Mode (CFB), the CMAC, the Retail-MAC and the Propagating Cipher Block Chaining (PCBC) Mode.

The implementation of ECB, CBC, CFB and CTR modes follow the standard:

- National Institute of Standards and Technology (NIST), SP 800-38A [S5].

The implementation of the CMAC follow the standard:

- National Institute of Standards and Technology (NIST), SP 800-38B [S7].

The implementation of the Retail-MAC follow the standard:

- ISO/IEC 9797-1:2011, Part1 [S14].

The PCBC mode refers to the standard:

- Bruce Schneier, Applied Cryptography, Second Edition, John Wiley & Sons, 1996 [S23].

This standard should be implemented considering the 32-bit Security Controller – V07 Security Guidelines [23] only.

The key destruction as required by FCS_CKM.4/TDES can be done by overwriting the key register interfaces or by software reset of the SCP which provides immediate zeroing of all SCP key registers.

Please consider also the statement of section 6.1.4.1.

The covered security functional requirements are FCS_COP.1/TDES, FCS_COP.1/TDSCL and FCS_CKM.4/TDES.

7.5.2 AES

The FCS_COP.1/AES is implemented by directly programming the hardware registers of the symmetric coprocessor. The TOE supports the encryption and decryption in accordance with the specified cryptographic algorithm Advanced Encryption Standard (AES) and cryptographic key sizes of 128 bit or 192 bit or 256 bit that meet the standard,:

- FIPS 197 [S8].

The TOE implements the following alternative block cipher modes for the user:

the Electronic Codebook Mode (ECB), the Cipher Block Chaining Mode (CBC), the Cipher Block Chaining Mode Message Authentication Code (CBC-MAC) and the CBC-MAC- encrypt-last-block (CBC-MAC-ELB).

The implementation of CBC-MAC and CBC-MAC-ELB complies with the standard:

- ISO/IEC 9797-1:2011, Part 1 [S14].

The implementation of ECB and CBC complies with the standard:

- National Institute of Standards and Technology (NIST) SP 800-38A [S5].

The FCS_COP.1/AESCL, which features are described in the following, is implemented by using the interface of the optional SCL library. The SCL contains additional software countermeasures to harden the restance against side channel and fault attacks. The TOE supports the encryption and decryption in accordance with the specified cryptographic algorithm Advanced Encryption Standard (AES) and cryptographic key sizes of 128 bit or 192 bit or 256 bit that meet the standard:

- FIPS 197 [S8].

The TOE implements the following alternative block cipher modes for the user:

Security Target Lite

Common Criteria EAL6 augmented / EAL6+





the Electronic Codebook Mode (ECB), the Cipher Block Chaining Mode (CBC), the Counter Mode (CTR), the Cipher Feedback Mode (CFB), the CMAC, and the Propagating Cipher Block Chaining Mode (PCBC).

The implementation of ECB, CBC, CTR and CFB modes complies with the standard:

- National Institute of Standards and Technology (NIST) SP 800-38A [S5].

The implementation of the CMAC mode follow the standard:

- National Institute of Standards and Technology (NIST), SP 800-38B [S7].

The implementation of PCBC mode complies with the standard:

- Bruce Schneier, Applid Cryptography, Second Edition, John Wiley & Sons, 1996 [S23].

This standard should be implemented considering the 32-bit Security Controller – V07 Security Guidelines [23] only.

The key destruction as required by FCS_CKM.4/AES can be done by overwriting the key register interfaces or by software reset of the SCP which provides immediate zeroing of all SCP key registers.

Please consider also the statement of section 6.1.4.1.

The covered security functional requirement is FCS_COP.1/AES, FCS_COP.1/AESCL and FCS_CKM.4/AES.

7.5.3 RSA

Encryption, Decryption, Signature Generation and Verification

The TSF shall perform encryption and decryption in accordance with a specified cryptographic algorithm Rivest-Shamir-Adleman (RSA) and cryptographic key sizes 1024 - 4224 bits that meet the following standards:

Encryption:

- 1. According to section "5.1.1 RSAEP" in PKCS#1 [S9]:
 - Supported for $n < 2^{2048+64}$
 - 5.1.1(1) not supported
- 2. According to section "8.2.2 IEFEP-RSA" in IEEE 1363 [S10]:
 - Supported for $n < 2^{2048+64}$

Decryption (with or without CRT):

- 1. According to section "5.1.2 RSADP" in PKCS#1 [S9], for u = 2, i.e., without any (ri;di; ti); i > 2:
 - 5.1.2(1) not supported
 - 5.1.2(2.a) supported for $n < 2^{2048+64}$
 - 5.1.2(2.b) supported for $p_q < 2^{4096+128}$
 - 5.1.2(2.b) (ii)&(v) not applicable due to u = 2
- 2. According to section "8.2.3 IFDP-RSA" in IEEE 1363 [S10]:
 - 8.2.1(I) supported for $n < 2^{2048+64}$
 - 8.2.1(II) supported for p x q $< 2^{4096+128}$
 - 8.2.1(III) not supported

Signature Generation (with or without CRT):

Security Target Lite

Common Criteria EAL6 augmented / EAL6+

TOE Summary Specification (ASE_TSS)



- 1. According to section "5.2.1 RSASP1" in PKCS#1 [S9], for u = 2, i.e., without any (ri, di, ti), i > 2,
 - 5.2.1(1) not supported
 - 5.2.1(2.a) supported for $n < 2^{2048+64}$
 - 5.2.1(2.b) supported for p x q $< 2^{4096+128}$
 - 5.2.1(2.b) (ii)&(v) not applicable due to u = 2
- 2. According to section "8.2.4 IFSP-RSA1" in IEEE 1363 [S10]:
 - 8.2.1(I) supported for $n < 2^{2048+64}$
 - 8.2.1(II) supported for p x q $< 2^{4096+128}$
 - 8.2.1(III) not supported

Signature Verification:

- 1. According to section "5.2.2 RSAVP1" in PKCS#1 [S9]:
 - Supported for $n < 2^{4096+128}$
 - 5.2.2(1) not supported
- 2. According to section "8.2.5 IFVP-RSA1" in IEEE 1363 [S10]:
 - Supported for $n < 2^{4096+128}$
 - 8.2.5(1) not supported

Please consider also the statement of section 6.1.4.1.

The covered security functional requirement are FCS_COP.1/RSA-1 and FCS_COP.1/RSA-2.

Asymmetric Key Generation

The TSF shall generate cryptographic keys in accordance with a specified cryptographic key generation algorithm RSA specified in PKCS#1 and specified cryptographic key sizes of 1024 - 4224 bits that meet the following standard:

- 1. According to sections 3.1 and 3.2 in PKCS#1 [S9],
- for u = 2, i.e., without any (ri;di; ti); i > 2:
 - 3.1 supported for n < 2 4096+128
 3.2.(1) supported for n < 2 2048+64
 - 3.2.(2) supported for p x q $< 2^{4096+128}$
- 2. According to section 8.1.3.1 in IEEE 1363 [S10]:
 - 8.1.3.1(I) supported for $n < 2^{2048+64}$
 - 8.1.3.1(II) supported for p x q $< 2^{4048+128}$
 - 8.1.3.1(I) supported for p x q < $2^{2048+64}$

Note 36:

For easy integration of RSA functions into the user's operating system and/or application, the library contains single cryptographic functions respectively primitives which are compliant to the standard. The primitives are referenced above. Therefore, the library supports the user to develop an application representing the standard if required.

Please consider also the statement of section 6.1.4.1.

End of note.

The covered security functional requirement are FCS_CKM.1/RSA-1 and FCS_CKM.1/RSA-2.

Security Target Lite

Common Criteria EAL6 augmented / EAL6+



TOE Summary Specification (ASE_TSS)

The covered security functional requirements are FCS_COP.1/RSA-1, FCS_COP.1/RSA-2, FCS_CKM.1/RSA-1 and FCS_CKM.1/RSA-2.

7.5.4 Elliptic Curves EC

The certification covers the standard Brainpool [S2] and NIST [S1] Elliptic Curves with key lengths of 160, 163, 192, 224, 233, 256, 283, 320, 384, 409, 512 or 521 Bits. Note that numerous other side channel attack resistant curve types exist, which the user optionally can add in the composition certification process.

All curves are based on finite field GF(p) with size $p \in \lfloor 2^{41-1}; 2^{521} \rfloor$ as well as curves based on a finite field $GF(2^n)$ with size $n \in \lfloor 41-1; 521 \rfloor$ are supported.

Signature Generation and Verification

The TSF shall perform signature generation and signature verification in accordance with a specified cryptographic algorithm ECDSA and cryptographic key sizes 160, 163, 192, 224, 233, 256, 283, 320, 384, 409, 512 or 521 bits that meet the following standard:

ECDSA Signature Generation:

- 1. According to section "7.3 Signing Process" in ANSI X9.62 [S11]:
 - Step d) and e) not supported.
 - The output of step e) has to be provided as input to our function by the caller.
 - Deviation of step c) and f):
- The jumps to step a) were substituted by a return of the function with an error code, the jumps are emulated by another call to our function.
- 2. According to section "6.4.3 Signature process" in ISO/IEC 14888-3 [S13]:
 - 6.4.3.3 not supported.
 - 6.4.3.5 not supported:
 - the hash-code H of the message has to be provided by the caller as input to our function.
 - 6.4.3.7 not supported.
 - 6.4.3.8 not supported.
- 3. According to section "7.2.7 ECSP-DSA" in IEEE 1363 [S10]:
 - Deviation of step (3) and (4):
- The jumps to step 1, were substituted by a return of the function with an error code, the jumps are emulated by another call to our function.

ECDSA Signature Verification:

- 1. According to section "7.4.1 Verification with the Publix Key" in ANSI X9.62–2005 [S11]
 - Step b) and c) not supported.
 - The output of step c) has to be provided as input to our function by the caller.
 - Deviation of step d):
 - Beside noted calculation, our algorithm adds a random multiple of BasepointOrder n to the calculated values u1 and u2.
- 2. According to section "6.4 Signature Verification Process" in ISO/IEC 14888-3 [S13]:
 - 6.4.4.2 not supported.

Security Target Lite

Common Criteria EAL6 augmented / EAL6+



TOE Summary Specification (ASE_TSS)

- 6.4.4.3 not supported:
 - the hash-code H of the message has to be provided by the caller as input to our function.
- 3. According to section "7.2.8 ECVP-DSA" in IEEE 1363 [S10].

Please consider also the statement of section 6.1.4.1.

The covered security functional requirement are FCS_COP.1/ECDSA-1 and FCS_COP.1/ECDSA-2.

Asymmetric Key Generation

The TSF shall generate cryptographic keys in accordance with a specified cryptographic key generation algorithm Elliptic Curve EC specified in ANSI X9.62-2005 and ISO/IEC 14888-3:2006 and specified cryptographic key sizes 160, 163, 192, 224, 233, 256, 283, 320, 384, 409, 512 or 521 bits bits that meet the following standard:

ECDSA Key Generation:

- 1. According to appendix "A.4.3 Elliptic Curve Key Pair Generation" in ANSI X9.62 [S11]:
 - Optional cofactor h is not supported.
- 2. According to section "6.4.2 Generation of signature key and verification key" in ISO/IEC 14888-3 [S13].
- 3. According to appendix "A.16.9 An algorithm for generating EC keys" in IEEE 1363-2000 [S10].

Please consider also the statement of section 6.1.4.1.

The covered security functional requirement are FCS_CKM.1/EC-1 and FCS_CKM.1/EC-2.

Asymmetric Key Agreement

The TSF shall perform elliptic curve Diffie-Hellman key agreement in accordance with a specified cryptographic algorithm ECDH and cryptographic key sizes 160, 163, 192, 224, 233, 256, 283, 320, 384, 409, 512 or 521 bits that meet the following standard:

Diffie-Hellmann Key Agreememt

- 1. According to section "5.4.1 Standard Diffie-Hellman Primitive" in ANSI X9.63 [S3]:
 - Unlike section 5.4.1(3), our implementation not only returns the x-coordinate of the shared secret, but rather the x-coordinate and y-coordinate.
- 2. According to section "Appendix D.6 Key agreement of Diffie-Hellman type" in ISO/IEC 11770-3: [S12]:
 - The function enables the operations described in the appendix D.6.
- 3. According to section "7.2.1 ECSVDP-DH" in IEEE 1363 [S10]:
 - Unlike section 7.2.1, our implementation not only returns the x-coordinate of the shared secret, but rather the x-coordinate and y-coordinate.

Please consider also the statement of section 6.1.4.1.

The covered security functional requirement are FCS_COP.1/ECDH-1 and FCS_COP.1/ECDH-2.

Note 37:

For easy integration of EC functions into the user's operating system and/or application, the library contains single cryptographic functions respectively primitives which are compliant to the standard. The primitives are referenced above. Therefore, the library supports the user to develop an application representing the standard if required.

End of note.

The covered security functional requirements are FCS_COP.1/ECDSA-1, FCS_COP.1/ECDSA-2, FCS_CKM.1/EC-1, FCS_CKM.1/EC-2, FCS_COP.1/ECDH-1 and FCS_COP.1/ECDH-2.



TOE Summary Specification (ASE_TSS)

7.5.5 Hash Cryptographic Library

The order option Hash Cryptographic Library (HCL) provides the protected computation of a secure hash digest upon provided user data.

The HCL covers the cryptographic security functional requirement:

FCS_COP.1/HCL

The implemented cryptographic standard applies the following standard:

• NIST FIPS PUB 180-4 [S25]

7.5.6 Random Number Generator

Random data is essential for cryptography as well as for security mechanisms. The TOE is equipped with a Hybrid Physical True Random Number Generator (hybrid PTRNG, FCS_RNG.1). The random data can be used from the Smartcard Embedded Software and is also used from the security features of the TOE, i.e. masking. The HPRNG implements various topological means, masked bus interface, is self-checking and can be actively checked by the user.

The produced genuine random numbers are available as a security service for the user and are also used for internal purposes. The hybrid PTRNG operates in the following modes of operation:

- True Random Number Generation, meeting [6] PTG.2
- Hybrid Random Number Generation, meeting [6] PTG.3
- Deterministic Random Number Generation meeting [6] DRG.3
- Deterministric DRBG Random Number Generation meeting [6] DRG.3
- Key Stream Generation meeting [6] DRG.2

The hybrid PTRNG and the optional RCL library covers the security functional requirements FCS_RNG.1 "Random Number Generation" (FCS_RNG.1/TRNG, FCS_RNG.1/HPRG, FCS_RNG.1/DRNG, FCS_RNG.1/KSG, FCS_RNG.1/DRBG), FPT_PHP.3 "Resistance to physical attack", FDP_ITT.1 "Basic internal transfer protection", FPT_ITT.1 "Basic internal TSF data transfer protection" and FPT_FLS.1 "Failure with preservation of secure state".

The **SF_CS** "Cryptographic Support" covers the security functional requirements FCS_COP.1/TDES, FCS_COP.1/TDSCL, FCS_CKM.4/TDES, FCS_COP.1/AES, FCS_COP.1/AESCL, FCS_CKM.4/AES, FCS_COP.1/RSA-1, FCS_COP.1/RSA-2, FCS_CCM.1/RSA-1, FCS_CKM.1/RSA-2, FCS_COP.1/ECDSA-1, FCS_COP.1/ECDSA-2, FCS_CKM.1/EC-1, FCS_CKM.1/EC-2, FCS_COP.1/ECDH-1, FCS_COP.1/ECDH-2, FCS_COP.1/HCL, FPT_PHP.3, FDP_ITT.1, FPT_ITT.1, FPT_FLS.1, FCS_RNG.1/TRNG, FCS_RNG.1/HPRG, FCS_RNG.1/DRNG, FCS_RNG.1/KSG and FCS_RNG.1/DRBG.



TOE Summary Specification (ASE_TSS)

7.6 Assignment of Security Functional Requirements to TOE's Security Functionality

The justification and overview of the mapping between security functional requirements (SFR) and the TOE's security functionality (SF) is given in sections the sections above. The results are shown in the table below. The security functional requirements are addressed by at least one relating security feature.

The various functional requirements are often covered manifold. As described above the requirements ensure that the TOE is checked for correct operating conditions and if a not correctable failure occurs that a stored secure state is achieved, accompanied by data integrity monitoring and actions to maintain the integrity although failures occurred. An overview is given in the table below.

Table 7 Mapping of SFR and SFSF

Security Functional Requirement	SF_DPM	SF_PS	SF_PMA	SF_PLA	SF_CS
FAU_SAS.1	X				
FMT_LIM.1	X				
FMT_LIM.2	X				
FDP_ACC.1	X			X	
FDP_ACF.1	X			X	
FTP_ITC.1	X				
FDP_UCT.1	X				
FIA_API.1	X				
FMT_LIM.1/Loader	X				
FMT_LIM.2/Loader	X				
FDP_UIT.1	X				
FDP_ACC.1/Loader	X				
FDP_ACF.1/Loader	X				
FPT_PHP.3		X	X		X
FDP_ITT.1	X	X	X		X
FPT_ITT.1	X	X	X		X
FDP_SDC.1		X	X		
FDP_SDI.2			X		
FDP_IFC.1		X	X		
FMT_MSA.1	X			X	
FMT_MSA.3	X			X	
FMT_SMF.1	X			X	
FRU_FLT.2			X		
FPT_TST.2			X		

PUBLIC Security Target Lite

Common Criteria EAL6 augmented / EAL6+



TOE Summary Specification (ASE_TSS)

FPT_FLS.1	X	X	X	X
FCS_RNG.1/TRNG				X
FCS_RNG.1/HPRG				X
FCS_RNG.1/DRNG				X
FCS_RNG.1/KSG				X
FCS_RNG.1/DRBG				X
FCS_COP.1/TDES				X
FCS_COP.1/TDSCL				X
FCS_COP.1/AES				X
FCS_COP.1/AESCL				X
FCS_COP.1/RSA-1				X
FCS_COP.1/RSA-2				X
FCS_COP.1/ECDSA-1				X
FCS_COP.1/ECDSA-2				X
FCS_COP.1/ECDH-1				X
FCS_COP.1/ECDH-2				X
FCS_COP.1/HCL				X
FCS_CKM.1/RSA-1				X
FCS_CKM.1/RSA-2				X
FCS_CKM.1/EC-1				X
FCS_CKM.1/EC-2				X
FCS_CKM.4/TDES				X
FCS_CKM.4/AES				X



TOE Summary Specification (ASE_TSS)

7.7 Security Requirements are internally Consistent

For this section the PP [1] section 6.3.4 can be applied completely.

In addition to the discussion in section 6.3 of PP [1] the security functional requirement FCS_COP.1 is introduced. The security functional requirements required to meet the security objectives O.Leak-Inherent, O.Phys-Probing, O.Malfunction, O.Phys-Manipulation and O.Leak-Forced also protect the cryptographic algorithms implemented according to the security functional requirement FCS_COP.1. Therefore, these security functional requirements support the secure implementation and operation of FCS_COP.1.

As disturbing, manipulating during or forcing the results of the test checking the security functions after TOE delivery, this security functional requirement FPT_TST.2 has to be protected. An attacker could aim to switch off or disturb certain sensors or filters and preserve the detection of his manipulation by blocking the correct operation of FPT_TST.2. The security functional requirements required to meet the security objectives O.Leak-Inherent, O.Phys-Probing, O.Malfunction, O.Phys-Manipulation and O.Leak-Forced also protect the security functional requirement FPT_TST.2. Therefore, the related security functional requirements support the secure implementation and operation of FPT_TST.2.

The requirement FPT_TST.2 allows testing of some security mechanisms by the Smartcard Embedded Software after delivery. In addition, the TOE provides an automated continuous user transparent testing of certain functions.

The implemented level concept represents the area based memory access protection enforced by the MPU. As an attacker could attempt to manipulate the privilege level definition as defined and present in the TOE, the functional requirement FDP_ACC.1 and the related other requirements have to be protected themselves. The security functional requirements required to meet the security objectives O.Leak-Inherent, O.Phys-Probing, O.Malfunction, O.Phys-Manipulation and O.Leak-Forced also protect the area based memory access control function implemented according to the security functional requirement described in the security functional requirement FDP_ACC.1 with reference to the Memory Access Control Policy and details given in FDP_ACF.1. Therefore, those security functional requirements support the secure implementation and operation of FDP_ACF.1 with its dependent security functional requirements.

Common Criteria EAL6 augmented / EAL6+





8 Literature and References

- [1] Security IC Platform Protection Profile with Augmentation Packages, Version 1.0, 13.01.2014, BSI-CC-PP-0084-2014
- [2] Common Criteria for Information Technology Security Evaluation Part 1: Introduction and General Model; Version 3.1 Revision 5 CCMB-2017-04-001, April 2017
- [3] Common Criteria for Information Technology Security Evaluation Part 2: Security Functional Requirements; Version 3.1 Revision 5 CCMB-2017-04-002, April 2017
- [4] Common Criteria for Information Technology Security Evaluation Part 3: Security Assurance Requirements; Version 3.1 Revision 5 CCMB-2017-04-003, April 2017
- [5] ARMv7-M Architecture Reference Manual, ARM DDI 0403D ID021310, 12. February 2010, ARM Limited
- [6] Functionality classes and evaluation methodology for physical random number generators AIS31, Version 3.0, 2013-05-15, Bundesamt für Sicherheit in der Informationstechnik and belonging "A proposal for: Functionality classes for random number generators", Version 2.0, 2011-09-18, Wolfgang Killmann, T-Systems GEI GmbH, Werner Schindler, Bundesamt für Sicherheit in der Informationstechnik
- [7] 32-bit Security Controller V20 Hardware Reference Manual, Infineon Technologies AG, Revision 4.0, 2021-06-29 and 32-bit Security Controller – V21 Hardware Reference Manual, Infineon Technologies AG, Revision 4.0, 2021-06-29
- [10] Joint Interpretation Library, Application of Attack Potential to Smartcard, mandatory technical document, Version 3.0, April 2019, https://www.sogis.eu
- [11] SLC37 (65 nm) Security Controllers Programmer's Reference Manual, Infineon Technologies AG,
 Revision 5.3, 2022-07-08
- [12] 32-bit Security Controller- V20 Errata Sheet, Infineon Technologies AG, Revision 4.1, 2021-30-03 and 32-bit Security Controller- V21 Errata Sheet, Infineon Technologies AG, Revision 4.1, 2021-03-03
- [14] Production and personalization 32-bit ARM-based security controller User's Manual, Infineon Technologies AG, Revision 3.5, 2021-12-17
- [23] 32-bit Security Controller V20 Security Guidelines, Version 1.00-2621, 2020-09-09, Infineon Technologies AG, and 32-bit Security Controller – V21 Security Guidelines, Version 1.00-2622, 2020-09-09, Infineon Technologies AG
- [60] SLxx7-C65 Hardware Support Library, Infineon Technologies AG, Revision 2.01.6198, 2019-07-05
- [89] ACL37-Crypto2304T-C65 Asymmetric Crypto Library for Crypto2304T RSA/ECC/Toolbox User interface manual, Infineon Technologies AG, Version 3.03.003, 2022-06-20 (ACL-1) and ACL37-Crypto2304T-C65 Asymmetric Crypto Library for Crypto2304T RSA/ECC/Toolbox User interface manual, Infineon Technologies AG, Version 3.04.001, 2022-06-20 (ACL-2)
- [104] 32-bit Security Controller Crypto@2304T V3 User Manual, Infineon Technologies AG, Revision 2.1, 2022-12-16
- [139] SCL37-SCP-v4-C65 Symmetric Crypto Library for SCP-v4 AES/DES/MAC User interface manual, Version v2.13.001, 2021-06-16
- [141] HCL37-CPU-C65 Hash Crypto Library for CPU SHA User interface manual, Infineon Technologies AG, 1.13.001, 2020-03-11

Security Target Lite

Common Criteria EAL6 augmented / EAL6+



Literature and References

- [142] RCL37-X-C65 Random Crypto Library for SCP-v4 & HRNG-v2 DRBG/HWRNG User interface manual, Infineon Technologies AG, Version 1.10.006, 2020-06-16
- [S1] Federal Information Processing Standards Publication, FIPS PUB 186-4: Digital Signature Standard (DSS), U.S. Department of Commerce, National Institute of Standards and Technology (NIST), 2013-07
- [S2] IETF: RFC 5639, Elliptic Curve Cryptography (ECC) Brainpool Standard Curves and Curve Generation, March 2010, http://www.ietf.org/rfc/rfc5639.txt
- [S3] American National Standard for Financial Services ANSI X9.63-2011, Public Key Cryptography for the Financial Services Industry: Key Agreement and Key Transport Using Elliptic Curve Cryptography, American National Standards Institute (NIST), December 21, 2011
- [S4] National Institute of Standards and Technology (NIST), Special Publication SP 800-67 Rev.2, Recommendation for the Triple Data Encryption Algorithm (TDEA) Block Cipher, November 2017, Technology Administration, U.S. Department of Commerce
- [S5] National Institute of Standards and Technology (NIST), Technology Administration, U.S. Department of Commerce, NIST Special Publication SP 800-38A, 2001-12
- [S6] ISO/IEC 10118-3: 2004, Information technology Security techniques Hashfunctions Part 3: Dedicated Hash functions, 2004
- [S7] National Institute of Standards and Technology (NIST) SP 800-38B, October 2016
- [S8] Federal Information Processing (FIPS) Standards Publication 197, ADVANCED ENCRYPTION STANDARD (AES), U.S. Department of Commerce / National Institute of Standards and Technologies, November 26, 2001
- [S9] Public-Key Cryptography Standards PKCS#1: RSA Cryptography Standard RSA Laboratories, Version v2.2, 2012-10-27
- [S10] IEEE 1363, IEEE Standard Specifications for Public Key Cryptography, IEEE Standards Board. The standard covers specification for public key cryptography including mathematical primitives for secret value deviation, public key encryption and digital signatures and cryptographic schemes based on those primitives, 2000-01-30 (approved)
- [S11] American National Standard for Financial Services ANSI X9.62-2005, Public Key Cryptography for the Financial Services Industry, The Elliptic Curve Digital Signature Algorithm (ECDSA), American National Standards Institute, 2005-11-16
- [S12] ISO/IEC 11770-3:2008, Technical Corrigendum 1, Information technology Security techniques Key management Part 3: Mechanisms using asymmetric techniques, 2008, published 2009-09-15
- [S13] ISO/IEC 14888-3:2006, Technical Corrigendum 2, Information technology Security techniques Digital signatures with appendix Part 3: Discrete logarithm based mechanisms, 2006 published 2009-02-15
- [S14] ISO/IEC 9797-1: 2011, Information technology Security techniques–Message Authentication Codes (MACs) Part 1 Mechanisms using a block cipher, 2011-03-01
- [S15] ISO/IEC 15946-1, Information technology Security techniques Cryptographic techniques based on elliptic curves Part 1: General
- [S16] FIPS PUB 140-2, Security Requirements for Cryptographic Modules, U.S. Department of Commerce, National Institute of Standards and Technology, 2002-03-12,

Security Target Lite

Common Criteria EAL6 augmented / EAL6+



Literature and References

- [S17] The test suite is available from the NIST RNG project website http://csrc.nist.gov/groups/ST/toolkit/rng/documentation_software.html statistical test suite 2010-08-11, sts.2.1.1.
- [S18] ISO/IEC 9798-2:2008 Information technologies Security techniques Entity authentication, Part 2: Mechnisms using symmetric encripherment algorithms, Third edition 2008-12-15
- [S19] NIST Special Publication SP 800-108, October 2009, Recommendation for Key Derivation Using Pseudorandom Functions (revised)
- [S23] Bruce SCHNEIER, Aplied Cryptography, Second Edition, John Wiley & Sons, 1996
- [S24] Nachweis der Einhaltung der Sicherheitsanforderungen für Chipkarten im Zulassungsverfahren der Deutschen Kreditwirtschaft (DK) (Germany only), Version 1.0, 2015-02-13
- [S25] FIPS PUP 180-4, Federal Information Processing Standards Publication Secure Hash Standard (SHS), Information Technology Laboratory, National Institute of Standards and Technology(NIST), August 2015
- [S26] NIST PUP 800-90A Revision 1, Recommendation for Random Number Generation Using Deterministic Random Bit Generators, Information Technology Laboratory, National Institute of Standards and Technology(NIST), June 2015
- [PP84] PP0084: Interpretations, Secretariat general de la defence et de la securite nationale, Reference: PP0084.02, 2016-04-16

Security Target Lite

Common Criteria EAL6 augmented / EAL6+





9 Hash Signatures of Libraries

Following listings document the hash signatures of the respective optional cryptographic library software version. For convenience purpose several hash algorithms were used.

9.1 ACL – RSA-1, EC, Toolbox Version 03.03.003

ACL37-Crypto2304T-C65-base.lib:

MD5= 0665df0c3f4687657fa0a24e5709eae5

SHA1= d3ccab68a7db2a8321b1e47a222d892c1a35a599

SHA256= c930817f8a661497d0698f37b50739723af7c7e2d55e6d0821e25ccc1fcf2496

ACL37-Crypto2304T-C65-ecc.lib:

MD5= 2a954becde58f3900045d50edc94fe50

SHA1= eede253bafd1208dd0b4e81b03cc1f1d393ddcc6

SHA256= 672a02e730e3a62c77248fffb37fc9ac45d4f68c5451b247bd66a7fdbb419b15

ACL37-Crypto2304T-C65-rsa2k.lib:

MD5= a161714a117be13f0696732c8800c41f

SHA1= 8f2f25b6330d8fdd03358b56ce5f795dcff497ee

SHA256= 3b4fbec76bcbd159a97d4c7a1cbfa3954a31982d7894cc5efcd117da4d6da438

ACL37-Crypto2304T-C65-rsa4k.lib:

MD5= eb66b8e11b2779b23fa3e54fe5b0a652

SHA1= c24cab6779de80ac27d5b2432ce0b9628c871744

SHA256= a6f8f8c32c5efb466e2007d77c3abda4ffb00ef6825b2240e1a7ee13bd82661c

ACL37-Crypto2304T-C65-toolbox.lib:

MD5= 7a14f46629815d5e6e851c4b483bc1e3

SHA1= 6f80d689a31cc89da8294b6c4e4ec2d34c81318c

SHA256= cc0f2f485a2c1b6fab210346d26992f3f9cfd93e0ae26675987c3a2ee0ab3625

9.2 ACL-2 - RSA, EC, Toolbox Version 03.04.001

ACL37-Crypto2304T-C65-base.lib:

MD5 = 8e2020adb3d6098598604338c37bfdf6

SHA1 = 0f15f8dd8a5b58842a8da70d02b8662ab3816b21

SHA256 = 8ae28d162b997f88d08f5f4b60ff0a9aeb28d2721b4cb36e400965ef76cb0fe8

ACL37-Crypto2304T-C65-ecc.lib:

MD5 = 6982f8b28620a20e19179932dc355806

CC Document 111 Revision 1.8

Security Target Lite

Common Criteria EAL6 augmented / EAL6+



Hash Signatures of Libraries

SHA1 = 71cbffd3d6e3a3e516f9ef501b95f4c3849370a2

SHA256 = e07eeab2e9d7e7c11388793aaca46cde5cdd8e543e5964aacc70b47507bcb18e

ACL37-Crypto2304T-C65-rsa2k.lib:

MD5 = 8a400756f58c1924fc719e3e27a76c25

SHA1 = dddae407aae111546f33276742fdcf57f14d6266

SHA256= 529ae9f0b13aa4bdc6c97508af3df1e19038efc69ad3b7281292d1ac98a3f8dc

ACL37-Crypto2304T-C65-rsa4k.lib:

MD5 = f7b3c5b1534ca3b0c23bcef0cfe90c9a

SHA1 = df496d679437f745a9c0d388daf27e9d7b7558b0

SHA256= 39d5a16682c7ba7edb49584c6e28e96f45aae227392b4ebdc05dc3e392518a70

ACL37-Crypto2304T-C65-toolbox.lib:

MD5 = 8f7b4c2d907b526ad673c118afa17348

SHA1 = cf03edcc4f84e25144b1e4dcb3d11b0d816bc467

SHA256= d5b28920c75e3dd11e39d6137f20f77dd0a1519b07683b3c13fadd8a5a955a6f

9.3 HSL – Hardware Support Library Version v2.01.6198

HSL.lib:

MD5 = becd1b4d8a058313dce703cdf0377882

SHA1 = 3f4f65be9cd98b095d1f8ebee86abc2ae92e14c6

SHA256 = 9a412a090177bb73fdb553c0b2c51f07b4359ee24c7e91edc0c34e7e96d00e6a

Security Target Lite

Common Criteria EAL6 augmented / EAL6+





9.4 SCL - Symmetric Cryptographic Library Version 02.13.001

SCL37-SCP-v4-C65-cipher.lib:

MD5= cb1edb2bc75b1021fc988e1e2d9981f7

SHA1= 459b660c478ed0339752c523e7b7d8fd2218e82f

SHA256= 6746114a36a7f32bc41fab3b98cd9ea789658ad03ddc9c54d0f68bc88db0f56e

SCL37-SCP-v4-C65-mac.lib:

MD5= b83d5721050ebb84ce594d69cad316ac

SHA1= 3e1764a7e3bdbaeece61d40f6d20d3c4cb85107f

SHA256= 54dd15d46184c75db11e462107129a840a854f309c7cbbc135206047d4b6ca66

SCL37-SCP-v4-C65-des.lib:

MD5= 8edb1dc6f621f1341e409e59a06d685b

SHA1= aa147b6c23c38c93c217ef778b088769f6894bc8

SHA256= 78b829bd75b9965e8b732a3b7c12fbd894fc30765e8f92e0be35023b43c32e3c

SCL37-SCP-v4-C65-aes.lib:

MD5= 69ae45d01ed9277366106f58dccaa222

SHA1= c77799b6f9aed49d58d4b44858461553ae009550

SHA256= eb718a7daf14d9f92df66d8d72bea5ff721f0fe62b33f384a7a9fb90b5cfcc54

9.5 HCL - Hash Cryptographic Library Version 1.13.001

HCL37-CPU-C65-hash.lib:

D5= 702034e2c62f43ed4e4a19017ca870a7

SHA1= b975ca33b12c3dd6890de3856de44fd728e72cd9

SHA256= e77b5307716c84319055ac8ff184d985b767f6e57bfaf94992e1fc06012c1c41

HCL37-CPU-C65-sha.lib:

MD5= 74345d724ba2e443bfa111af0370b525

SHA1= 5f304a558df5512597d0b5f9b7094b7f5da26b9c

SHA256= 83f287088f507ca15cae1628e351eeda4a0bb57745ee7610da6c7d94ddb73570

Security Target Lite

Common Criteria EAL6 augmented / EAL6+





9.6 RCL - Random Crypto Library Version 01.10.006

RCL37-X-C65-rng.lib:

MD5 = 80c4119fe3f0311cd8ce90cd2b9c4b72

SHA1 = edcba9b9c6a329eb16910ae79a7b01f5387d3574

SHA256 = 11911d4560ed0f4a0cfcf67010ee434f33fd4addb45e47137b9f09121e613b55

RCL37-X-C65-hwrng.lib:

MD = 18c49c8846f8a9884f7a1a042022d8d1

SHA1 = 6c6d88ab22a957ba75b83d10de5c7660e8d99590

SHA256 = ab1a25ccf53624156e4b44c48d193e7f27c0bac205a2ddd220db32d1b1a52f02

RCL37-X-C65-drbg.lib:

MD5 = fb018111eb045e6f3c63f3fa5214aece

SHA1 = 73df2a16a2ff04a9a456f1d7246f9e32d5ec1909

SHA256 = eb42fbfcc333f284414cc182d7bdf56c4196650292da34a6da3339186d1a7b57

Security Target Lite

Common Criteria EAL6 augmented / EAL6+

List of Abbreviations



10 List of Abbreviations

AES Advanced Encryption Standard

AIS31 "Anwendungshinweise und Interpretationen zu ITSEC und CC Funktionalitätsklassen und

Evaluationsmethodologie für physikalische Zufallszahlengeneratoren"

API Application Programming Interface

APDU Application Protocol Data Unit

BOS Boot Software

BSI German: Bundesamt für Sicherheit in der Informationstechnik

English: Federal Office for Information Security

CC Common Criteria

CI Chip Identification Mode (BOS-CI)

CIM Chip Identification Mode (BOS-CI), same as CI

CPU Central Processing Unit
CRC Cyclic Redundancy Check

Crypto2304T Asymmetric Cryptographic Coprocessor

CRT Chinese Reminder Theorem
DES Data Encryption Standard
DPA Differential Power Analysis
DFA Differential Failure Analysis

DRNG Deterministic Random Number Generator

EC Elliptic Curve Cryptography

ECC Error Correction Code and Elliptic Curve Cryptography depending on the context

EDC Error Detection Code

SOLID FLASH™ NVM Electrically Erasable and Programmable Read Only Memory

EMA Electromagnetic analysis

FL Flash Loader

Flash SOLID FLASH™ Memory

HRNG Hybrid Random Number Generator

HW Hardware

HSL Hardware Support Library
HSM Hardware Security Module

IC Integrated Circuit

ICO Internal Clock Oscillator

ID Identification

IMM Interface Management Module

I/O Input/Output

ITSEC Information Technology Security Evaluation Criteria

Security Target Lite

Common Criteria EAL6 augmented / EAL6+



List of Abbreviations

MED Memory Encryption and Decryption

MPU Memory Protection Unit NVM Non Volatile Memory

0 Object

OS Operating system

PFD Post Failure Detection Unit

PRNG Pseudo Random Number Generator PTRNG Physical True Random Number Generator

RAM Random Access Memory

RNG Random Number Generator

ROM Read Only Memory

RSA Rives-Shamir-Adleman Algorithm
SCP Symmetric Cryptographic Processor

SF Security Feature

SFR Special Function Register, as well as Security Functional Requirement

The specific meaning is given in the context

SPA Simple power analysis

SW Software

SO Security objective

T Threat

TM Test Mode (BOS)

TOE Target of Evaluation

TRNG True Random Number Generator
TSC TOE Security Functions Control

TSF TOE Security Functionality

UART Universal Asynchronous Receiver/Transmitter

UM User Mode (BOS)

UmSLC User mode Security Life Control

WDT Watch Dog Timer

XRAM eXtended Random Access Memory

TDES Triple DES Encryption Standard also known as TDES

Security Target Lite

Common Criteria EAL6 augmented / EAL6+





11 Glossary

Application Program/Data Software which implements the actual TOE functionality provided for

the user or the data required for that purpose

Bill-Per-Use Bill-Per-Use concept allowing the user to configure the chips

Central Processing Unit Logic circuitry for digital information processing

Chip Integrated Circuit

Chip Identification Data

Data stored in the SOLID FLASH™ NVM containing the chip type, lot number

(including the production site), die position on wafer and production week

and data stored in the ROM containing the STS version number

Chip Identification Mode Operational status phase of the TOE, in which actions for identifying the

individual chip by transmitting the Chip Identification Data take place

Controller IC with integrated memory, CPU and peripheral devices

Crypto2304T Cryptographic coprocessor for asymmetric cryptographic operations

(RSA, Elliptic Curves)

Cyclic Redundancy Check Process for calculating checksums for error detection

Electrically Erasable and Programmable Read Only Memory (SOLID FLASH™ NVM)

Non-volatile memory permitting electrical read and write operations

End User Person in contact with a TOE who makes use of its operational capability

Firmware Is software essential to put the chip into operation. The firmware is located

in the ROM and parts of it in the SOLID FLASH™ NVM

Flash Loader Software enabling to download software after delivery

Hardware Physically present part of a functional system (item)

Integrated Circuit Component comprising several electronic circuits implemented in a highly

miniaturized device using semiconductor technology

Internal Random Access Memory RAM integrated in the CPU

Mechanism Logic or algorithm which implements a specific security function in hardware

or software

Memory Encryption and Decryption Method of encoding/decoding data transfer between CPU and memory

Memory Hardware part containing digital information (binary data)

Microprocessor CPU with peripherals

Object Physical or non-physical part of a system which contains information and is

acted upon by subjects

Operating System Software which implements the basic TOE actions necessary to run the user

application

Programmable Read Only Memory Non-volatile memory which can be written once and then only

permits read operations

Random Access Memory Volatile memory which permits write and read operations

Random Number Generator Hardware part for generating random numbers

Read Only Memory Non-volatile memory which permits read operations only

Security Target Lite

Common Criteria EAL6 augmented / EAL6+



Glossary

SCP Symmetric Cryptographic CoProcessor for symmetric cryptographic

operations (TDES, AES).

Self-Test Software Part of the firmware with routines for controlling the operating state

and testing the TOE hardware

Security Function Part(s) of the TOE used to implement part(s) of the security objectives

Security Target Description of the intended state for countering threats

Smart Card Plastic card in credit card format with built-in chip. Other form factors

are also possible, i.e. if integrated into mobile devices

Software Information (non-physical part) which is required to implement

functionality in conjunction with the hardware (program code)

Subject Entity, generally in the form of a person, who performs actions

Target of Evaluation Product or system which is being subjected to an evaluation

Test Mode Operational status phase of the TOE in which actions to test the

TOE hardware take place

Threat Action or event that might prejudice security

User Mode Operational status phase of the TOE in which actions intended for the

user takes place



Glossary

Revision History

Figure 2 Major changes since the last revision

Version	Description of change
0.1	Initial version
1.8	Final version

Trademarks of Infineon Technologies AG

AURIX™, C166™, CanPAK™, CIPOS™, CoolGaN™, CoolMOS™, CoolSET™, CoolSiC™, CORECONTROL™, CROSSAVE™, DAVE™, DI-POL™, DrBlade™, EasyPIM™, EconoBRIDGE™, EconoDUAL™, EconoPIM™, EiceDRIVER™, eupec™, FCOS™, HITFET™, HybridPACK™, Infineon™, ISOFACE™, IsoPACK™, i-Wafer™, MIPAQ™, ModSTACK™, my-d™, NovalithIC™, OmniTune™, OPTIGA™, OptiMOS™, ORIGA™, POWERCODE™, PRIMARION™, PrimePACK™, PrimeSTACK™, PROFET™, PRO-SIL™, RASIC™, REAL3™, ReverSave™, SatRIC™, SIEGET™, SIPMOS™, SmartLEWIS™, SOLID FLASH™, SPOC™, TEMPFET™, thinQ!™, TRENCHSTOP™, TriCore™.

Trademarks updated August 2015

Other Trademarks

All referenced product or service names and trademarks are the property of their respective owners.

Published by Infineon Technologies AG 81726 Munich, Germany

© 2023 Infineon Technologies AG. All Rights Reserved.

Do you have a question about this document?

Email: erratum@infineon.com

Document reference

IMPORTANT NOTICE

The information contained in this Security Target is given as a hint for the implementation of the product only and shall in no event be regarded as a description or warranty of a certain functionality, condition or quality of the product. Before implementation of the product, the recipient of this application note must verify any function and other technical information given herein in the real application. Infineon Technologies hereby disclaims any and all warranties and liabilities of any kind (including without limitation warranties of non-infringement of intellectual property rights of any third party) with respect to any and all information given in this Security Target.

The data contained in this document is exclusively intended for technically trained staff. It is the responsibility of customer's technical departments to evaluate the suitability of the product for the intended application and the completeness of the product information given in this document with respect to such application.

For further information on the product, technology, delivery terms and conditions and prices please contact your nearest Infineon Technologies office (www.infineon.com).

WARNINGS

Due to technical requirements products may contain dangerous substances. For information on the types in question please contact your nearest Infineon Technologies office.

Except as otherwise explicitly approved by Infineon Technologies in a written document signed by authorized representatives of Infineon Technologies, Infineon Technologies' products may not be used in any applications where a failure of the product or any consequences of the use thereof can reasonably be expected to result in personal injury.